

# HISTORIC DISTRICT COMMISSION APPLICATION FOR WORK APPROVAL

City of Detroit - Planning & Development Department 2 Woodward Avenue, Suite 808 Detroit, Michigan 48226

APPLICATION ID	
HDC2024-00348	

PROPERTY INFORMATION								
ADD	PRESS(ES): 15150	Warwick St						
HIST	TORIC DISTRICT:	Rosedale Park						
SCOPE OF WORK: (Check ALL that apply)								
	Windows/ Doors	Walls/ Siding	Painting	Roof/Gutters/ Chimney	Po	orch/Deck/Balcony	Other	
	Demolition	Signage	New Building	Addition	∡ (la	ite Improvements andscape, trees, fence atios, etc.)	es,	
	EF PROJECT DES nove and replace exis		ence with a 6-8 fi	wood fence.				
AP	PLICANT IDEI	NTIFICATION						
TYP	E OF APPLICANT	: Property Owner/I	Homeowner					
NAME: ERIC DANIEL			COMPANY NAME: NA					
ADDRESS: 15150 Warwick st.			CITY: Detroit		STATE: MI	<b>ZIP:</b> 48223		
PHONE: +1 (313) 942-9743			EMAIL: edaniel27@aol.com					
IAC	GREE TO AND	O AFFIRM TH	E FOLLOW	ING:				
x	Lunderstand that the failure to unload all required documentation may result in extended review times for my							
x	I understand that the review of this application by the Historic District Commission does not waive my responsibility to comply with any other applicable ordinances including obtaining appropriate permits (building, sign, etc.) or other department approvals prior to beginning the work.							
I hereby certify that I am the legal owner and occupant of the subject property and that the information on this application is true and correct.								
	DocuSigned by:							

NOTE: Based on the scope of work, additional documentation may be required. See <a href="www/detroitmi.gov/hdc">www/detroitmi.gov/hdc</a>

for scope-specific requirements.

#### PROJECT DETAILS - TELL US ABOUT YOUR PROJECT

Instructions: Add project details using the text box in each section. If your details exceed the space provided, attach the details via the attachment icon for that section.

ePLANS PERMIT NUMBER:	NA	
(only applicable if you've already applied for permits through ePLANS)	INA	

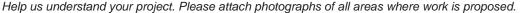
#### **GENERAL**

#### 1. DESCRIPTION OF EXISTING CONDITION

Please tell us about the current appearance and conditions of the areas you want to change. You may use a few sentences or attach a separate prepared document on the right. (For example, "existing roof on my garage is covered in gray asphalt shingles in poor condition.")

Existing fence is old/worn out, poor condition.

#### 2. PHOTOGRAPHS





#### 3. DESCRIPTION OF PROJECT

In this box, tell us about what you want to do at the areas described above in box #1. (For example, Install new asphalt shingle roofing at garage.)

Install new wood fence around entire yard. Fence height will be between 6-8 ft

#### 4. DETAILED SCOPE OF WORK

In this box, please describe all steps necessary to complete the work described in box #3. (For example, "remove existing shingles, replace wood deck as necessary, replace wood eaves, install roof vents, replace rotted fascia boards, paint, clean worksite.")

#### 5. BROCHURES/CUT SHEETS

Please provide information on the products or materials you are proposing to install. For example, a brochure on the brand and color of the shingles proposed.



ADDITIONAL DETAILS	
8. SITE IMPROVEMENTS If site improvements are proposed, please provide any relevant site improvement plans pertaining to your projection.	ect.





"SINCE 1937"
GREAT LAKES FENCE COMPANY, INC.
16540 Greenfield
Detroit MI 48235-3898
313-273-2900 \* Fax 313-273-6590

### Stockade

Privacy and security. Pencil point top stockade is available in three wood types: SPF (Spruce, Pine, and Fur), All White Cedar Milled, and Peeled Rustic White Cedar & can be used to create open or privacy styles. 8' sections are available in 4' to 8' heights & round cedar posts are available in 7' to 11' lengths.



Open Picket



Rustic Stockade



Milled Stockade

## Enhance Your Property and Landscape with Western Red Cedar

Natural beauty from the Pacific Northwest.


Decorative styles have long lasting, maintenance free qualities.



Flat Top

### Plain to Fancy

Western red cedar board fencing is comparable to redwood in quality, appearance, and longevity; yet is more economical. Paint, stain, or let it weather naturally to a silver-grey color. Customize tops for a decorative look. Available in 6' high x 8' long panels; 4x4 posts in 6' to 10' lengths; 6x6 post in 8' to 12' lengths.



French Gothic




"SINCE 1937"
GREAT LAKES FENCE COMPANY, INC., 16540 Greenfield
Detroit MI 48235-3898
313-273-2900 \* Fax 313-273-6590

# Natural Styles & Distinctive Statements!

Western red cedar rough sawn cedar boards and posts can be custom-styled for a truly distinctive appearance, such as the gentle slopes of convex and concave styles. 1x4 and 1x6 boards, 2x4 rails, 4x4 and 6x6 posts are available in standard sizes.




Concave Design



Western red cedar boards have flat tops with notched sides. Design your own landscape look from solid panels to spaced boards. Available in 1x4x4 to 1x6x8 boards; 2x4 rails in 8' and 10' lengths; 4x4 posts in 7' to 10' lengths.



Dog Ear



Convex Design

### Shadow Box

Privacy with style. Natural sawn cedar boards create decorative shadow box panels for long, maintenance free life and beauty. Available in 6'x8' panels; 4x4 posts in 7' to 10' lengths, 6x6 in 8' and 9' lengths.



Shadow Box



Split Rail

## Split Rail

Western red cedar hand split fencing is available in 2 or 3 rail, 10' sections.

