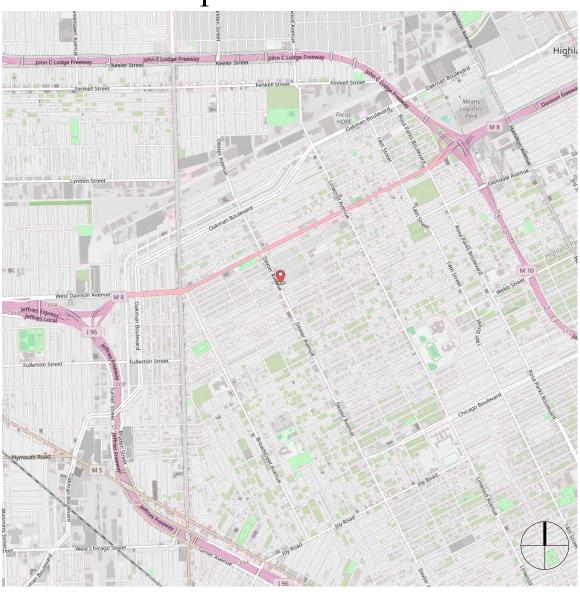
Building Description:

THE BUILDING IS AND EXISTING CMU STORY BUILDING WITH A WOOD PITCHED ROOF. CLADDING MATERIAL IS A COMBINATION OF CMU BLOCK AND STONE WITH ASPHALT SHINGLE ROOF.

Project Description:

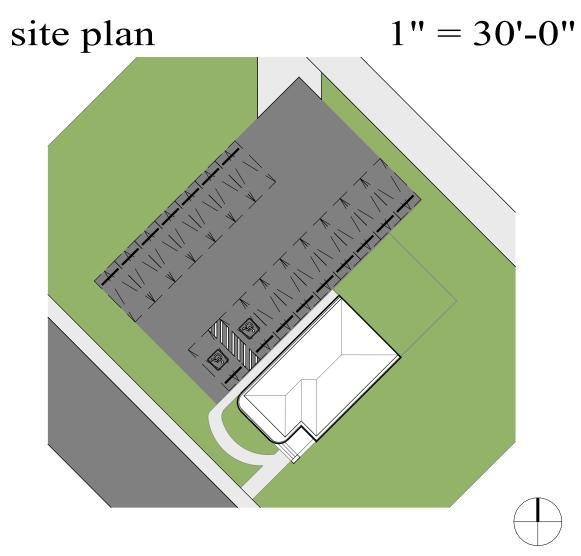
THE PROJECT IS AN EXTERIOR RENOVATION OF THE EXISTING BUILDING TO BE USED AS A PEDIATRICS.

location map



Sheet				
Number	Sheet Name			
A101	FIRST FLOOR PLAN			
B101	DEMO FIRST FLOOR PLAN			
A201	EXTERIOR ELEVATIONS			
B201	DEMO EXTERIOR ELEVATIONS			

CODE SUMMARY
APPLICABLE BUILDING CODES: THE CODE ANALYSIS IS BASED ON THE 2015 MICHIGAN REHABILITATION BUILDING CODE ALTERATION LEVEL 3
CODE LIST IS NOT NECESSARILY EXHAUSTIVE OF ALL CODES HAVING JURISDICTION
EXISTIG BUILDING INFORMATION ZONING: B4 TYPE OF CONSTRUCTION: IIIB ALLOWABLE AREA: 19,000 SF ACTUAL AREA: 1,540 SF ALLOWABLE HEIGHT: 3 STORIES OR 55'-0" ACTUAL HEIGHT: 2 STORY / 23'-0"
FIRST FLOOR - TENANT SPACE INFORMATION USE GROUP: B BUILDING ALLOWABLE AREA: PER MBC TABLE 506.2 ALLOWABLE AREA: 19,000 SF ACTUAL AREA: TOTAL: ± 1050 GSF

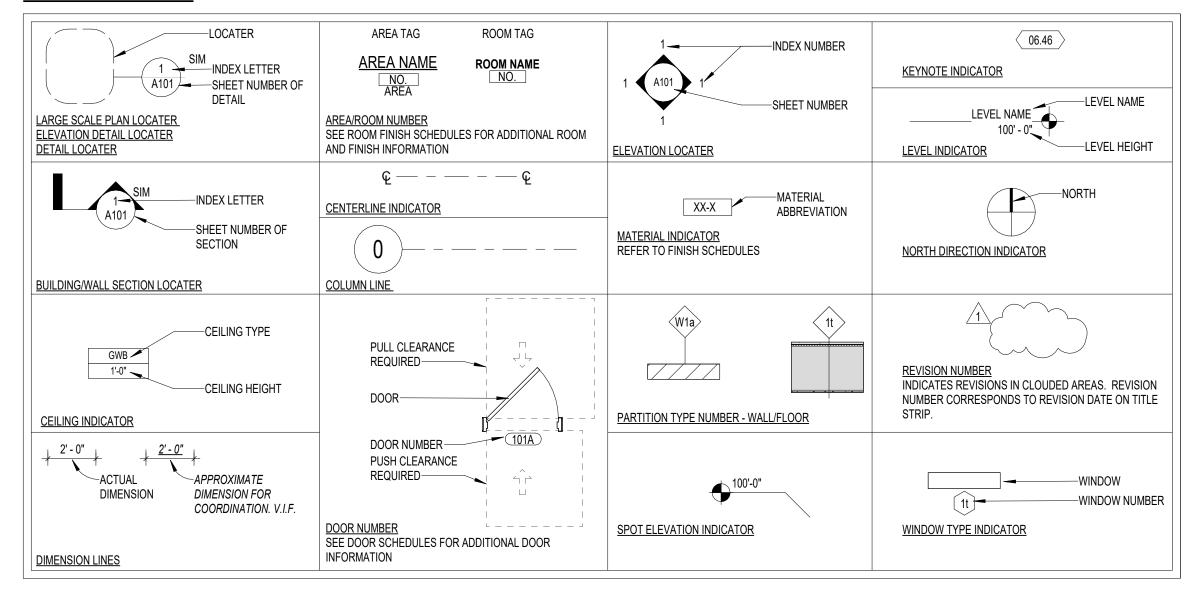


Dr. Yoo's Pediatrics

12638 DEXTER AVE, DETROIT, MI, 48238

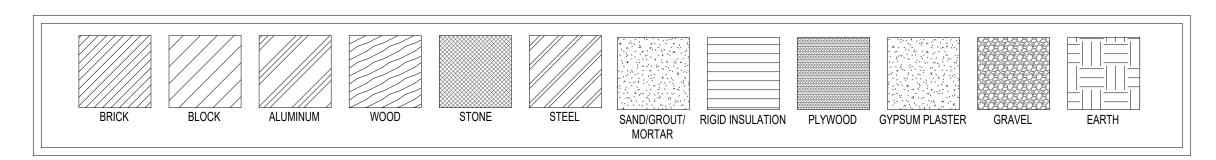
Design Development

SYMBOLS



ALL BIDDERS SHALL VISIT THE SITE AND BECOME FAMILIAR WITH THE EXISTING CONDITIONS AND PROJECT REQUIREMENTS AND SHALL NOTIFY THE ARCHITECT OF ANY ERRORS OR OMISSIONS THUS RECOGNIZED. THE CONTRACT DOCUMENTS ARE COMPRISED OF THE DRAWINGS AND PROJECT MANUAL IN THEIR ENTIRETY AND THE INFORMATION IN THESE DOCUMENTS IS DEPENDENT UPON AND COMPLIMENTARY OF EACH OTHER SEPARATION OF THE CONTRACT DOCUMENTS SHALL NOT BE PERMITTED. IF THE CONTRACTOR CHOOSES TO SEPARATE THE DOCUMENTS THEY DO SO AT THEIR OWN RISK AND EXPENSE

HATCH LEGEND



ABBREVIATIONS

Ø A.F.F. ACOUS ADJ. AHU. ALT. ALUM. A.B. BRG. BDRM.	S.	DIAMETER ABOVE FINISHED FLOOR ACOUSTICAL CEILING TILE ADJUSTABLE AIR HANDLING UNIT ALTERNATE ALUMINUM ANCHOR BOLT BEARING BEDROOM	HORIZ. INSUL. INT. INV. JT. LAM. LVL LT. L.F.	HORIZONTAL INSULATION INTERIOR INVERT JOINT LAMINATE LAMINATED VENEER LUMBER LIGHT LINEAL FEET LONG LEG VERTICAL
BLK.		BLOCK	L.L.H.	LONG LEG HORIZONTAL
BLKG.		BLOCKING BACK OF CURB	M.H. MFR.	MANHOLE MANUFACTURER
BD.		BOARD	M.O.	MASONRY OPENING
BOT.		BOTTOM	MAX.	MAXIMUM
B.O.		BOTTOM OF	MECH.	MECHANICAL
BLDG.		BUILDING	MTL.	METAL
C.B.		CATCH BASIN CEILING	MIN. MTD.	MINIMUM MOUNTED
CL OR		CENTER LINE	N.S.F.	NET SQUARE FEET
C.O.	ፍ	CLEAN OUT	N.I.C.	NOT IN CONTRACT
C.W.		COLD WATER	N.T.S.	NOT TO SCALE
COL.		COLUMN	NO.	NUMBER
CONC.		CONCRETE	O.C.	ON CENTER
C.M.U.		CONCRETE MASONRY UNIT CONTINUOUS	OPNG OPP.	OPENING OPPOSITE
C.J.		CONTROL JOINT	0.S.B.	ORIENTED STRAND BOARD
COORI	D.	COORDINATE	PR.	PAIR
C.M.P.		CORRUGATED METAL PIPE	P.S.F.	PER SQUARE FOOT
C.F.M.		CUBIC FEET PER MINUTE	P.S.I.	PER SQUARE INCH
DET.		DETAIL DIAMETER	PL. P. LAM.	PLATE OR PROPERTY LINE PLASTIC LAMINATE
DIV.			PLYWD.	PLYWOOD
DR.		DIVISION DOOR DOUBLE DOWN DOWNSPOUT DRAWING EACH WAY ELECTRIC WATER COOLER ELEVATION	P.T.	PRESERVATIVE TREATED
DBL.		DOUBLE	RAD.	RADIUS
DN.		DOWN	REQ'D.	REQUIRED
D.S.		DRAWING	REINF. R&S	REINFORCING ROD AND SHELF
E.W.		FACH WAY	R.D.	ROOF DRAIN
E.W.C		ELECTRIC WATER COOLER	SCHED.	SCHEDULE
ELEV.		ELEVATION	SHT.	SHEET
EQUIP.		EQUIPMENT	SIM.	SIMILAR
EXIST.		EXISTING	SPECS.	SPECIFICATIONS
F.E.C.		FIRE EXTINGUISHER FIRE EXTINGUISHER CABINET	SQ. S.F.	SQUARE SQUARE FEET
FLUOR	.	FLUORESCENT	S.S.	STAINLESS STEEL
FL.		FLOOR	STD.	STANDARD
F.D.		FLOOR DRAIN	STL.	STEEL
FT.		FOOTING	THK.	THICK
FTG. GA.		FOOTING GAUGE	T&G T.O .	TONGUE & GROOVE TOP OF
G.F.I.		GROUND FAULT INTERRUPTER	TYP.	TYPICAL
G.S.F.		GROSS SQUARE FEET	U.N.O.	UNLESS NOTED OTHERWISE
G.B.		GYPSUM BOARD	V.B.	VAPOR BARRIER
H.C.		HANDICAP	VERT.	VERTICAL
HT.		HEIGHT HIGH PRESSURE SODIUM	V.T. W/	VINYL TILE WITH
Н.М.		HOLLOW METAL	W/O	WITHOUT
		- -		

Dr. Yoo's Pediatrics

12638 DEXTER AVE, DETROIT, MI, 48238 developARCHITECTURE ALL RIGHTS RESERVED

THE ARRANGEMENTS DEPICTED HEREIN ARE THE SOLE PROPERTY OF developARCHITECTURE, ARCHITECTS, AND MAY NOT BE REPRODUCED WITHOUT ITS WRITTEN

NOTE: 1. ALL BIDDERS SHALL VISIT THE SITE AND BECOME FAMILIAR W/ THE EXISTING CONDITIONS AND REQUIREMENTS OF THE PROJECT AND SHALL NOTIFY THE ARCHITECT OF ANY ERRORS AND OMISSIONS SUBSEQUENTLY DISCOVERED IN THE CONTRACT 2. THE CONTRACT DOCUMENTS ARE COMPRISED OF THE DRAWINGS AND THE PROJECT MANUAL IN THEIR ENTIRETY. THE INFORMATION IN THESE DOCUMENTS IS DEPENDENT UPON AND COMPLEMENTARY OF EACH OTHER. SEPARATION OF THE CONTRACT DOCUMENTS SHALL NOT BE PERMITTED. IF THE CONTRACTOR CHOOSES TO SEPARATE THE DOCUMENTS, THEY DO SO AT THEIR OWN RISK AND EXPENSE. 3. ADDITIONALLY, SEE GENERAL INFORMATION ON "A0 THE CLIENT ACKNOWLEDGES THE CONSULTANTS
 (ARCHITECT) DRAWINGS AND SPECIFICATION, INCLUDING ALL DOCUMENTS ON ELECTRONIC MEDIA AS INSTRUMENTS OF THE CONSULTANTS (ARCHITECT PROFESSIONAL SERVICE. THE CLIENT SHALL NOT REUS OR MAKE OR PERMIT TO BE MADE ANY MODIFICATION TO THE DRAWINGS AND SPECIFICATIONS WITHOUT THE PRIOR WRITTEN AUTHORIZATION OF THE CONSULTAN

(ARCHITECT). THE CLIENT AGREES TO WAIVE ANY CLAIM AGAINST THE CONSULTANT (ARCHITECT) ARISING FROM ANY UNAUTHORIZED TRANSFER, REUSE OR MODIFICATION OF THE DRAWINGS AND SPECIFICATIONS 5. ARCHITECT CANNOT WARRANT THE ACCURACY OF DATA CONTAINED HEREIN. ANY USE OR REUSE OF ORIGINAL
OR ALTERED CADD DESIGN MATERIALS BY THE USER OR
OTHER PARITES WITHOUT THE REVIEW AND WRITTEN
APPROVAL OF THE ARCHITECT SHALL BE AT THE SOLE RISK OF THE USER. FURTHERMORE, USER AGREES TO DEFEND, INDEMNIFY, AND HOLD ARCHITECT HARMLES FROM ALL CLAIMS, INJURIES, DAMAGES, LOSSES, EXPENSES, AND ATTORNEY'S FEES ARISING OUT OF THE MODIFICATION OR REUSE OF THESE MATERIALS 6. THESE DRAWINGS AS PART OF THE CONTRACT DOCUMENTS ARE DIAGRAMMATIC AND ARE NOT INTENDED TO DEFINE EXACT QUANTITIES, LOCATIONS OF CODIFIED REQUIREMENTS. THE DRAWINGS SHALL NOT BE SCALED. EXACT STATE AND LOCAL CODE REQUIREMENTS AND OTHER APPLICABLE CODE REQUIRMENTS SHALL BE VERIFIED BY AND ARE THE SOLE RESPONSIBILITY OF THIS CONTRACTOR. ANY INFORMATION WHICH DIRECTLY CONFLICTS WITH ANY OF THESE CODES OR ANY DISCREPANCIES FOUND IN THE CONTRACT DOCUMENTS SHALL BE BROUGHT TO THE ATTENTION OF THE PROJECT ARCHITECT.

Design Development

DATE: PROJECT #: 23025

COVER SHEET

G001


develop ARCHITECTURE

25500 Larkins Southfield, MI 48034 P: 248-514-0253

owner: Satish Mehta Detroit, MI architect: developARCHITECTURE Detroit, Michigan

contractor: Mona Lisa Living Detroit, MI

Existing Photos




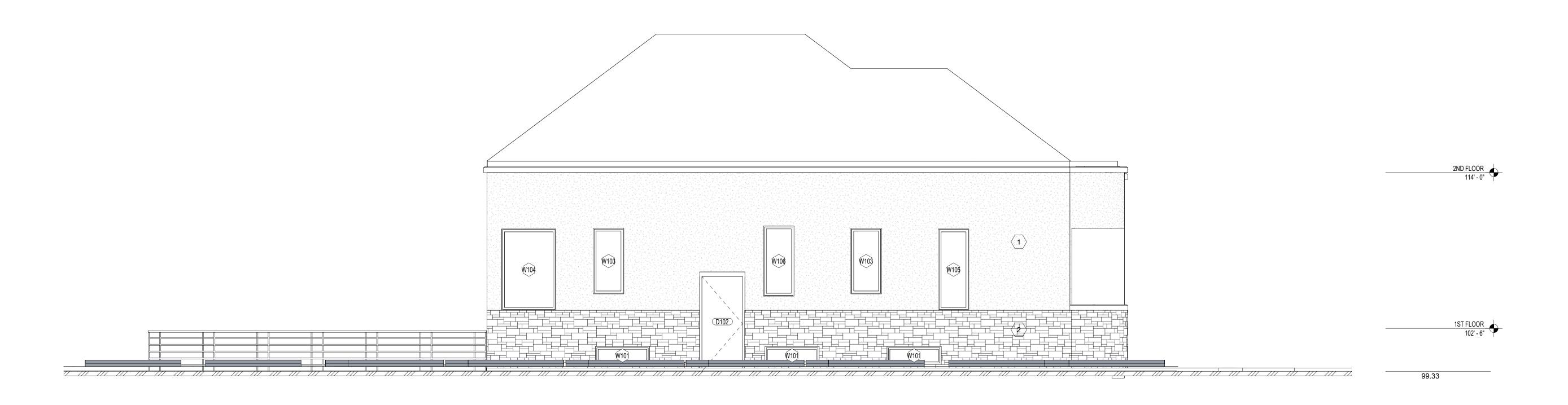






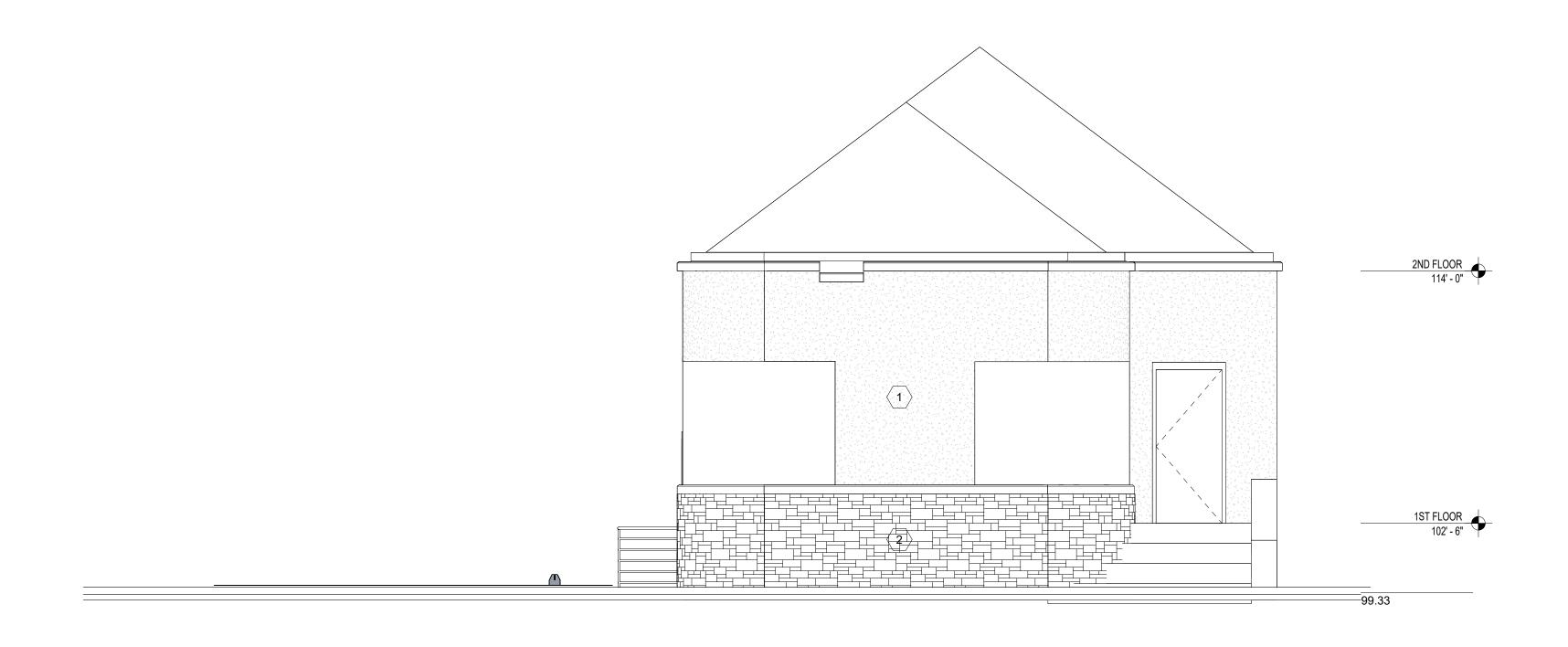
Rendering





NORTH ELEVATION

1/4" = 1'-0"



1/4" = 1'-0"

Dr. Yoo's Pediatrics

12638 DEXTER AVE, DETROIT, MI, 48238

© 2022 BY: developARCHITECTURE. ARCHITECTS ALL RIGHTS RESERVED

THE ARRANGEMENTS DEPICTED HEREIN ARE THE SOLE PROPERTY OF developARCHITECTURE, ARCHITECTS, AND MAY NOT BE REPRODUCED WITHOUT ITS WRITTEN PERMISSION

NOTE:

1. ALL BIDDERS SHALL VISIT THE SITE AND BECOME FAMILIAR W/ THE EXISTING CONDITIONS AND REQUIREMENTS OF THE PROJECT AND SHALL NOTIFY THE ARCHITECT OF ANY ERRORS AND OMISSIONS SUBSPONDED IN THE CONTRACT. SUBSEQUENTLY DISCOVERED IN THE CONTRACT 2. THE CONTRACT DOCUMENTS ARE COMPRISED OF THE DRAWINGS AND THE PROJECT MANUAL IN THEIR ENTIRETY. THE INFORMATION IN THESE DOCUMENTS IS DEPENDENT UPON AND COMPLEMENTARY OF EACH OTHER. SEPARATION OF THE CONTRACT DOCUMENTS SHALL NOT BE PERMITTED. IF THE CONTRACTOR CHOOSES TO SEPARATE THE DOCUMENTS, THEY DO SO AT THEIR OWN RISK AND EXPENSE.

3. ADDITIONALLY, SEE GENERAL INFORMATION ON "A0" SHEETS.

4. THE CLIENT ACKNOWLEDGES THE CONSULTANTS
(ARCHITECT) DRAWINGS AND SPECIFICATION, INCLUDING
ALL DOCUMENTS ON ELECTRONIC MEDIA AS
INSTRUMENTS OF THE CONSULTANTS (ARCHITECT)

PROFESSIONAL SERVICE. THE CLIENT SHALL NOT REUSE OR MAKE OR PERMIT TO BE MADE ANY MODIFICATION TO THE DRAWINGS AND SPECIFICATIONS WITHOUT THE PRIOR WRITTEN AUTHORIZATION OF THE CONSULTANT (ARCHITECT). THE CLIENT AGREES TO WAIVE ANY CLAIM AGAINST THE CONSULTANT (ARCHITECT) ARISING FROM ANY UNAUTHORIZED TRANSFER, REUSE OR MODIFICATION OF THE DRAWINGS AND SPECIFICATIONS.

5. ARCHITECT CANNOT WARRANT THE ACCURACY OF DATA CONTAINED HEREIN. ANY USE OR REUSE OF ORIGINAL
OR ALTERED CADD DESIGN MATERIALS BY THE USER OR
OTHER PARITES WITHOUT THE REVIEW AND WRITTEN
APPROVAL OF THE ARCHITECT SHALL BE AT THE SOLE
RISK OF THE USER, FURTHERMORE, USER AGREES TO DEFEND, INDEMNIFY, AND HOLD ARCHITECT HARMLESS FROM ALL CLAIMS, INJURIES, DAMAGES, LOSSES, EXPENSES, AND ATTORNEY'S FEES ARISING OUT OF THE MODIFICATION OR REUSE OF THESE MATERIALS. 6. THESE DRAWINGS AS PART OF THE CONTRACT DOCUMENTS ARE DIAGRAMMATIC AND ARE NOT INTENDED TO DEFINE EXACT QUANTITIES, LOCATIONS OR CODIFIED REQUIREMENTS. THE DRAWINGS SHALL NOT BE SCALED. EXACT STATE AND LOCAL CODE REQUIREMENTS AND OTHER APPLICABLE CODE REQUIREMENTS AND OTHER APPLICABLE CODE REQUIRMENTS SHALL BE VERIFIED BY AND ARE THE SOLE RESPONSIBILITY OF THIS CONTRACTOR. ANY INFORMATION WHICH DIRECTLY CONFLICTS WITH ANY OF THESE CODES OR ANY DISCREPANCIES FOUND IN THE CONTRACT DOCUMENTS SHALL BE BROUGHT TO THE ATTENTION OF THE PROJECT ARCHITECT.

Design Development

DATE: PROJECT #:

23025

EXTERIOR ELEVATIONS

CODED NOTES - EXTERIOR...

INSTALL PLASTER (FINAL SELECTION BY OWNER)

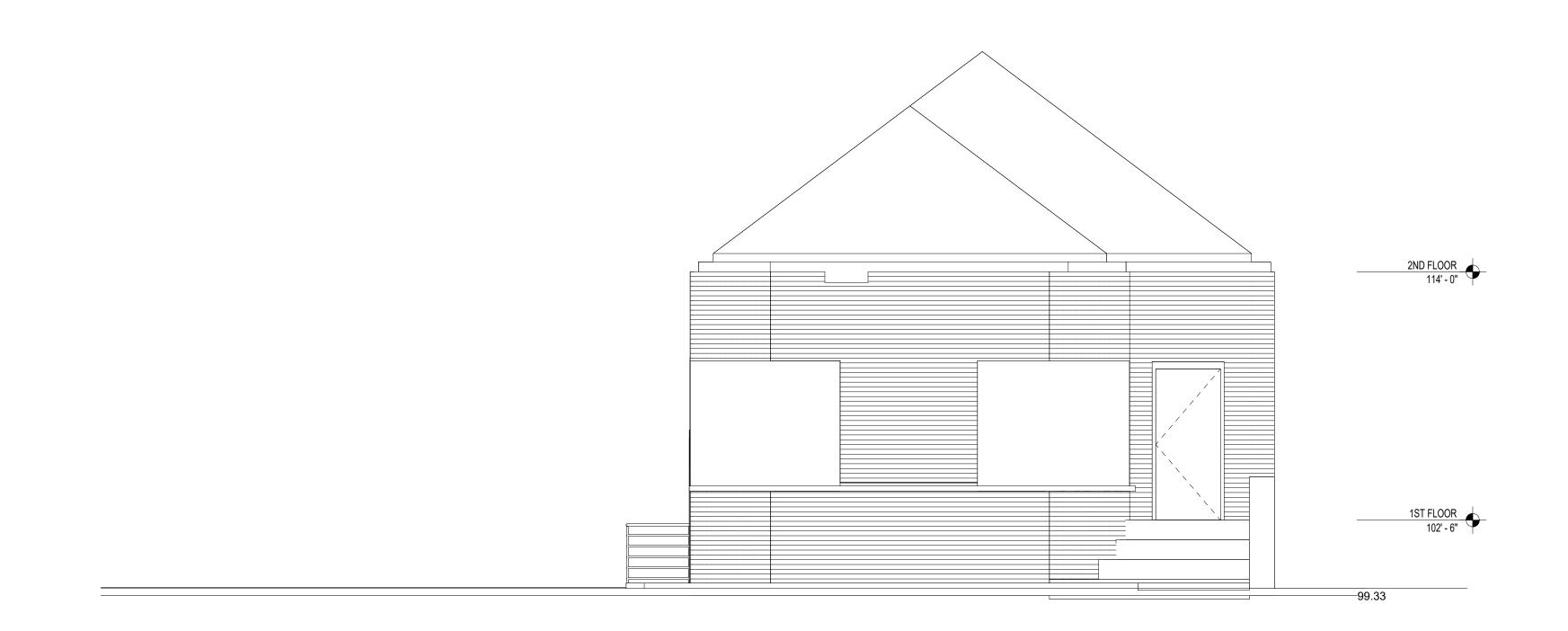
INSTALL STONE VENEER SIDING (FINAL SELECTION BY OWNER)

develop ARCHITECTURE 607 SHELBY SUITE 723 DETROIT, MI 48226 P: 313-600-4124



DEMO NORTH ELEVATION

1/4" = 1'-0"



DEMO WEST ELEVATION

1/4" = 1'-0"

Dr. Yoo's Pediatrics

12638 DEXTER AVE, DETROIT, MI, 48238

© 2022 BY: developARCHITECTURE. ARCHITECTS ALL RIGHTS RESERVED

THE ARRANGEMENTS DEPICTED HEREIN ARE THE SOLE PROPERTY OF developARCHITECTURE, ARCHITECTS, AND MAY NOT BE REPRODUCED WITHOUT ITS WRITTEN PERMISSION

NOTE:

1. ALL BIDDERS SHALL VISIT THE SITE AND BECOME FAMILIAR W/ THE EXISTING CONDITIONS AND REQUIREMENTS OF THE PROJECT AND SHALL NOTIFY THE ARCHITECT OF ANY ERRORS AND OMISSIONS SUBSPONDED IN THE CONTRACT. SUBSEQUENTLY DISCOVERED IN THE CONTRACT 2. THE CONTRACT DOCUMENTS ARE COMPRISED OF THE DRAWINGS AND THE PROJECT MANUAL IN THEIR ENTIRETY. THE INFORMATION IN THESE DOCUMENTS IS DEPENDENT UPON AND COMPLEMENTARY OF EACH OTHER. SEPARATION OF THE CONTRACT DOCUMENTS SHALL NOT BE PERMITTED. IF THE CONTRACTOR CHOOSES TO SEPARATE THE DOCUMENTS, THEY DO SO AT THEIR OWN RISK AND EXPENSE. 3. ADDITIONALLY, SEE GENERAL INFORMATION ON "A0"

SHEETS.

4. THE CLIENT ACKNOWLEDGES THE CONSULTANTS
(ARCHITECT) DRAWINGS AND SPECIFICATION, INCLUDING
ALL DOCUMENTS ON ELECTRONIC MEDIA AS
INSTRUMENTS OF THE CONSULTANTS (ARCHITECT) PROFESSIONAL SERVICE. THE CLIENT SHALL NOT REUSE OR MAKE OR PERMIT TO BE MADE ANY MODIFICATION TO THE DRAWINGS AND SPECIFICATIONS WITHOUT THE PRIOR WRITTEN AUTHORIZATION OF THE CONSULTANT (ARCHITECT). THE CLIENT AGREES TO WAIVE ANY CLAIM AGAINST THE CONSULTANT (ARCHITECT) ARISING FROM ANY UNAUTHORIZED TRANSFER, REUSE OR MODIFICATION OF THE DRAWINGS AND SPECIFICATIONS.

5. ARCHITECT CANNOT WARRANT THE ACCURACY OF DATA CONTAINED HEREIN. ANY USE OR REUSE OF ORIGINAL
OR ALTERED CADD DESIGN MATERIALS BY THE USER OR
OTHER PARITES WITHOUT THE REVIEW AND WRITTEN
APPROVAL OF THE ARCHITECT SHALL BE AT THE SOLE
RISK OF THE USER, FURTHERMORE, USER AGREES TO DEFEND, INDEMNIFY, AND HOLD ARCHITECT HARMLESS FROM ALL CLAIMS, INJURIES, DAMAGES, LOSSES, EXPENSES, AND ATTORNEY'S FEES ARISING OUT OF THE MODIFICATION OR REUSE OF THESE MATERIALS. 6. THESE DRAWINGS AS PART OF THE CONTRACT DOCUMENTS ARE DIAGRAMMATIC AND ARE NOT INTENDED TO DEFINE EXACT QUANTITIES, LOCATIONS OR CODIFIED REQUIREMENTS. THE DRAWINGS SHALL NOT BE SCALED. EXACT STATE AND LOCAL CODE REQUIREMENTS AND OTHER APPLICABLE CODE REQUIREMENTS AND OTHER APPLICABLE CODE REQUIRMENTS SHALL BE VERIFIED BY AND ARE THE SOLE RESPONSIBILITY OF THIS CONTRACTOR. ANY INFORMATION WHICH DIRECTLY CONFLICTS WITH ANY OF THESE CODES OR ANY DISCREPANCIES FOUND IN THE CONTRACT DOCUMENTS SHALL BE BROUGHT TO THE ATTENTION OF THE PROJECT ARCHITECT.

Design Development

23025

DATE: PROJECT #:

DEMO EXTERIOR ELEVATIONS

CODED NOTES - EXTERIOR... INSTALL PLASTER (FINAL SELECTION BY OWNER)

KEYNOTES

B201 INSTALL STONE VENEER SIDING (FINAL SELECTION BY OWNER)

develop 607 SHELBY SUITE 723 DETROIT, MI 48226 P: 313-600-4124