

VIEW FROM SEMINOLE STREET



VIEW FROM MAXWELL STREET



VIEW FROM SOUTH



VIEW FROM NORTHEAST



CRACKED MASONRY AT NORTH ELEVATION




VIEW OF SHED FROM SOUTHEAST




EXISTING LANDSCAPE PLANTS TO BE TRANSPLANTED INTO PROPOSED WOOD CHIP-COVERED PLANTING AREAS







CUSTOM SHED DOOR VERTICAL WESTERN RED CEDAR BOARD PROFILE (5.5" WIDTH)



ANDERSEN 100 SERIES PICTURE WINDOW TO BE PAINTED PER ELEVATIONS

JELD-WEN 72-in x 80-in Tempered Clear Glass Primed Fiberglass Left-Hand Inswing Double Door French Patio Door ENERGY STAR Northern Zone ENERGY STAR North/Central Zone ENERGY STAR South/Central Zone ENERGY STAR Southern Zone

| Item #2570439 Model #JW235000043 | Shop JELD-WEN | ★ ★ ★ ☆ ✔ 65

←
+4



JELD-WEN DOUBLE FRENCH PATIO DOOR AND SCHLAGE
"LATITUDE" ENTRY DOOR LOCKSET

2151 SEMINOLE GARAGE RENOVATION PROPOSED MATERIALS - DOORS AND WINDOW

JASON M. FLIGGER

JASON M. FLI

BRIDGEPORT" STEE garage doors 3-LAYER CONSTRUCTION





REC14



DETAIL



A true recessed stamp replicates the timeless look of a rail and stile built wood door.

STYLE



Extended Models RD1R Land RD2R I

garage doors

Bridgeport™ Steel garage doors combine the traditional symmetry of wood stile and rall door designs with the proven durability of Clopay's three-layer, steel construction. This provides exceptional strength and energy efficiency as well as quiet operation. The 2" or 1-3/8" thickness of Intellicore® polyurethane insulation with a thermal break makes these doors heat and cold resistant while the tongue-and-groove joint helps seal out wind, rain and snow. Available in narrow and extended recessed panel designs with multiple window options, three-layer Bridgeport™ Steel garage doors are virtually maintenance-free making the beautiful look a lasting impression.

3-LAYER CONSTRUCTION

- Tongue-and-groove section joints help seal out wind, rain and snow.
- Replaceable vinyl bottom weatherseal in a corrosion-resistant retainer helps seal out the elements.
- = 2" and 1-3/8" Intellicore® polyurethane insulation filled doors come standard with 10-ball nylon rollers and heavy-duty 14 gauge steel hinges.
- Prepainted Standard White end stiles and interior steel backing create a clean, finished appearance.
- 2" and 1-3/8" Intellicore® polyurethane insulation filled doors comply with 2015 IECC air infiltration requirement of 0.40 cfm/ft2 or less (IECC, Section C402.5.2).



2151 SEMINOLE GARAGE RENOVATION

- OVERHEAD DOORS

PROPOSED MATERIALS

PROPOSED GARAGE TRIM **COLOR "BLACK FOREST"** (MATCHES EXISTING HOUSE TRIM COLOR)

PROPOSED GARAGE GABLE FIELD COLOR "WHISPER GRAY" (MATCHES EXISTING HOUSE **UPPER LEVEL FIELD COLOR)**




EXISTING HOUSE BRICK TO BE USED AS BASIS FOR GARAGE CMU DECORATIVE PAINT SCHEME


GARAGE PAINTED FINISH DESCRIPTION:

REMOVE EXISTING LOOSE PAINT, PRIME AND PAINT BASE COAT USING COLOR #2.

ACCENT EACH BLOCK WITH SUBTLE HIGHLIGHT USING COLOR #1 AND DARKEN BLOCK **CENTERS WITH COLOR #3.**



SHERWIN WILLIAMS COLOR PALETTE TO BE USED IN **GARAGE CMU DECORATIVE PAINT SCHEME**



HARDIE PANEL SIDING TO BE PRIMED AND PAINTED TO MATCH EXISTING HOUSE SECOND FLOOR STUCCO COLOR



4/4" x 5-1/2" x 12' HardieTrim Fiber Cement Smooth Primed Trim Board

Features:

- Primed for paint
- Resists cracking, rotting and swelling
- Stands up to storms and harsh weather
- Resists damage from mold

2151 SEMINOLE GARAGE RENOVATION

SIDING AND TRIM

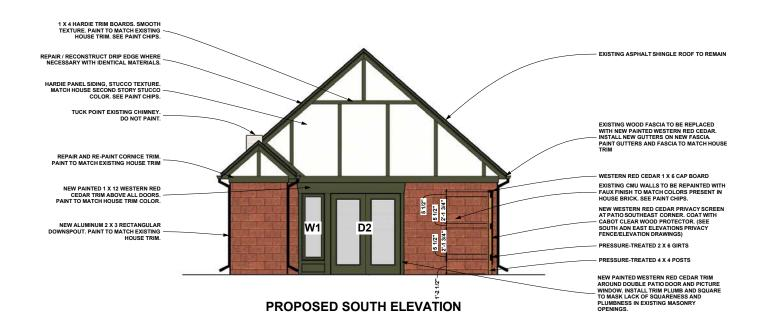
GABLE

MATERIAL CUTSHEETS

HARDIE TRIM TO BE PAINTED TO MATCH EXISTING HOUSE TRIM

COLOR

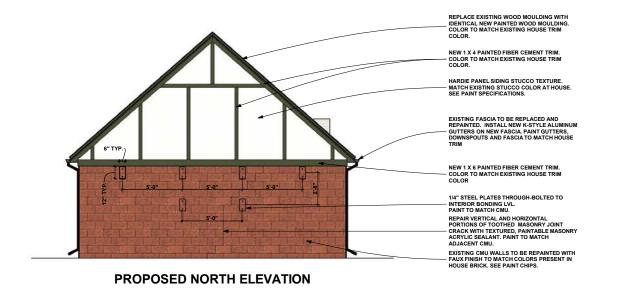
PROPOSED EAST ELEVATION WITH PATIO PRIVACY SCREEN



ELEVATIONS GARAGE **GARAGE RENOVATION** 1 WORK OF SCOPE 2151 SEMINOLE PROPOSED



PROPOSED WEST ELEVATION



ELEVATIONS GARAGE GARAGE RENOVATION . OF WORK SCOPE 2151 SEMINOLE PROPOSED

JASON M. FLIGGER

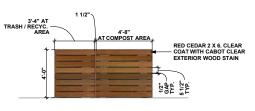
PROPOSED PARTIAL EAST GARAGE ELEVATION



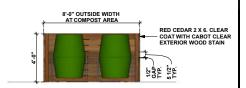
WASTE/COMPOST EAST ELEV.

RED CEDAR 2 X 6. CLEAR COAT WITH CABOT CLEAR

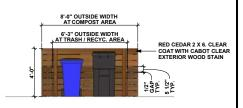
EXTERIOR WOOD STAIN



WASTE/COMPOST WEST ELEV.



WASTE/COMPOST SOUTH ELEV.



WASTE/COMPOST NORTH ELEV.



PROPOSED VIEW FROM SOUTHEAST



PROPOSED VIEW FROM NORTHEAST



AND PERSP. VIEWS

ELEV.

ENCL.

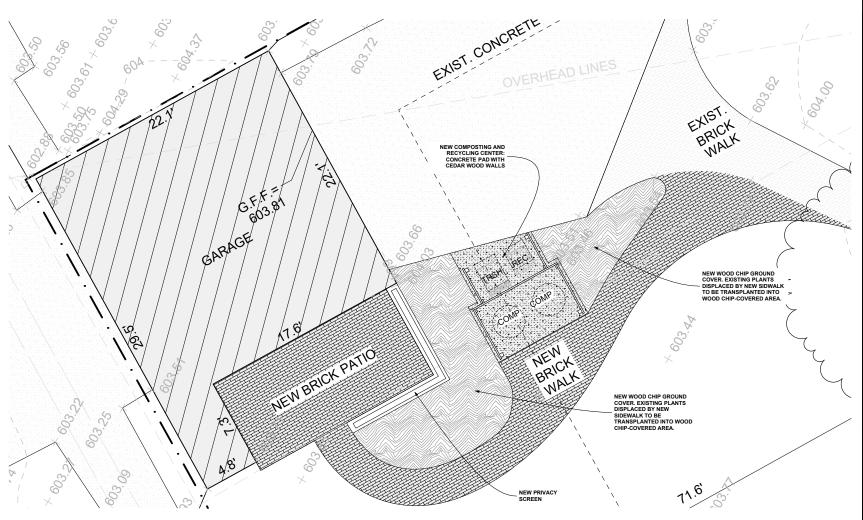
GARAGE ELEV

•

OF WORK

SCOPE

GARAGE RENOVATION



PROPOSED SITE PLAN IN VICINITY OF WORK

PROPOSED SCOPE OF WORK - SITE PLAN CHANGES **GARAGE RENOVATION** 2151 SEMINOLE

