

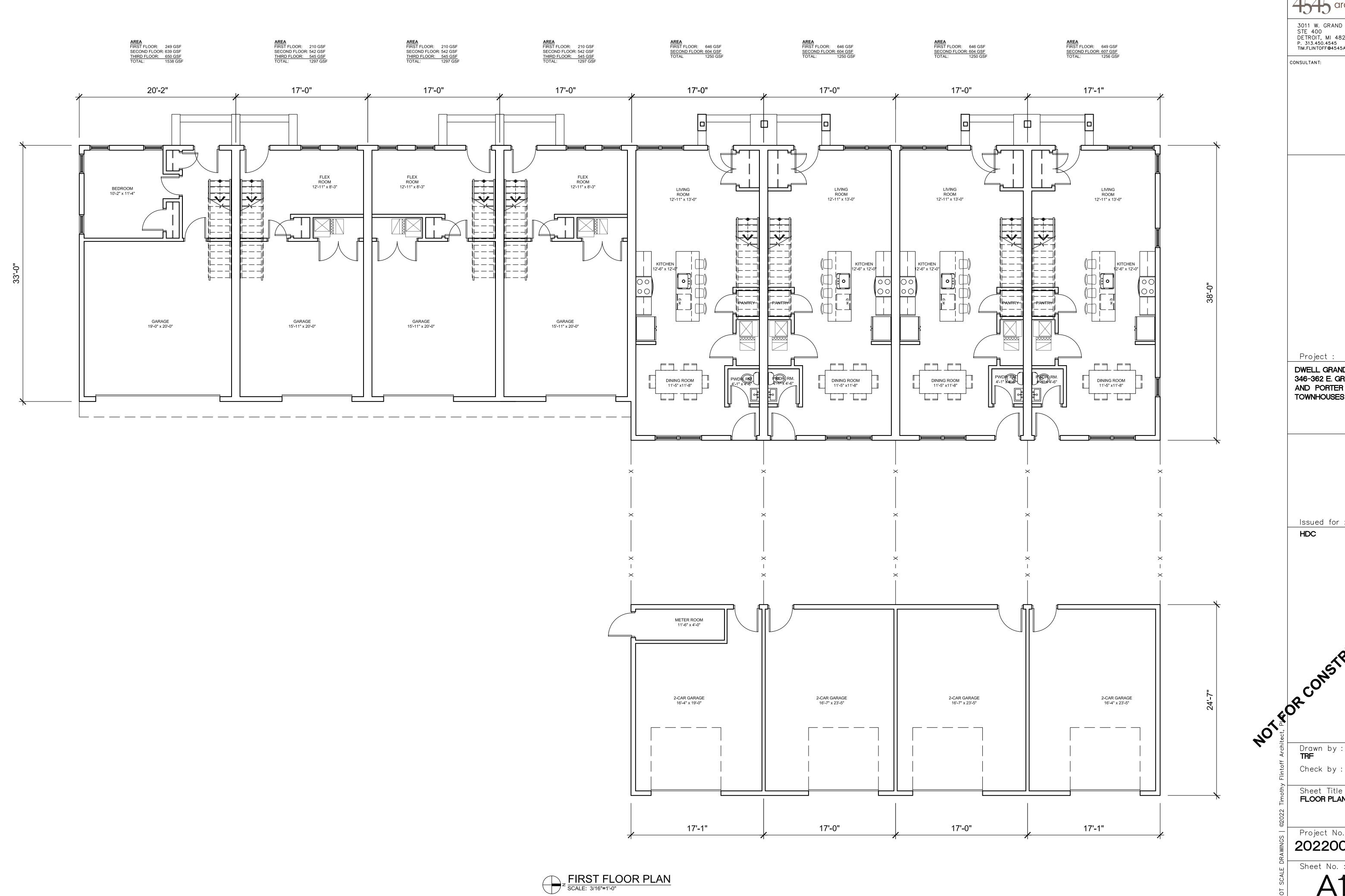
4545 architecture 3011 W. GRAND BLVD STE 400 DETROIT, MI 48208 P. 313.450.4545 TIM.FLINTOFF@4545ARCHITECTURE.COM

DWELL GRAND LLC

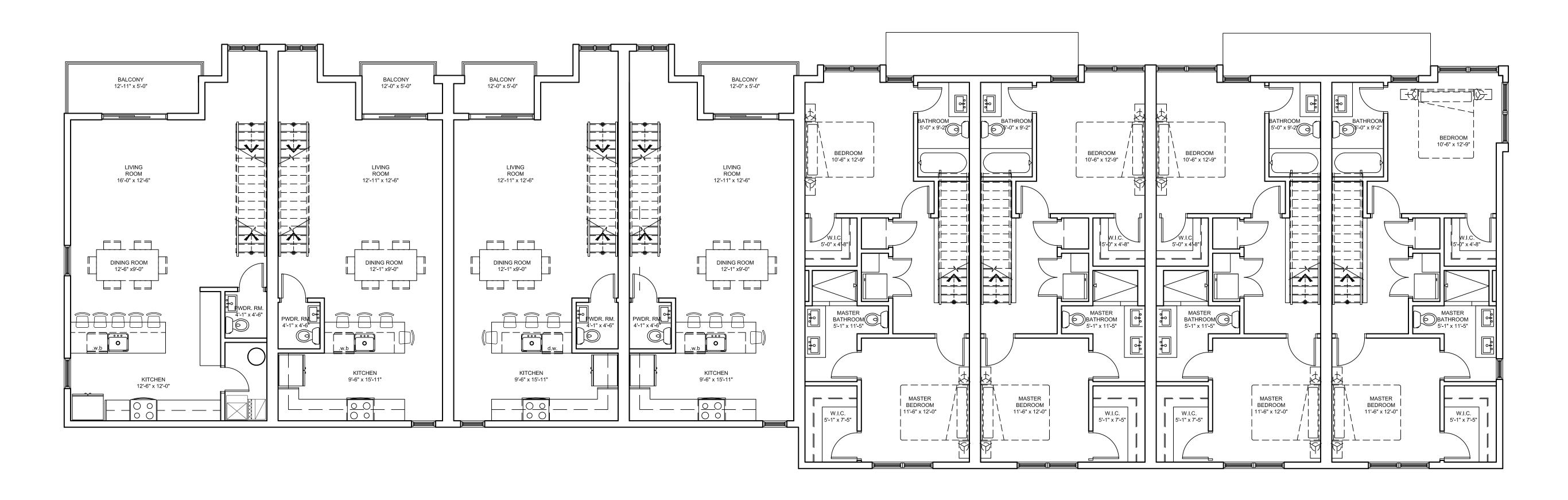
07/18/2022

Sheet Title : ARCHITECTURAL

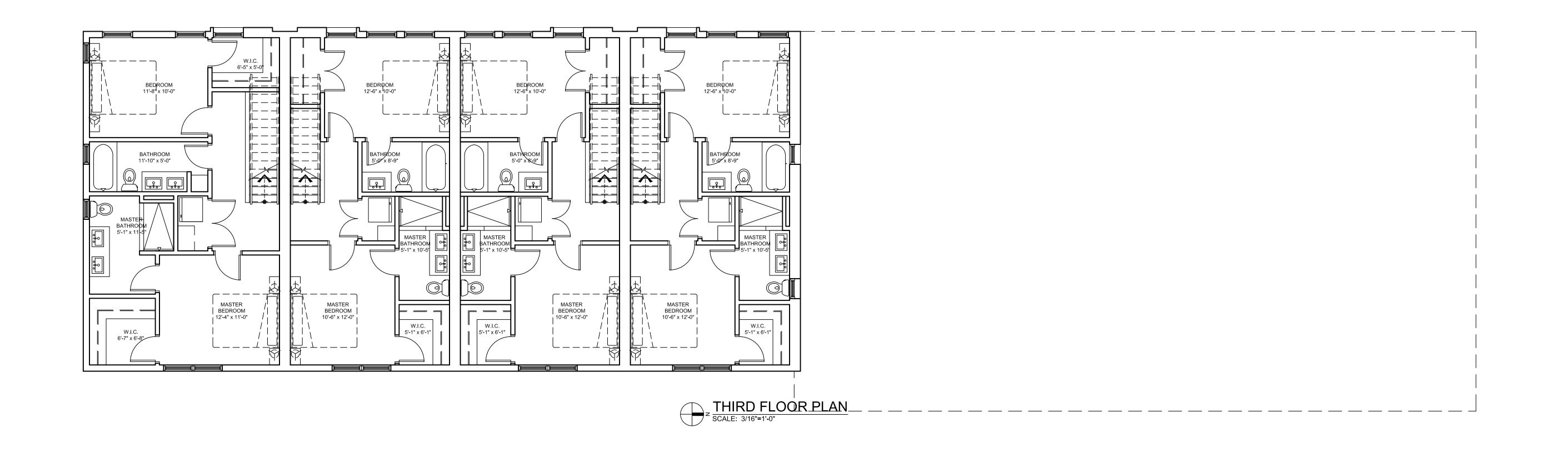
Project No. :



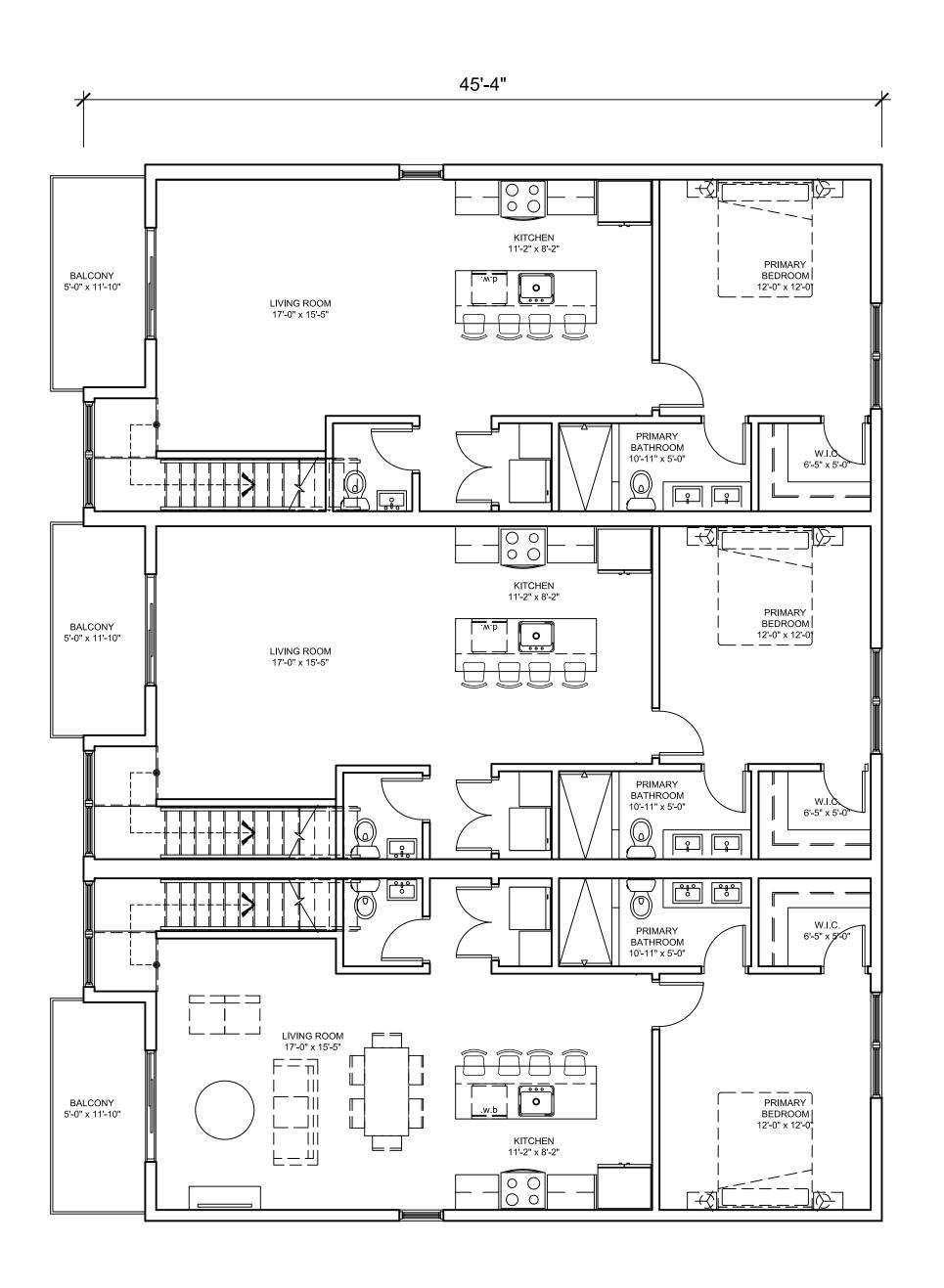
4545 architecture 3011 W. GRAND BLVD STE 400 DETROIT, MI 48208 P. 313.450.4545 TIM.FLINTOFF@4545ARCHITECTURE.COM DWELL GRAND LLC 346-362 E. GRAND BLVD AND PORTER ST TOWNHOUSES <u>lssued</u> for : 07/18/2022 Drawn by : **TRF** Check by: Sheet Title : **FLOOR PLANS** Project No. : 2022001 Sheet No. :

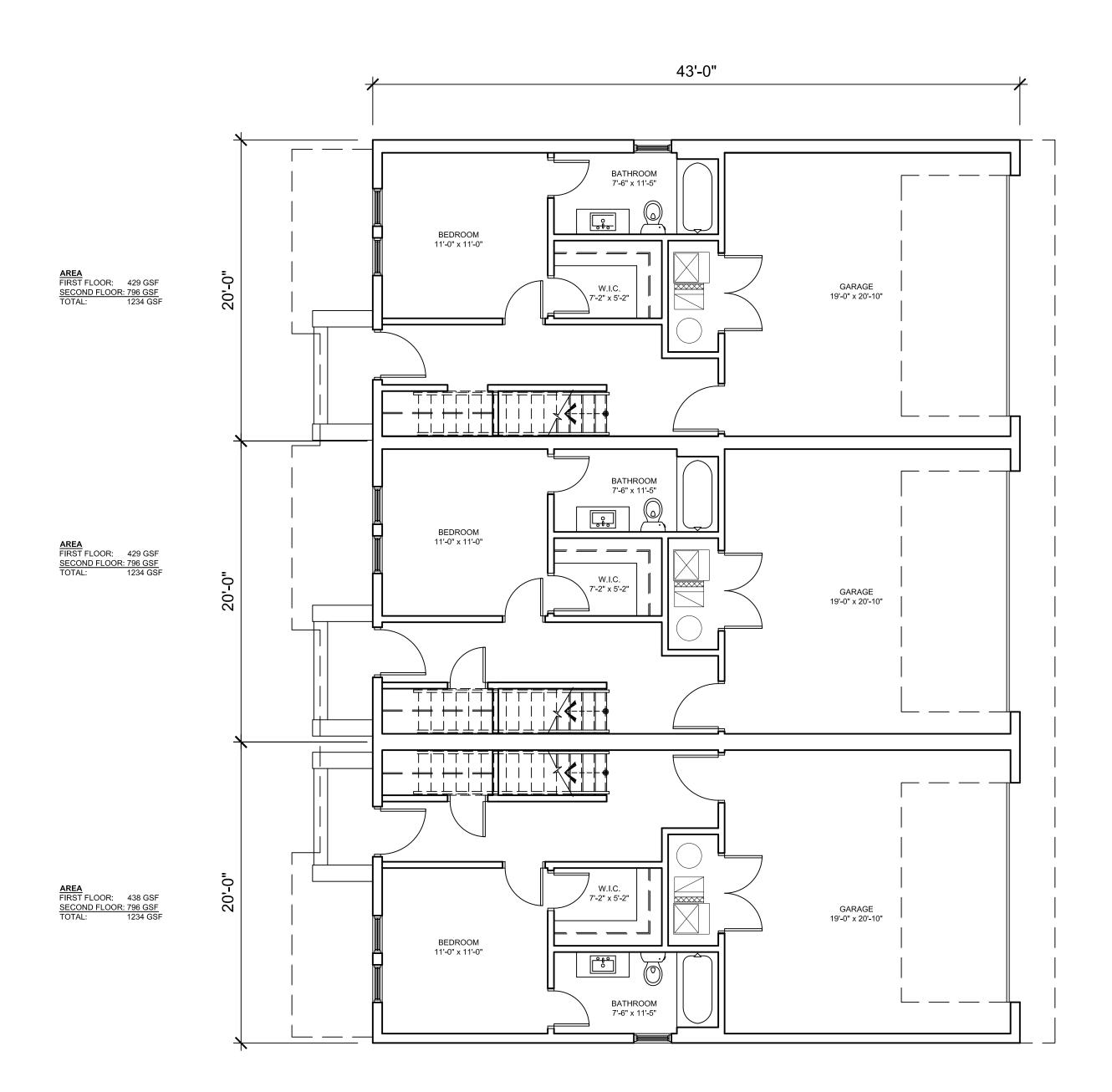


z SECOND FLOOR PLAN
SCALE: 3/16"=1'-0"



4545 architecture 3011 W. GRAND BLVD STE 400 DETROIT, MI 48208 P. 313.450.4545 TIM.FLINTOFF@4545ARCHITECTURE.COM CONSULTANT: Project : **DWELL GRAND LLC** 346-362 E. GRAND BLVD AND PORTER ST **TOWNHOUSES** Issued for : HDC 07/18/2022 Drawn by : **TRF** Check by: Sheet Title : FLOOR PLANS Project No. : 2022001 Sheet No. :

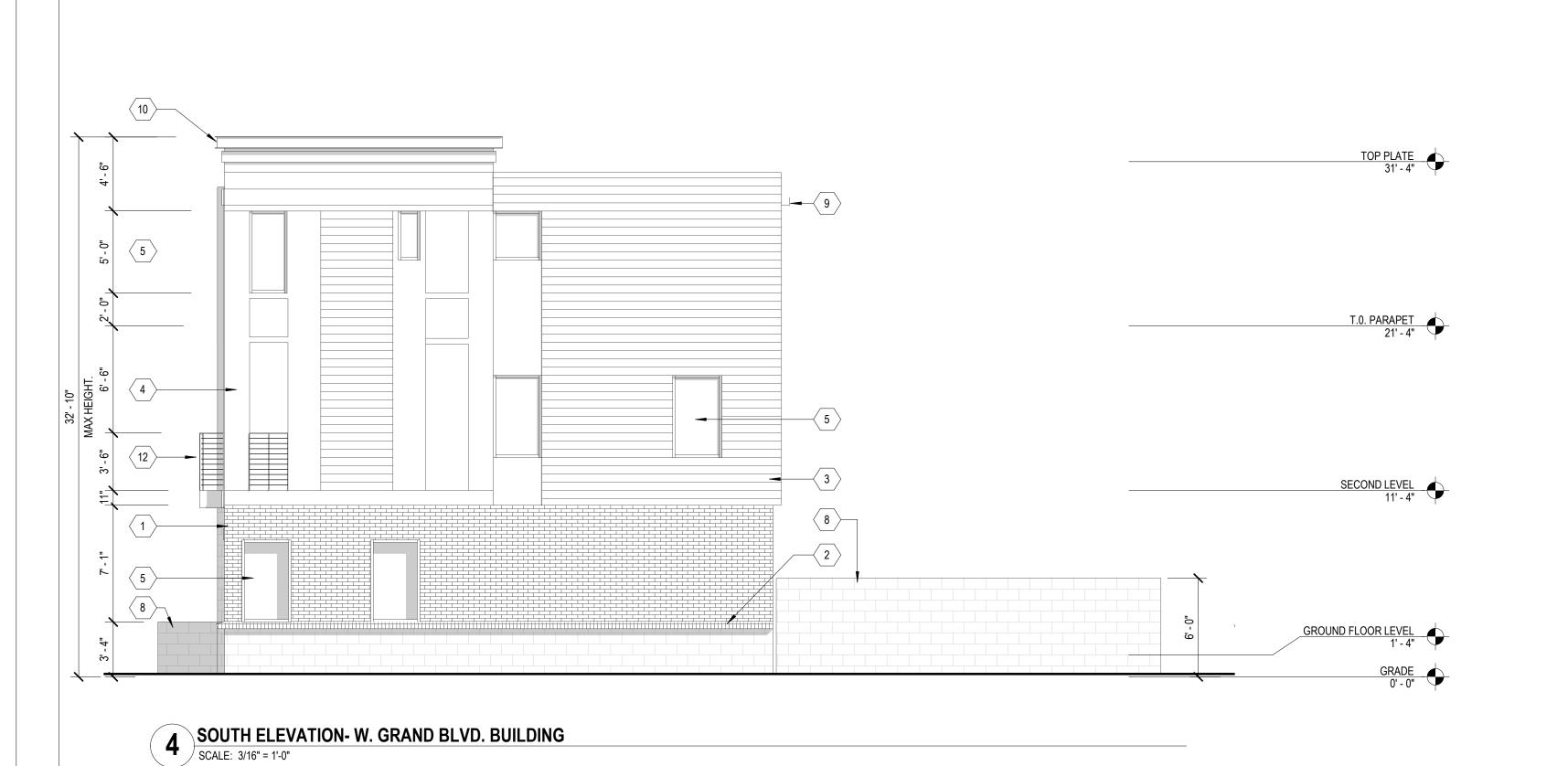




SECOND FLOOR PLAN
SCALE: 3/16"=1'-0"

FIRST FLOOR PLAN
SCALE: 3/16"=1'-0"

4545 architecture 3011 W. GRAND BLVD STE 400 DETROIT, MI 48208 P. 313.450.4545 TIM.FLINTOFF@4545ARCHITECTURE.COM CONSULTANT: Project : DWELL GRAND LLC 346-362 E. GRAND BLVD AND PORTER ST TOWNHOUSES Issued for : HDC 07/18/2022 Drawn by : **TRF** Check by: Sheet Title : FLOOR PLANS Project No. : 2022001 Sheet No. :



GENERAL ELEVATION/SECTION NOTES:

- 1. THIS DRAWING IS DIAGRAMMATIC AND SHOULD BE USED TO DETERMINE THE DESIGN INTENT. THE CONTRACTOR IS RESPONSIBLE FOR THE COMPLETE SET OF WORK AS INDICATED AND SHALL FIELD VERIFY ALL WORK, COORDINATE ALL DRAWINGS / NEW WORK AND SHALL NOTIFY ARCHITECT IMMEDIATELY OF ANY DISCREPANCIES IN THE DOCUMENTS BEFORE PROCEEDING. FAILURE TO DO SO WILL RESULT IN THE CONTRACTOR TAKING FULL RESPONSIBILITY AND LIABILITY FOR SAID DISCREPANCIES.
 - 2. ALL DIMENSIONS ARE SHOWN FROM FINISH FACE TO FINISH FACE OF PARTITION UNLESS OTHERWISE NOTED.
- 3. ALL WORK SHALL BE DONE IN ACCORDANCE WITH ALL LOCAL, STATE, COUNTY CODE REGULATIONS, O.S.H.A., AND THE AMERICAN WITH DISABILITIES ACT (ADA). REFER TO THE CODE PLAN FOR MORE INFORMATION.
- 4. ALL FOUNDATIONS TO EXTEND 42" MIN. BELOW GRADE
- 5. ALL FOUNDATIONS ADJACENT TO EXIST. FND'S TO MATCH BOTTOM ON FOOTING ELEVATION.
- 6. UNDER NO CIRCUMSTANCES EXCAVATE BELOW BOTTOM OF EXIST. FND'S TO A MIN. INFLUENCE ZONE DELINEATED BY 1 VERTICAL, 2 HORIZONTAL LINE

ELEVATION KEY NOTES:

(TYPLICAL THIS SHEET ONLY)

BRICK VENEER BASIS OF DESIGN:
BRICKTECH
ASH VELOUR
MATTE FINISH
MORTAR: PLATINUM VELOUR COLOR MATCH

2 BRICK SILL AND SOLDIER COURSE BASIS OF DESIGN:
BRICHTECH
PLATINUM VELOUR
MATTE FINISH

- MORTAR: PLATINUM VELOUR COLOR MATCH

 JAMES HARDIE LAP SIDING WITH 3" COLOR-MATCHED TRIM AT EDGES AND CORNERS, AGED PEWTER
- 4 JAMES HARDIE PANEL SIDING AND TRIM, BLACK
- FIBERGLASS CASEMENT WINDOWS. BASIS OF DESIGN: ANDERSEN 100 SERIES. FINISH: BLACK (INTERIOR AND EXTERIOR). CONTRACTOR TO VERIFY WINDOWS IN BEDROOMS MEET EGRESS ERQUIREMENTS.
- 6 FIBERGLASS ENTRY DOOR, THERMATRUE, BLACK
- 7 SLIDING PATIO DOOR. BASIS OF DESIGN: ANDERSEN 100 SERIES. FINISH: BLACK (INTERIOR AND EXTERIOR)
- BURNISHED BLOCK WITH BRICK SILL
 BLOCK BASIS OF DESIGN:
 CONSUMERS CONCRETE COMPANY
 ASH
- 9 CONTINUOUS SEAMLESS GUTTER AND DOWNSPOUTS. PREFINISHED BLACK
- PAINTER PRAYE METAL TRUE
- PAINTED BRAKE METAL TRIM, BLACK
- 11 ENTRY CANOPY: MEMBRANE ROOFING ON 1/2" PLYWOOD AND

Project :
W. GRAND AND PORTER

TOWNHOME
DEVELOPMENT
INKWELL PARTNERS
346 W. GRAND BLVD
DETROIT, MI 48216

4545 architecture

TIM.FLINTOFF@4545ARCHITECTURE.COM

3011 W. GRAND BLVD

DETROIT, MI 48202

SUITE 400

CONSULTANT:

Issued for :

07/18/2022

CTION

Drawn by
JRM

Drawn by : JRM Checked by : JRM

Sheet Title : EXTERIOR ELEVATIONS

Project No. : 2020041

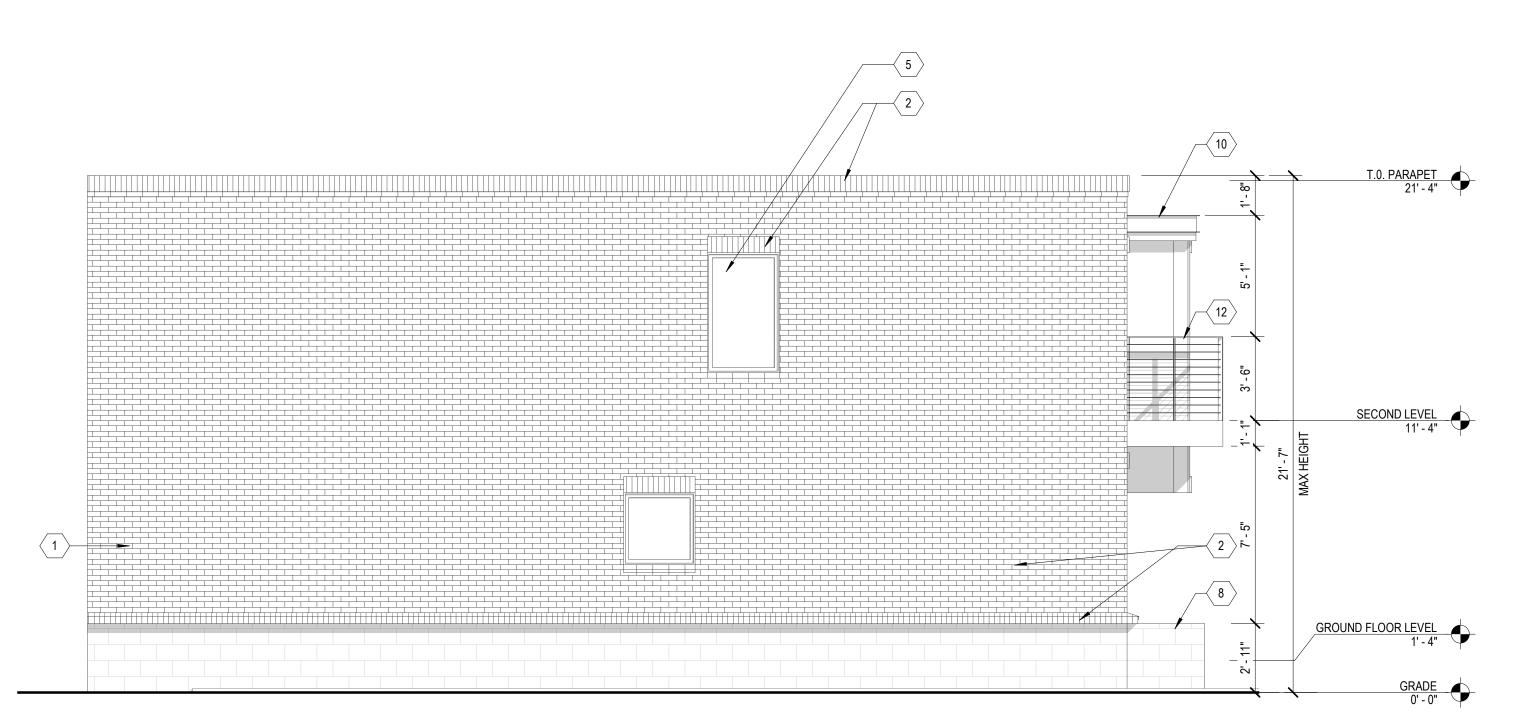
Sheet No.

A3.1





SOUTH ELEVATION- PORTER BUILDING SCALE: 1/4" = 1'-0"



WEST ELEVATION-PORTER BUILDING
SCALE: 1/4" = 1'-0"

GENERAL ELEVATION/SECTION NOTES:

THIS DRAWING IS DIAGRAMMATIC AND SHOULD BE USED TO DETERMINE THE DESIGN INTENT. THE CONTRACTOR IS RESPONSIBLE FOR THE COMPLETE SET OF WORK AS INDICATED AND SHALL FIELD VERIFY ALL WORK, COORDINATE ALL DRAWINGS / NEW WORK AND SHALL NOTIFY ARCHITECT IMMEDIATELY OF ANY DISCREPANCIES IN THE DOCUMENTS BEFORE PROCEEDING. FAILURE TO DO SO WILL RESULT IN THE CONTRACTOR TAKING FULL RESPONSIBILITY AND LIABILITY FOR SAID DISCREPANCIES.

ALL DIMENSIONS ARE SHOWN FROM FINISH FACE TO FINISH FACE OF PARTITION UNLESS OTHERWISE NOTED.

ALL WORK SHALL BE DONE IN ACCORDANCE WITH ALL LOCAL, STATE, COUNTY CODE REGULATIONS, O.S.H.A., AND THE AMERICAN WITH DISABILITIES ACT (ADA). REFER TO THE CODE PLAN FOR MORE INFORMATION.

4. ALL FOUNDATIONS TO EXTEND 42" MIN. BELOW GRADE

ALL FOUNDATIONS ADJACENT TO EXIST. FND'S TO MATCH BOTTOM ON FOOTING ELEVATION.

UNDER NO CIRCUMSTANCES EXCAVATE BELOW BOTTOM OF EXIST. FND'S TO A MIN. INFLUENCE ZONE DELINEATED BY 1 VERTICAL, 2

ELEVATION KEY NOTES:

(TYPLICAL THIS SHEET ONLY)

BRICK VENEER BASIS OF DESIGN: ASH VELOUR MATTE FINISH MORTAR: PLATINUM VELOUR COLOR MATCH

BRICK SILL AND SOLDIER COURSE BASIS OF DESIGN: PLATINUM VELOUR

MORTAR: PLATINUM VELOUR COLOR MATCH JAMES HARDIE LAP SIDING WITH 3" COLOR-MATCHED TRIM AT EDGES AND CORNERS, AGED PEWTER

4 JAMES HARDIE PANEL SIDING AND TRIM, BLACK

MATTE FINISH

5 FIBERGLASS CASEMENT WINDOWS. BASIS OF DESIGN: ANDERSEN 100 SERIES FINISH: BLACK (INTERIOR AND EXTERIOR) 100 SERIES. FINISH: BLACK (INTERIOR AND EXTERIOR). CONTRACTOR TO VERIFY WINDOWS IN BEDROOMS MEET EGRESS ERQUIREMENTS.

6 FIBERGLASS ENTRY DOOR, THERMATRUE, BLACK

SLIDING PATIO DOOR. BASIS OF DESIGN: ANDERSEN 100 SERIES. FINISH: BLACK (INTERIOR AND EXTERIOR) FINISH: BLACK (INTERIOR AND EXTERIOR)

8 BURNISHED BLOCK WITH BRICK SILL BLOCK BASIS OF DESIGN: CONSUMERS CONCRETE COMPANY

9 CONTINUOUS SEAMLESS GUTTER AND DOWNSPOUTS. PREFINISHED BLACK

(10) PAINTED BRAKE METAL TRIM, BLACK

11 ENTRY CANOPY: MEMBRANE ROOFING ON 1/2" PLYWOOD AND

3011 W. GRAND BLVD SUITE 400 DETROIT, MI 48202 P. 313.450.4545 TIM.FLINTOFF@4545ARCHITECTURE.COM

CONSULTANT:

Project: W. GRAND AND PORTER

TOWNHOME DEVELOPMENT **INKWELL PARTNERS** 346 W. GRAND BLVD DETROIT, MI 48216

Issued for :

07/18/2022

Drawn by : Checked by:

Sheet Title: **EXTERIOR ELEVATIONS**

Project No. : 2020041

Sheet No.