# WPP Detroit Campus Exterior Signage Design

03.22.2021



THIS IS A 3-PAGE FORM - ALL INFORMATION IS REQUIRED FOR PROJECT REVIEW

# HISTORIC DISTRICT COMMISSION PROJECT REVIEW REQUEST

Date: 03/22/2021

City of Detroit - Planning & Development Department 2 Woodward Avenue, Suite 808 Detroit, Michigan 48226

PROPERTY INFORMATION	
ADDRESS: 243 W Congress St, Detroit, MI 48226	AKA: Marquette
HISTORIC DISTRICT: Financial District	
SCOPE OF WORK: Windows/Doors Roof/Gutters/Chimney  New Construction Demolition	Porch/ Landscape/Fence/ General Rehab  Addition X Other: Exterior Signage
APPLICANT IDENTIFICATION	
Homeowner Contractor Bus	ant or iness Occupant X Architect/Engineer/Consultant  IAME: Acrylicize USA
ADDRESS: 1505 Broadway CITY: Seattle	STATE: WA ZIP: 98122
PHONE: +1 206 492 5849 MOBILE: N/A	EMAIL: shannon@acrylicize.com
PROJECT REVIEW REQUEST CHECKLIST	LIMAIL.
Please attach the following documentation to your request:  *PLEASE KEEP FILE SIZE OF ENTIRE SUBMISSION UNDER 36  Completed Building Permit Application (highlighted  ePLANS Permit Number (only applicable if you've alrefor permits through ePLANS)  Photographs of ALL sides of existing building or site	portions only)    NOTE:   Based on the scope of work, additional documentation may
Detailed photographs of location of proposed work (photographs to show existing condition(s), design, color Description of existing conditions (including material)	,
Description of existing conditions (including material project)  Description of project (if replacing any existing material replacementrather than repairof existing and/or conditions)	rial(s), include an explanation as to why
<b>Detailed scope of work</b> (formatted as bulleted list)	
Brochure/cut sheets for proposed replacement mate  Upon receipt of this documentation, staff will review and inform you of the	

SUBMIT COMPLETED REQUESTS TO HDC@DETROITMI.GOV

Buildings, Safety Engineering and Environmental Department (BSEED) to perform the work.

# **P2 - BUILDING PERMIT APPLICATION**

		Da	te: <b>03/22/2021</b>		
PROPERTY INFORMATION					
Address: 243 W Congress St, Detroit, MI 4822	Floor:	Suite#:	Stories:		
ΑΚΑ: Marquette					
Parcel ID#(s):Total					
Current Legal Use of Property:					
Are there any existing buildings or structures o			No		
PROJECT INFORMATION					
	Addition [	Demolition	Correct Violation		
Foundation Only Change of Use		· — —			
Revision to Original Permit #:		<u> </u>	issued and is active		
Description of Work (Describe in detail proposed					
See attached PDF for detailed scope of work.	work and add or pro	oorty, attach work not,			
	MBC use	e change 🔲 No	MBC use change		
Included Improvements (Check all applicable; the	nese trade areas requ	ire separate permit ap	plications)		
HVAC/Mechanical Electrical	Plumbing	re Sprinkler System	n Fire Alarr		
Structure Type	_		<del></del>		
New Building Existing Structure	Tenant Space	Garage/Acce	essory Building		
Other: Size of Structure to	be Demolished (I	_xWxH)	cubic ft		
Construction involves changes to the floor plar		☐ No			
(e.g. interior demolition or construction to new walls)					
Use Group: Type of Construct	ion (per current MI B	ldg Code Table 601)_			
Estimated Cost of Construction \$		\$			
Structure Use	By Contractor	Ву	Department		
Residential-Number of Units: Office-Gro	oss Floor Area	Industrial-Gro	oss Floor Area		
Commercial-Gross Floor Area: Institution	al-Gross Floor Area _	Other-Gros	ss Floor Area		
Proposed No. of Employees: List materials to	be stored in the bui	lding:			
PLOT PLAN SHALL BE submitted on separate shoust be correct and in detail). SHOW ALL street					
existing and proposed distances to lot lines. (Bui					
For Building D	Department Use (	Only			
Intake By: D	ate: F	ees Due:	DngBld? No		
Permit Description:			<u> </u>		
Current Legal Land Use:	Proposed Use:				
Permit#: Date Permit I					
Zoning District:					
	(attach zoning cleara				
Revised Cost (revised permit applications only) Old	\$	New \$			
		Notes:			
		Notes:			
Other:					

P2 - BUILDING PERMIT

Property Owner/Hom	eowner	Property Owne	er/Homeowne	er is Permit	Applicant
Name:		Compa	any Name: _		
Address:				State:	Zip:
Phone:		Mobile	::		
Driver's License #:					
Contractor					
Representative Name:		Com	pany Name:		
Address:		City:		State:	Zip:
Phone:	Mobile:		Email:		
City of Detroit License	#:				
TENANT OR BUSIN	NESS OCCUPAN	IT Ten	ant is Permit A	pplicant	
Name:	Phone:		Email:		
ARCHITECT/ENGIN	NFFR/CONSULT	ANT Arc	chitect/Enginee	er/Consultan	t is Permit Applican
Name:		<del></del>			
Address:					
Phone:					
	ER AFFIDAVIT (Onl				
inspections related to the other person, firm or co  Print Name:  (I	rporation any portic	on of the work o	overed by thi	s building p	ermit. _ Date:
Subscribed and sworn to					
Signature:	(Notary Public)		_ My Commis	ssion Expire	s:
		APPLICANT SI			
I hereby certify that the restrictions that may ap certify that the propose to make this application all applicable laws and inspections are requesthe previous inspectio	ply to this constructed work is authorized as the property overdinances of jurison ted and conducted	tion and am aw d by the owner wner(s) authoriz liction. I am aw d within 180 d	rare of my res of the record ed agent. Fur rare that a pe ays of the da	ponsibility t I and I have ther I agree <b>ermit will e</b> x	hereunder. I been authorized to conform to <b>xpire when no</b>
Print Name:(Per		Signature:			_ Date:
Driver's License #: Subscribed and sworn to		Expi	ration:		C . M. I.
Signature:	(Notary Public)	iviy Com	mission expir	cs	
prohibits a state relat	of the state construence person from consping to persons what dential structure. V	oiring to circum o are to perfo	nvent the lice rm work on a	ensing requ residentia	irements of this I building or a

This application can also be completed online. Visit detroitmi.gov/bseed/elaps for more information.

P2 - BUILDING PERMIT

# **WPP Exterior Signage**Scope Of Work

#### Overall:

The addition of exterior "WPP" tenant signage at both street level and roof level on the North, East, and West elevations.

#### Street-Level:

At street-level on the North and West elevations, the addition of two perforated metal signage plaques with halo lighting attached to the building facade. The signs will have a minimal projection not to exceed 4" and will use a perforated design that will allow the existing brick facade to show through.

### Roof-Level:

At roof level on the East and West elevations, the addition of two internally illuminated "WPP" signage elements attached to the parapet wall. The signs will consist of individual channel letters with white acrylic perforations in the design of the WPP logo. The signs' height will not exceed the top of the parapet wall as not to alter the building profile.

All exterior signs will have a dark metal finish to match the existing metalwork on the building. Signs will be attached to the facade using concealed fasteners and anchoring systems that are removable and reparable.

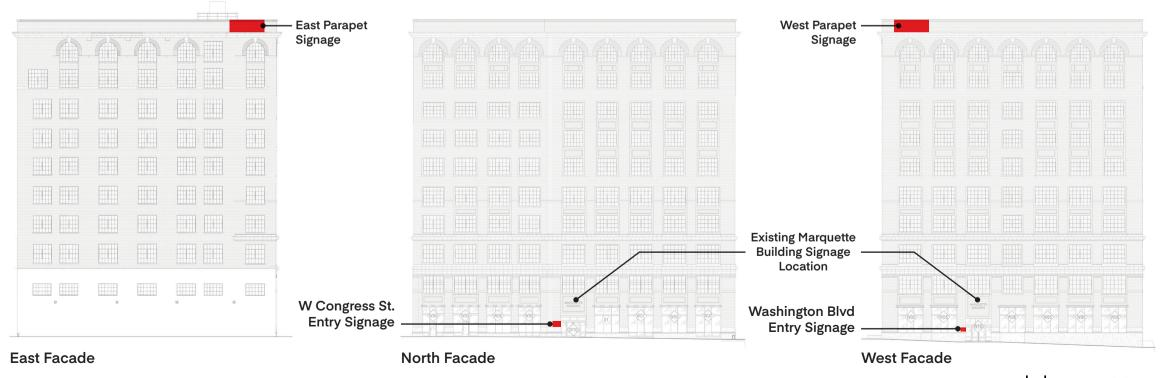


# WPP Facade Signage

## Exterior

Art Deco and Chicago style architecture has a highly refines and prestigious material palate. Polished and metallic materials are used to highlight detail and craftsmanship.

We integrate into the facades' architectural proportions and style by using refined and durable materials for exterior signage. A series of signage designs are shown on the following pages, and all represent a restrained and sophisticated design approach that is intended to accent the historic nature of the Marquette Building while providing future-facing distinction to the WPP brand.



# **WPP Facade Signage**Exterior

\_

### **West Parapet Sign Location**

The design large metal letters on a minimal open frame across the West facade at the roof parapet level. These letters are to be made from dark painted metal and have illuminated "pixels" that create the WPP logo. The sign is internally illuminated.








**Night Rendering** 

Rendering





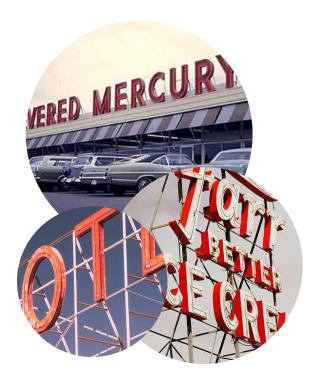


West Elevation Detail

# **WPP Facade Signage**Exterior

### **West Parapet Sign Location**

The design large metal letters on a minimal open frame across the West facade at the roof parapet level. These letters are to be made from dark painted metal and have illuminated "pixels" that create the WPP logo. The sign is internally illuminated.





West Elevation

WPP Detroit

## WPP Facade Signage Exterior

### **East Parapet Sign Location**

The design large metal letters on a minimal open frame across the West facade at the roof parapet level. These letters are to be made from dark painted metal and have illuminated "pixels" that create the WPP logo. The sign is internally illuminated.



LEVEL 02 16' - 6"



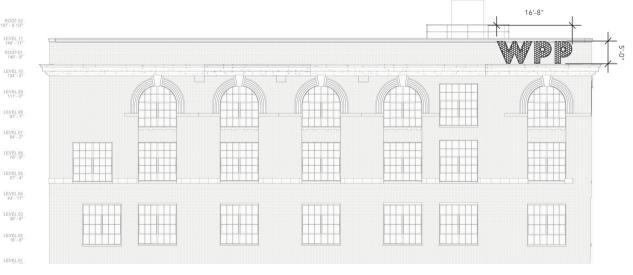


Rendering









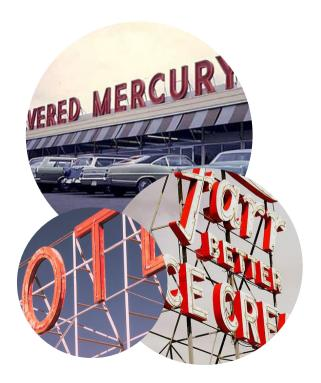
**East Elevation Detail** 

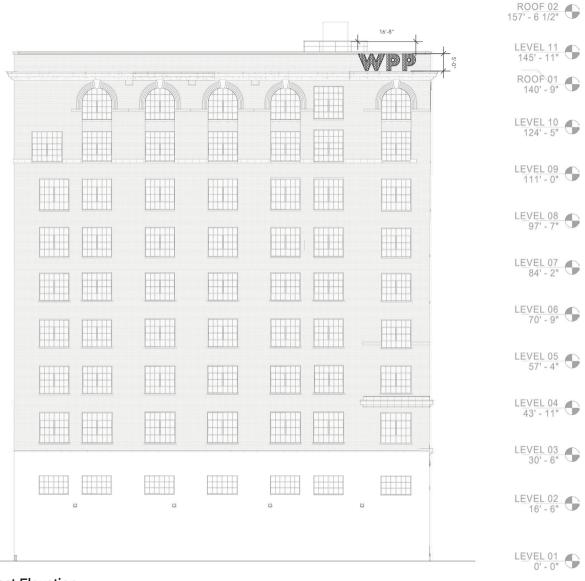
# **WPP Facade Signage**Exterior

\_

### **East Parapet Sign Location**

The design large metal letters on a minimal open frame across the West facade at the roof parapet level. These letters are to be made from dark painted metal and have illuminated "pixels" that create the WPP logo. The sign is internally illuminated.





**East Elevation** 

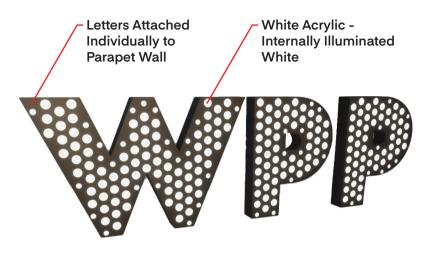
# Parapet Signage Details


### **Parapet Sign Location**


VERED MERCUR)

The design places large metal letters on a minimal open frame across the East and West elevations at the roof parapet level. These letters are to be made from metal and have extruded painted "pixels" that create the WPP logo. The sign is front illuminated.










Day Rendering

# **WPP Facade Signage**Exterior

### North Entry Wall Signage

At the north entry, a metal panel is applied to the corner of the building facade with a small wrapping return towards the entrance doors. The sign panel is stood off the building and uses integrated halo lighting behind the signage panel for nighttime illumination. The sign's front face has individual through-cut "pixels" that create the WPP logo. The holes reveal the existing historic brick facade behind and allow the building facade to become an integrated element within the signage design.

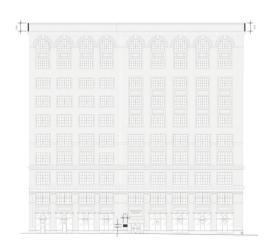




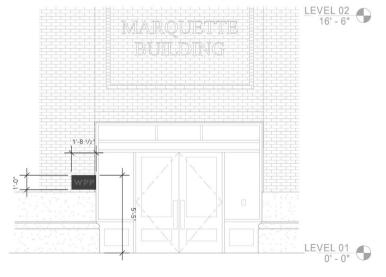




Rendering



**Overall North Elevation** 



North Elevation Detail

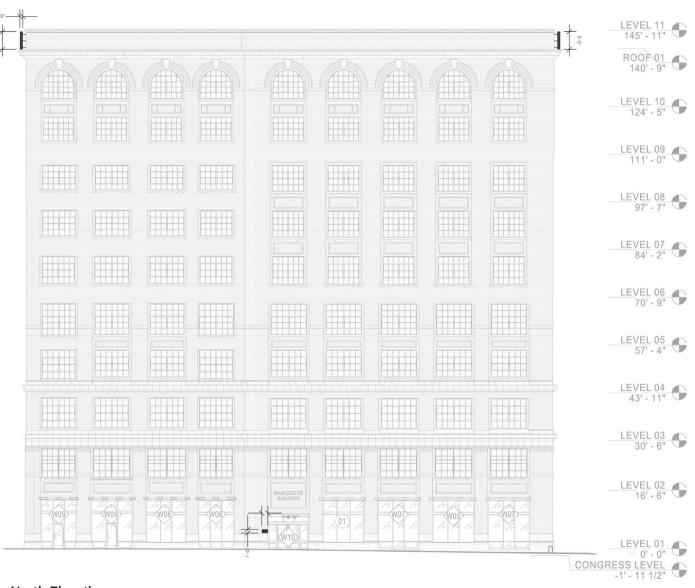
# **WPP Facade Signage**Exterior

\_

### North Entry Wall Signage

At the north entry, a metal panel is applied to the corner of the building facade with a small wrapping return towards the entrance doors. The sign panel is stood off the building and uses integrated halo lighting behind the signage panel for nighttime illumination. The sign's front face has individual through-cut "pixels" that create the WPP logo. The holes reveal the existing historic brick facade behind and allow the building facade to become an integrated element within the signage design.






# **WPP Facade Signage**Exterior

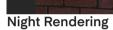
\_

### West Entry Wall Signage

At the west entry, a metal panel is applied to the corner of the building facade with a small wrapping return towards the entrance doors. The sign panel is stood off the building and uses integrated halo lighting behind the signage panel for nighttime illumination. The sign's front face has individual through-cut "pixels" that create the WPP logo. The holes reveal the existing historic brick facade behind and allow the building facade to become an integrated element within the signage design.










Rendering



**Overall West Elevation** 



1505 Broadway Seattle WA 98122 +1 206 492 5849 Studio 5 1a Old Nichol Street London E2 7HR

acrylicize.com @acrylicize