STAFF REPORT 7-14-2021 REGULAR MEETING

APPLICATION NUMBER: 21-7358 **VIOLATION NUMBER:** 21-434

ADDRESS: 535 ARDEN PARK BOULEVARD

HISTORIC DISTRICT: ARDEN PARK - EAST BOSTON

APPLICANT: DAVID MCCALL

PROPERTY OWNER: DAVID MCCALL

DATE OF PROVISIONALLY COMPLETE APPLICATION: 5-20-2021

DATE OF STAFF SITE VISIT: 6-28-2021

SCOPE: REPLACE HISTORIC LEADED – PANEL WINDOWS WITH NEW ALUMINUM-CLAD WOOD WINDOWS – WORK COMPLETED WITHOUT APPROVAL

Note: this staff report was revised on 7/13/2021 at 2:30pm to include additional information from the applicant. This revision is visible on page 5, underlined.

PREPARED BY: A. PHILLIPS

EXISTING CONDITIONS

The building located at 535 Arden Park Boulevard is a 2 ½-story two-family residence that was constructed ca. 1922. The building is clad in dark brown brick and clay-colored stone and features stone and metal details. The asymmetrical front façade includes multiple bays and projections with the front entrance located centrally on the elevation and articulated with a stone surround. The arched front entry door is accessed via an elevated porch. The multi-gabled roof is covered in brown asphalt shingles features a small eyebrow dormer on the front roof surface and includes a large brick chimney at the west end of the roof. Until recently, the building retained the majority of its historic wood windows (including many leaded-panel wood windows), however, the original windows were replaced with aluminum-clad wood windows without approval.



535 Arden Park. View from Arden Park Boulevard looking northwest. Photo taken by HDC staff, June 28, 2021.





535 Arden Park. Designation Slides – October, 1981



535 Arden Park. View of existing conditions at front facade – windows replaced and metal railing removed without HDC approval. Applicant photo.





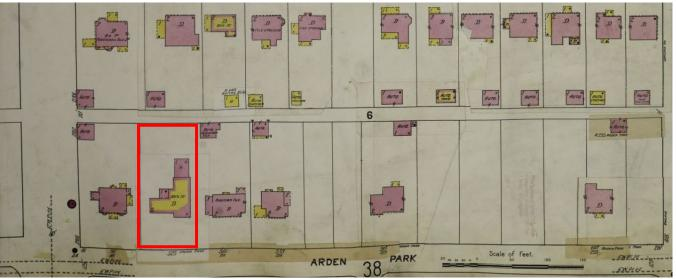
535 Arden Park. View of front facade before windows were replaced and metal railing removed. Applicant photos.



535 Arden Park. View of existing conditions at rear facade – windows replaced and metal railing removed without HDC approval. Applicant photo.



535 Arden Park, View of rear facade before windows were replaced and metal railing removed. Applicant photo.



Sanborn map of vicinity, circa 1951.

PROJECT DESCRIPTION

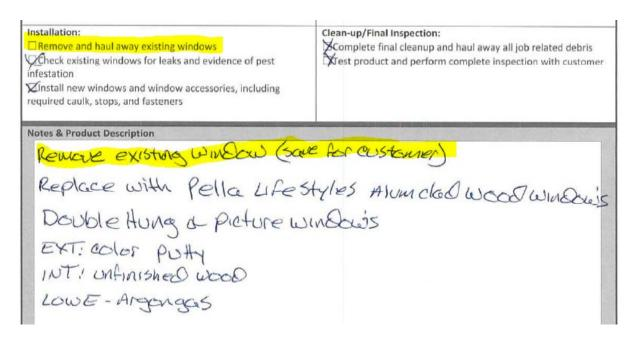
Per the submitted application, the applicant is seeking the Commission's approval to retain work completed without HDC approval including:

- The replacement of all historic windows (including many leaded-panel wood windows) with new aluminum-clad wood windows.
- The removal of painted wood paneling and wood trim and installation of a new weather barrier (building wrap) at the bay at the rear elevation
- The removal of metal railings at the front porch and rear balcony

Additionally, the applicant would like to replace the storm door at the front entrance to the house (this work has not yet started).

STAFF OBSERVATIONS & RESEARCH

- Arden Park East Boston Historic District was designated in 1981.
- Regarding work done without approval:
 - Window Replacement
 - The historic leaded-panel wood windows are distinctive and important character-defining features of the property. Their removal and replacement with aluminum-clad wood windows does not meet the Secretary of the Interior's Standards for rehabilitation (specifically Standards 2, 5, 6, and 9) nor the Elements of Design for this district. Specifically, the following excerpted Arden Park East Boston Elements of Design:
 - 3. Proportion of openings within the facade. ... Window openings are always subdivided; the most common window type being double-hung sash, whose area is generally further subdivided by muntins. Leaded glass in windows, transoms, and sidelights are present in the styles derived from Elizabethan and Tudor precedence...
 - 7. Relationship of materials. ...wood is used for window trim and other functional trim, as well as for decorative purposes.
 - 15. Scale of facades and façade elements. ... Façade elements have been determined by what is appropriate for the style, and the size and complexity of façade elements and details either accentuate or subdue the scale of the facades accordingly... window sashes are usually subdivided by muntins, which affects the apparent scale of the windows within the facades.
 - The applicant does not know the exact number of how many of the replaced windows were leaded-panel in wood sash but states, "it was very close to half." Regarding the locations of the leaded-panel wood windows, the applicant states, "The locations were sporadic".
 - The historic leaded-panel wood windows generally had more divisions in them than the replacement windows (e.g.: double-hung sashes on the second floor of front elevation were originally 15/15 leaded divided light but the replacement is 6/6). Additionally, the operation and opening configuration of the replacement windows differ from what was there originally (e.g.: the bay of windows on the front façade originally included small transoms above double-hung sashes but the replacement is 4/4 double-hung sashes without the transoms, changing the proportions within the openings).
 - The applicant inquired with H & R Windows regarding repair in March of 2019 (see quote included in application here), however, the quote is somewhat vague. Based on the photographs provided by the applicant, it is staff's opinion that the historic windows did not appear beyond repair and should not have been replaced.
 - Included in the application materials is the <u>final invoice</u> for the window replacement. Staff observed that the "Notes & Product Description" box states the following, "Remove existing window (save for customer)." Additionally, in the "Installation" box on the form, the check-box which states "Remove and haul away existing windows" is not checked. This indicates that perhaps the historic windows are still in the possession of the applicant and may remain onsite. Staff requested clarification from the applicant regarding the retention of the historic windows and the applicant responded, "They were only able to salvage a few of the sashes that were in 'the best condition'. I'd say we have about 10-15 sashes."



• Removal of painted wood paneling and wood trim and installation of a new weather barrier (building wrap) at the bay at the rear elevation

• According to the applicant, the contractor removed the painted wood paneling and wood trim when they removed and replaced the windows. The contractor also installed a new weather barrier (building wrap) in the areas where the wood paneling and trim was removed. The applicant has saved all of the painted wood paneling and wood trim and intends to put the material back up over the new weather barrier.

o Removal of metal railing at front porch and rear balcony

- It is staff's opinion that the metal railing at the front porch is an important character-defining feature of the property, however, the railing has lost its integrity due to the fact that only a small portion of it still existed prior to its removal without approval. It is staff's opinion that the railing should not have been removed without a proposal for replacement.
- The metal railing at the second floor balcony of the rear elevation did not appear to be of historic age nor a character-defining feature of the property.
- The applicant intends to install new railings in both locations, however, the applicant does not have a proposal for replacement at this time and will return to the Commission with a new application once they've decided on a product. At this time, the applicant is seeking approval for the removal of the railings.

Regarding the work proposed (not yet started):

Replace front storm door

• The existing metal storm door does not appear to be of historic age and is likely a replacement product that has been installed in recent years. The applicant is proposing to replace the existing metal storm door with a new metal storm door to match the existing in material, color (black), and shape. The design of the door panel itself will be simpler than what currently exists. Staff finds no issue with the proposed replacement product.

ISSUES

- The proposed replacement windows as installed and here for approval are inappropriate for the historic property, its site, and setting.
- The proposed removal of the historic metal railings at the front porch as completed and here for approval is inappropriate as it removes historic materials.

RECOMMENDATION

<u>Section 21-2-78, Determinations of Historic District Commission (Replacement of Windows & Removal of Metal Railings at Front Porch)</u>

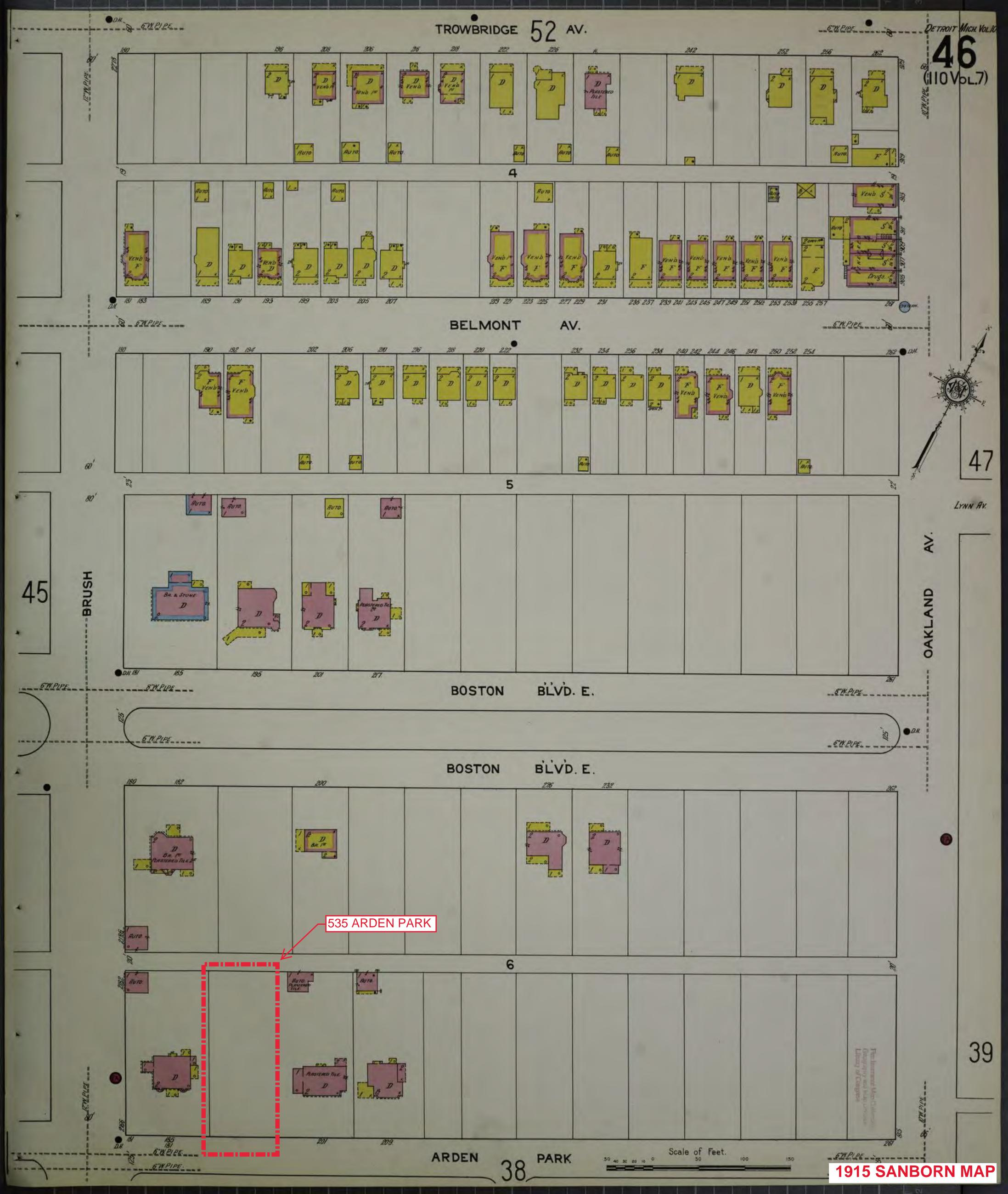
It is staff's opinion that the proposal to replace all historic wood windows (including all leaded-panel wood windows) with new aluminum-clad wood windows and removing the metal railing at the front porch, as completed, removes historic materials and is inappropriate with respect to the character of this property and its environment. Staff therefore recommends that the Commission issue a Denial for the proposed work because it does not meet the Secretary of the Interior's Standards for Rehabilitation and the Arden Park – East Boston Elements of Design, especially Standards:

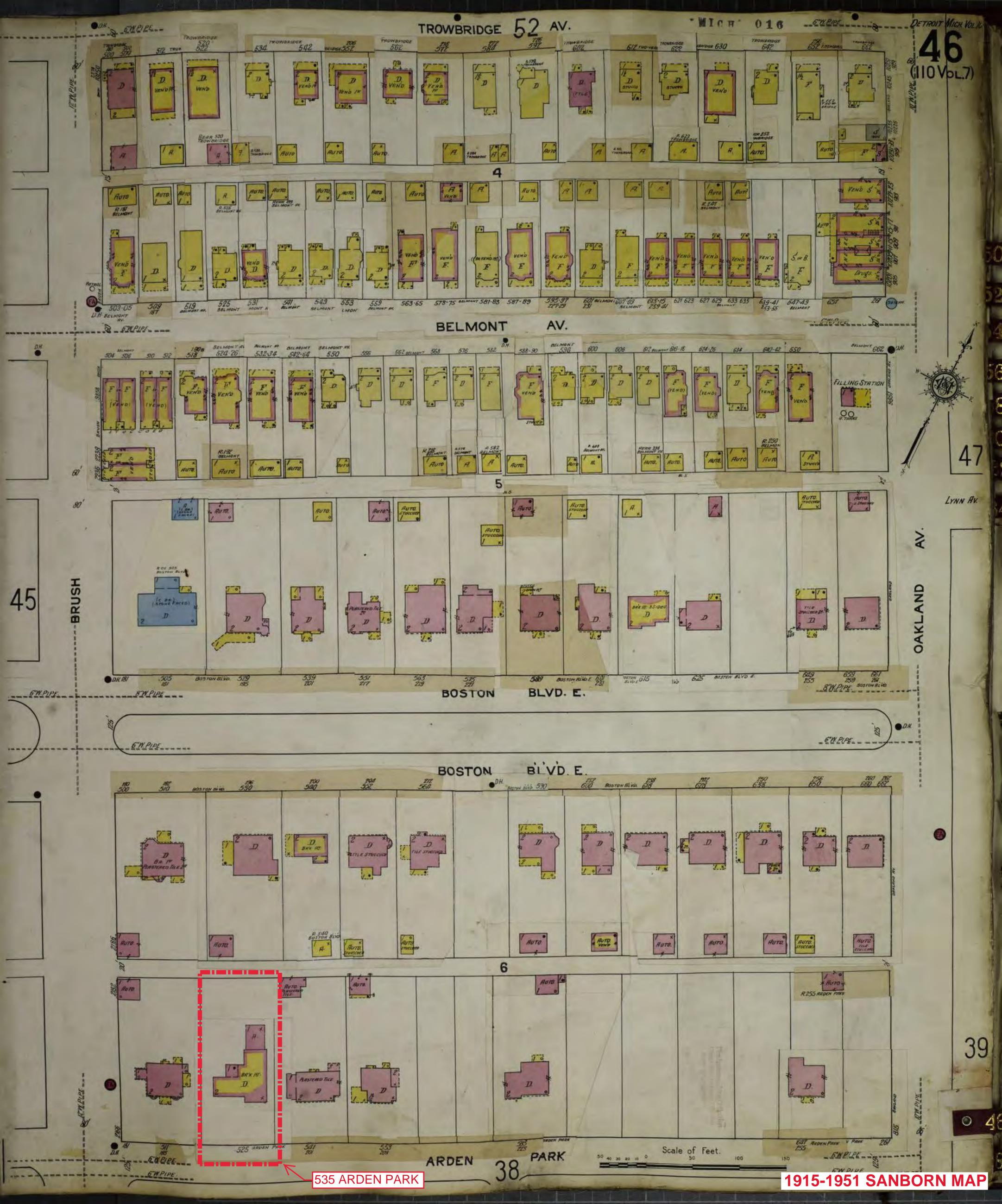
- (2) The historic character of a property shall be retained and preserved. The removal of historic materials or alteration of features and spaces that characterize a property shall be avoided.
- (5) Distinctive features, finishes, and construction techniques or examples of craftsmanship that characterize a historic property shall be preserved.
- (6) Deteriorated historic features shall be repaired rather than replaced. Where the severity of deterioration requires replacement of a distinctive feature, the new feature shall match the old in design, color, texture, and other visual qualities and, where possible, materials. Replacement of missing features shall be substantiated by documentary, physical, or pictorial evidence.
- (9) New additions, exterior alterations, or related new construction shall not destroy historic materials that characterize the property. The new work shall be differentiated from the old and shall be compatible with the massing, size, scale, and architectural features to protect the historic integrity of the property and its environment.

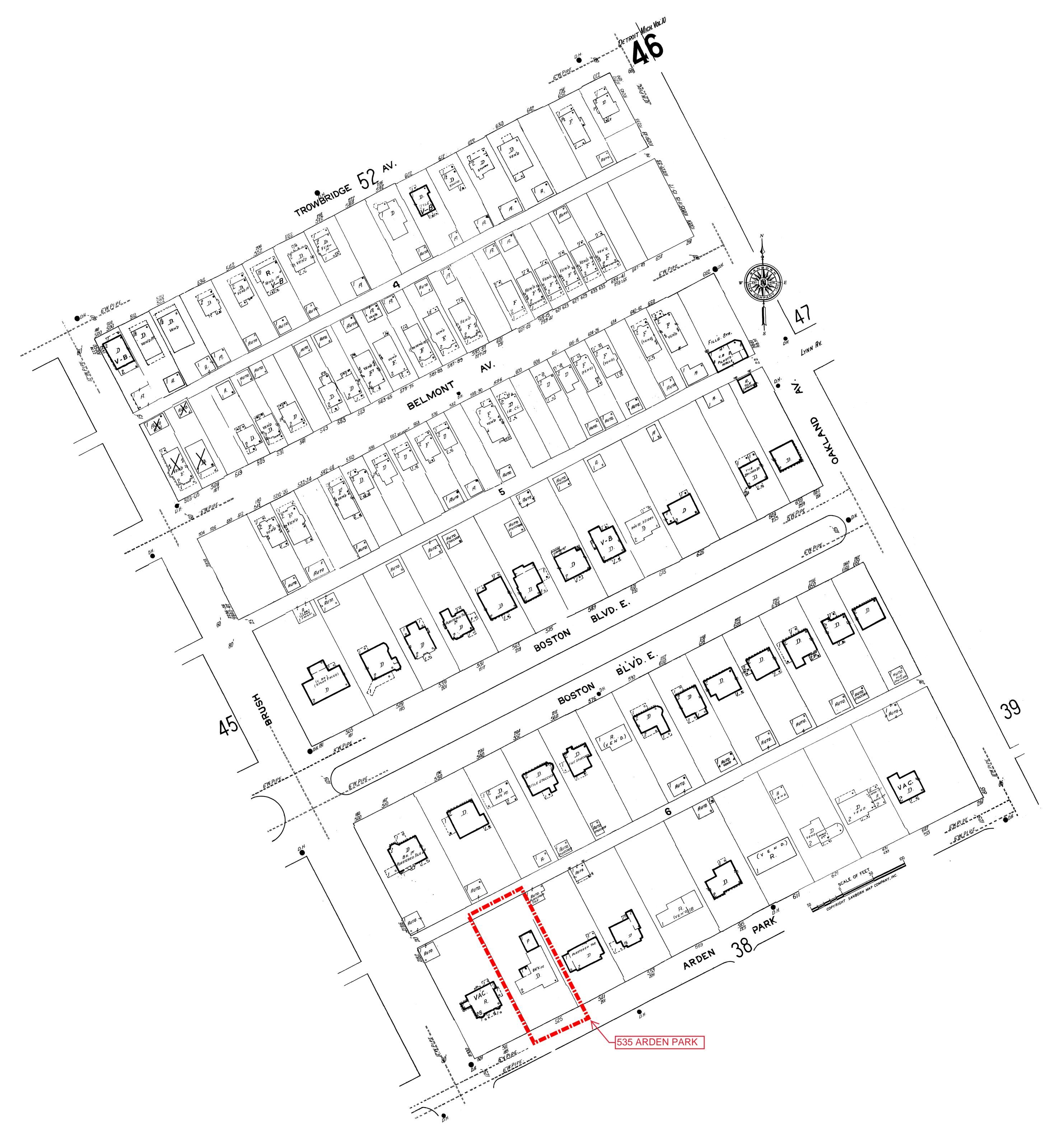
And Arden Park – East Boston Elements of Design 3, 7 and 15.

Section 21-2-78, Determinations of Historic District Commission (Removing painted wood paneling & wood trim, installation of new weather barrier, re-installation of painted wood paneling & wood trim at the bay at the rear elevation; Removing Metal Railing at Second Floor Balcony at Rear Façade & Replacement of Front Storm Door)

It is staff's opinion that the proposal to remove the existing painted wood panel and wood trim and install new weather barrier at the rear bay of the rear façade, as completed; the proposal to remove the metal railing at the second floor balcony at the rear façade, as completed; the proposal to reinstall the painted wood paneling and wood trim at the bay of the rear façade; and the proposal to replace the front storm door should qualify for a Certificate of Appropriateness. Staff recommends that the Commission approve a COA for the proposed application, as it meets the Secretary of the Interior's Standards and the Arden Park – East Boston Elements of Design.

















THIS IS A 3-PAGE FORM - ALL INFORMATION IS REQUIRED FOR PROJECT REVIEW

HISTORIC DISTRICT COMMISSION PROJECT REVIEW REQUEST

DATE:

City of Detroit - Planning & Development Department 2 Woodward Avenue, Suite 808 Detroit, Michigan 48226

Detroit, Michigan 40220			
PROPERTY INFO	RMATION		
ADDRESS(ES):		AKA:	
PARCEL ID:	HISTORIC I	DISTRICT:	
(Check ALL that apply)	Vindows/ Walls/ Painting oors Siding New Building	Major Alteration Site Im	
BRIEF PROJECT DESCR	IPTION:		
APPLICANT IDEN	ITIFICATION		
Property Owner/ Homeowner	Contractor	Tenant or Business Occupant	Architect/Engineer/ Consultant
		MPANY NAME:	
	CITY:		
PHONE:		EMAIL:	
PROJECT REVIEW	V REQUEST CHECKLIST		
Please attach the follow	ing documentation to your requ	uest:	
*PLEASE KEEP FILE SIZE C	OF <u>ENTIRE</u> SUBMISSION UNDER 30		TE:
Completed Buildin	ng Permit Application (highligh	Based	on the scope of work,
	ımber (only applicable if you've a	already applied I be req	onal documentation may uired.
for permits through	ı ePLANS)	l '	ww.detroitmi.gov/hdc for
Photographs of AL	L sides of existing building or site	e I scope -	specific requirements.
	phs of location of proposed work w existing condition(s), design, co		
Description of exis	ting conditions (including mate	erials and design)	
	ject (if replacing any existing ma er than repairof existing and/or		
Detailed scope of	work (formatted as bulleted list)		
Brochure/cut shee	ts for proposed replacement ma	aterial(s) and/or product(s), as	applicable
Unon receipt of this docum	nentation staff will review and info	orm you of the next steps towar	d obtaining your building

Upon receipt of this documentation, staff will review and inform you of the next steps toward obtaining your building permit from the Buildings, Safety Engineering and Environmental Department (BSEtED) to perform the work.

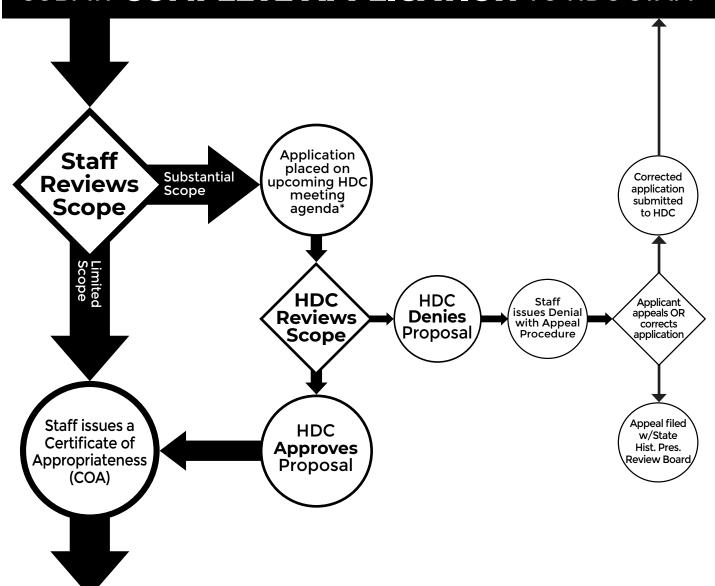
SUBMIT COMPLETED REQUESTS TO: HDC@DETROITMI.GOV

P2 - BUILDING PERMIT APPLICATION

			Date:
PROPERTY INFORMATION			
Address:	Flo	oor:Suite	#:Stories:
AKA:			
Parcel ID#(s):			
Current Legal Use of Property:	F	Proposed Use:	
Are there any existing buildings o			
PROJECT INFORMATION			
Permit Type:	Alteration Addition	Demolition	Correct Violation
Foundation Only Change	_		
Revision to Original Permit #:			
Description of Work (Describe in			
Description of Work		, je v o je o v ojy a ood ou v v	
	☐ MBC	use change	No MBC use change
Included Improvements (Check	all applicable; these trade areas	require separate perm	nit applications)
HVAC/Mechanical Elec	trical Plumbing	Fire Sprinkler Sy	stem Fire Alarn
Structure Type		_ , ,	Ш
New Building Existing S	tructure Tenant Spac	ce Garage/	Accessorv Buildina
Other: Size o	 ·		
Construction involves changes to			
(e.g. interior demolition or construction t	•		,
Use Group: Type		MI Bldg Code Table 6	501)
Estimated Cost of Construction			
Structure Use	\$By Contractor	¥	By Department
Residential-Number of Units:	Office Gross Floor Area	Industria	al-Gross Floor Area
Commercial-Gross Floor Area:			
Proposed No. of Employees:	- 		
PLOT PLAN SHALL BE submitted o			
(must be correct and in detail). SHO	DW ALL streets abutting lot,	indicate front of lo	ot, show all buildings,
existing and proposed distances to			on Next Page)
	or Building Department U		
Intake By:	Date:	Fees Due:	DngBld? No
Permit Description:			
Current Legal Land Use:	Prop	oosed Use:	
Permit#:I	Date Permit Issued:	Permit Cos	t: \$
Zoning District:	Zoning G	rant(s):	
Lots Combined? Yes	No (attach zoning c	learance)	
Revised Cost (revised permit applicate	tions only) Old \$	New \$	<u> </u>
Structural:	Date:	Notes:	
Zoning:	Date:	Notes:	
Other:	Date:		

HISTORIC DISTRICT COMMISSION REVIEW & PERMIT PROCESS

SUBMIT COMPLETE APPLICATION TO HDC STAFF



OBTAIN BUILDING PERMIT

FROM BUILDINGS, SAFETY ENGINEERING AND ENVIRONMENTAL DEPT. (BSEED)

FIND OUT MORE AT: WWW.detroitmi.gov/hdc

^{*} THE **COMMISSION MEETS REGULARY AT LEAST ONCE PER MONTH,** TYPICALLY ON THE SECOND WEDNESDAY OF THE MONTH.

(SEE WEBSITE FOR MEETING SCHEDULE/AGENDAS)

My name is David McCall and I have been the homeowner of 535 Arden Park since December, 2016. At the time of purchase, the home was basically imploded on the inside. There were holes in the floors, walls, windows, ceilings, etc. My partner, Wendy Targus and I have since poured our hearts and souls into bringing this once beautiful home back to life. We have been attempting to rehabilitate the home back to life with all our heart and soul. We obtained a construction loan, and have been using Apple Renovation Services, LLC based in Westland as our contractor. Over the last 6 months, we discovered Apple has embezzled some of our loan money, and are shutting the business down. We are currently in the process of attempting to find another contractor to use for the construction loan and moving forward with legal action against them. We also just recently found out that Apple did not receive a permit from the Historical District Commission for the windows, although we were led to believe they had. Apple installed the 39 windows months ago.

So today, I write to you and submit my application for a permit for replacement of all of the windows in the home. Prior to the windows being replaced, we inquired about restoring the windows with H & R Window Repair Company, in which they informed us that the windows were not feasible to repair. I have attached the signed document of inspection from them. The condition of the windows prior to replacement was terrible. There were no less than 8 windows already replaced with vinyl windows, while many of the original windows were broken, had sashes replaced, and the jambs were rotten, broken and leaking. The original windows were wood, double hung with lead inserts. We had a Pella window representative come in and custom measure and design windows that replicated the original windows to the best of Pellas abilities. I have attached the spec sheet on the windows, which are all wooden, double hung, with grills to match the original lead inserts and a "Putty" color to match the color the original were painted. I have attached as many pictures of the original existing windows as I could find.

I have personally met with Building Inspector Larson who will be a resource moving forward in these matters. I submit this application with the hope that the Commission will understand and empathize with my unfortunate position. I am more than willing to work with the Commission in any way possible to ensure that we are within their desired parameters and the home fits the standard set by the HDC. I look forward to your response and working together to restore a historic home back to glory and help beautify Detroit.

Thank you,

David McCall



Installation Proposal - Windows

Lumes			Date: 11-14-19	
Store #	1859	Sales Specialist	Steve Mcbuire	
Customer Name	Dave McCall	License #	2105188787	
2nd Contact Name	,	Home Phone	734-377-6528	
Job Site Address	535 Arden Park	Work/Cell Phone		
City, State and Zip	Detroit Mi 48202	Customer Email		
Obtain and post an	e protection to home during installation y necessary permits upport staff will be in contact with you	Additional Considera Install new interior Install new exterio Install new exterio Custom work:	r casing or trim	
Installation: □ Remove and haul away existing windows □ Check existing windows for leaks and evidence of pest infestation □ Install new windows and window accessories, including required caulk, stops, and fasteners		Clean-up/Final Inspection: Complete final cleanup and haul away all job related debris Test product and perform complete inspection with customer		
Notes & Product Desc	ription			
Replace Double EXT: Col. INT! Unf	existing window (save with Pella Lifest Hung a picture wi or putly inished wood Argongas	yles Alum	ner)	

All installation services are guaranteed by Lowe's labor warranty. Additional charges may apply for permit fees. Professional installation available through independent contractors licensed and registered where applicable. License numbers and certifications held by or on behalf of Lowe's Home Centers, LLC and/or Lowe's Home Centers, Inc. AL #8187; AK #39289; AR #0037290514; AZ #ROC291645; CA #991832, Bond #106055877;; CT #HIC0639387, #MCO 0903044; DE #1993102010; FL #CCC1326824, #CGC1508417, #CRC1327732, #FRO4517; GA #RBC0005306; HI #C-33489; IL #104014837; KS-Arkansas City WR-2010-0036, Wichita #5495, Johnson County #2012-6366; KY-Lexington #11562; IA #C110383; ID #RCE-38637; IN-Hammond #017105-02; LA-#LMP2481, CBC#16533, #554408; MA #148688, #35194; MD #91680-22; MI #2102144445; MN #BC629859; M5 #R17568; MT #161006; NC #70220; ND #30316; NE #23319; NM #382385; NY-New York City #1291730, #1291733, #1375178, #1351065, Nassau #H1777890000, #H1777890100, #H1777890200, Suffolk #43906-H, #48295-ME, #44066-MP, #41444-HF, Buffalo #556853, Putnam #PC2742-A, Tonawanda #CN0391, Rockland #H-11092-B6-00-00, Westchester #WC 23319-H10; NV#0079079; OH-Columbus #G5872, #HIC4565, Lancaster #500596, Warren #4266; OK #48191, 80000341, 002337; OR #202237; PA-Sunbury #751, Johnstown #0467; RI #20575; SC #G116664G118695; TN #64743, #3070; TX #TACLB24674E, #EC-29349; UT #9002087-5501; VA #2701036596A; WA #LOWESHC863DH; WV #WV014656; and WI #1133309. License number(s) and certifications may be subject to change in accordance with local or state government processes. For the most current listing of license numbers and certifications held by or on behalf of Lowe's Home Centers, LLC and related entities, please visit http://www.lowes.com/licensenumbers.

Price After All DISCOUNTS INSTAlled Price

Total Investment 4795400

47.954.00

IMPORTANT: This is an estimate only. This estimate is subject to change and does not bind you or Lowe's. This estimate is not a contract nor will it modify any future contract you may sign with Lowe's for the installation services. You may accept this proposal only by signing the appropriate Exterior Solutions Installed Sales Contract with Lowe's and making payment according to the terms and conditions therein. (Estimate good for 30 days), installation fees will be and additional charges may be based on total product required to fulfill order (including waste), which exceeds actual area square footage. If you would like to discuss the measurements or would like a copy of this document, please contact the Lowe's Store Associate. Please review your contract carefully for all charges prior to signing.

Back to Quote



LOWE'S HOME CENTERS, LLC #1859 23111 OUTER DRIVE ALLEN PARK, MI 48101-3100 USA (313) 633-2961



Project #:

601456972

Description:

lifestyles

Customer Name:

DAVE MCCALL

Customer Phone:

(734) 377-6528

Customer Address:

535 ARDEN PARK

DETROIT, MI 48202

USA

Line Item Frame Size Product Code Description

Unit Price Quantity Total Price

0001	Manufacturer: Pella (R) Lifestyle Series PSE			
Size = 66 -in W x 68 -in H	Package: No Package			
	Division: Millwork			
	Product: Windows			
	Type: Double Hungs			
	Manufacturer: Pella (R) Lifestyle Series PSE			
	Home Comfort Quote Unit Type: Configure Unit			
	Energy Star (R) Qualified Products Only: Yes - I would			
	like to view only the units that are qualified for Energy			
	Star (R).			
	Energy Star (R) Zone: Northern			
	Hinged Glass Panel Option: Without Hinged Glass Panel			
	Product Family: Full Frame Pella Products			
	Room Location: Living Room			
	Configuration: 2 Wide			
	Actual Frame Width: 66-in	1		
	Actual Frame Height: 68-in			
	Fits Opening Width: 66 3/4-in			
	Fits Opening Height: 68 3/4-in			
	Operation / Venting: Double Hung			
	Venting Height: Equal			
	Unit Type: Complete Unit			
	Exterior Material Type: Clad			
	Wood Type: Pine			
	Actual Base Frame Depth: 5-in			
	Actual Base Wall Depth: 3 11/16-in			
	Exterior Paint Grade: Standard EnduraClad	\$1,510.04	1	\$1,510.04

Exterior Color: Putty
Interior Finish: Unfinished
Glazing Type: Insulated
Glass Strength: Annealed
Insulated Glass Options: Low-E

Low-E Glass Style: NaturalSun Low-E Insulating Glass

Gas Filled: Argon

High Altitude: Non High Altitude

Glazing Lite Thickness: Standard Per Design

Sash Lock: Cam-Action Lock Hardware Finish: Champagne

Limited Opening Hardware: No Limited Opening

Hardware

Sash Lift: Order Sash Lift

Sash Lift Shipping Options: Shipped Separate

Sensor Option: No Integrated Sensor

Screen Option: Full Screen

Screen Color: Putty

Screen Cloth: InView (TM)

Screen Shipping Option: Shipped Separate

Grille Type: Removable Grilles
Actual Grille Bar Profile Width: 3/4-in
Grille Interior Color: Unfinished Wood
Grille Exterior Color: Unfinished Wood

Grille Pattern: Traditional

Upper Grille Division Type: Typical Lower Grille Division Type: Typical

Upper Number Wide: 3 Upper Number High: 3 Lower Number Wide: 3 Lower Number High: 3

Attachment Method: EnduraClad (R) Exterior Trim Installation Method: Full Frame Replacement

Head Exterior Trim: Brickmould Left Jamb Exterior Trim: Brickmould Right Jamb Exterior Trim: Brickmould Actual Sill Exterior Trim: 1/2-in Sill Nose

Attachment Method Application: Factory Applied Exterior Overall Width Including Trim: 68.360000 Exterior Overall Height Including Trim: 70.360000 Actual Jamb Extended Wall Depth: 3 11/16-in Wall Depth Application: Factory Applied

Is This A Remake?: No Lead Time: 24 Days Item Number: 887778

This price reflects a 15% Off Promotion on SOS Pella (R) Windows & Patio Doors - 11/07/19 to 12/04/19

002	Manufacturer: Pella (R) Lifestyle Series PSE		
Size = 21 -in W x 68 -in H	Package: No Package		
	Division: Millwork		
 	Product: Windows		
	Type: Double Hungs		
	Manufacturer: Pella (R) Lifestyle Series PSE		
	Home Comfort Quote Unit Type; Configure Unit		
	Energy Star (R) Qualified Products Only: Yes - I would		
55 25	like to view only the units that are qualified for Energy		
	Star (R).		
	Energy Star (R) Zone: Northern		
	Hinged Glass Panel Option: Without Hinged Glass Panel		
	Product Family: Full Frame Pella Products		
	Room Location: Living Room		
	Configuration: 1 Wide		
	Actual Frame Width: 21-in		
	Actual Frame Height: 68-in		
	Fits Opening Width: 21 3/4-in		
	Fits Opening Height: 68 3/4-in		
	Operation / Venting: Double Hung		
	Venting Height: Equal		
	Unit Type: Complete Unit		
	Exterior Material Type: Clad		
	Wood Type: Pine		
	Actual Base Frame Depth: 5-in		
	Actual Base Wall Depth: 3 11/16-in		
	Exterior Paint Grade: Standard EnduraClad		
	Exterior Color: Putty		
	Interior Finish: Unfinished		
	Glazing Type: Insulated		
	Glass Strength: Annealed		
	Insulated Glass Options: Low-E		
	Low-E Glass Style: NaturalSun Low-E Insulating Glass		
	Gas Filled: Argon		
	High Altitude: Non High Altitude		
	Glazing Lite Thickness: Standard Per Design		
	Sash Lock: Cam-Action Lock		
	Hardware Finish: Champagne		
	Limited Opening Hardware: No Limited Opening		
	Hardware		
	Sash Lift: Order Sash Lift		
	Sash Lift Shipping Options: Shipped Separate		
	Sensor Option: No Integrated Sensor		
	Screen Option: Full Screen		
	Screen Color: Putty		
	Screen Cloth: InView (TM)		
	Screen Shipping Option: Shipped Separate		
	Grille Type: Removable Grilles	\$677.88	2 \$1,355.7

Actual Grille Bar Profile Width: 3/4-in Grille Interior Color: Unfinished Wood Grille Exterior Color: Unfinished Wood Grille Pattern: Traditional Upper Grille Division Type: Typical Lower Grille Division Type: Typical Upper Number Wide: 2 Upper Number High: 3 Lower Number Wide: 2 Lower Number High: 3 Attachment Method: EnduraClad (R) Exterior Trim Installation Method: Full Frame Replacement Head Exterior Trim: Brickmould Left Jamb Exterior Trim: Brickmould Right Jamb Exterior Trim: Brickmould Actual Sill Exterior Trim: 1/2-in Sill Nose Attachment Method Application: Factory Applied Exterior Overall Width Including Trim: 23.360000 Exterior Overall Height Including Trim: 70.360000 Actual Jamb Extended Wall Depth: 3 11/16-in Wall Depth Application: Factory Applied Is This A Remake?: No Lead Time: 24 Days Item Number: 887778 ***This price reflects a 15% Off Promotion on SOS Pella (R) Windows & Patio Doors - 11/07/19 to 12/04/19*** This quote is good 11/07/19 to 12/04/19. 0003 Manufacturer: Pella (R) Lifestyle Series PSE Size = 37-in W x 59-in H Package: No Package Division: Millwork Product: Windows Type: Double Hungs Manufacturer: Pella (R) Lifestyle Series PSE Home Comfort Quote Unit Type: Configure Unit Energy Star (R) Qualified Products Only: Yes - I would like to view only the units that are qualified for Energy Star (R). Energy Star (R) Zone: Northern Hinged Glass Panel Option: Without Hinged Glass Panel Product Family: Full Frame Pella Products Room Location: Living Room Configuration: 1 Wide Actual Frame Width: 37-in Actual Frame Height: 59-in Fits Opening Width: 37 3/4-in Fits Opening Height: 59 3/4-in \$637.17 \$2,548.68 Operation / Venting: Double Hung

Venting Height: Equal Unit Type: Complete Unit Exterior Material Type: Clad

Wood Type: Pine

Actual Base Frame Depth: 5-in Actual Base Wall Depth: 3 11/16-in Exterior Paint Grade: Standard EnduraClad

Exterior Color: Putty
Interior Finish: Unfinished
Glazing Type: Insulated
Glass Strength: Annealed
Insulated Glass Options: Low-E

Low-E Glass Style: NaturalSun Low-E Insulating Glass

Gas Filled: Argon

High Altitude: Non High Altitude

Glazing Lite Thickness: Standard Per Design

Sash Lock: Cam-Action Lock Hardware Finish: Champagne

Limited Opening Hardware: No Limited Opening

Hardware

Sash Lift: Order Sash Lift

Sash Lift Shipping Options: Shipped Separate

Sensor Option: No Integrated Sensor

Screen Option: Full Screen Screen Color: Putty

Screen Cloth: InView (TM)

Screen Shipping Option: Shipped Separate

Grille Type: Removable Grilles
Actual Grille Bar Profile Width: 3/4-in
Grille Interior Color: Unfinished Wood
Grille Exterior Color: Unfinished Wood

Grille Pattern: Traditional

Upper Grille Division Type: Typical Lower Grille Division Type: Typical

Upper Number Wide: 4 Upper Number High: 2 Lower Number Wide: 4 Lower Number High: 2

Attachment Method: EnduraClad (R) Exterior Trim Installation Method: Full Frame Replacement

Head Exterior Trim: Brickmould Left Jamb Exterior Trim: Brickmould Right Jamb Exterior Trim: Brickmould Actual Sill Exterior Trim: 1/2-in Sill Nose

Attachment Method Application: Factory Applied Exterior Overall Width Including Trim: 39.360000 Exterior Overall Height Including Trim: 61.360000 Actual Jamb Extended Wall Depth: 3 11/16-in Wall Depth Application: Factory Applied

	Is This A Remake?: No Lead Time: 24 Days Item Number: 887778		
	This price reflects a 15% Off Promotion on SOS Pella (R) Windows & Patio Doors - 11/07/19 to 12/04/19		
	This quote is good 11/07/19 to 12/04/19.		
0004	Manufacturer: Pella (R) Lifestyle Series PSE		11
Size = 31 1/2-in W x 59-in H	Package: No Package Division: Millwork Product: Windows Type: Double Hungs Manufacturer: Pella (R) Lifestyle Series PSE Home Comfort Quote Unit Type: Configure Unit Energy Star (R) Qualified Products Only: Yes - I would like to view only the units that are qualified for Energy Star (R). Energy Star (R) Zone: Northern Hinged Glass Panel Option: Without Hinged Glass Panel Product Family: Full Frame Pella Products Room Location: top stairs and nook Configuration: 1 Wide Actual Frame Width: 31 1/2-in Actual Frame Height: 59-in Fits Opening Width: 32 1/4-in Fits Opening Height: 59 3/4-in Operation / Venting: Double Hung Venting Height: Equal Unit Type: Complete Unit Exterior Material Type: Clad Wood Type: Pine Actual Base Frame Depth: 3 11/16-in Exterior Paint Grade: Standard EnduraClad Exterior Color: Putty Interior Finish: Unfinished Glazing Type: Insulated Glass Strength: Annealed Insulated Glass Options: Low-E Low-E Glass Style: NaturalSun Low-E Insulating Glass Gas Filled: Argon High Altitude: Non High Altitude Glazing Lite Thickness: Standard Per Design Sash Lock: Cam-Action Lock Hardware Finish: Champagne Limited Opening Hardware: No Limited Opening		
		\$564.60	3 \$1,693.80

Sash Lift: Order Sash Lift Sash Lift Shipping Options: Shipped Separate Sensor Option: No Integrated Sensor Screen Option: Full Screen Screen Color: Putty Screen Cloth: InView (TM) Screen Shipping Option: Shipped Separate Grille Type: Removable Grilles Actual Grille Bar Profile Width: 3/4-in Grille Interior Color: Unfinished Wood Grille Exterior Color: Unfinished Wood Grille Pattern: Traditional Upper Grille Division Type: Typical Lower Grille Division Type: Typical Upper Number Wide: 3 Upper Number High: 2 Lower Number Wide: 3 Lower Number High: 2 Attachment Method: EnduraClad (R) Exterior Trim Installation Method: Full Frame Replacement Head Exterior Trim: Brickmould Left Jamb Exterior Trim: Brickmould Right Jamb Exterior Trim: Brickmould Actual Sill Exterior Trim: 1/2-in Sill Nose Attachment Method Application: Factory Applied Exterior Overall Width Including Trim: 33.860000 Exterior Overall Height Including Trim: 61.360000 Actual Jamb Extended Wall Depth: 3 11/16-in Wall Depth Application: Factory Applied Is This A Remake?: No Lead Time: 24 Days Item Number: 887778 ***This price reflects a 15% Off Promotion on SOS Pella (R) Windows & Patio Doors - 11/07/19 to 12/04/19*** This quote is good 11/07/19 to 12/04/19. 0006 Manufacturer: Pella (R) Lifestyle Series PSE Size = 59-in W x 74-in H Package: No Package Division: Millwork Product: Windows Type: Double Hungs Manufacturer: Pella (R) Lifestyle Series PSE Home Comfort Quote Unit Type: Configure Unit Energy Star (R) Qualified Products Only: Yes - I would like to view only the units that are qualified for Energy Star (R). Energy Star (R) Zone: Northern \$1,536.17 \$1,536.17

Hinged Glass Panel Option: Without Hinged Glass Panel

Product Family: Full Frame Pella Products

Room Location: Kitchen
Configuration: 2 Wide
Actual Frame Width: 59-in
Actual Frame Height: 74-in
Fits Opening Width: 59 3/4-in
Fits Opening Height: 74 3/4-in
Operation / Venting: Double Hung

Venting Height: Equal Unit Type: Complete Unit Exterior Material Type: Clad

Wood Type: Pine

Actual Base Frame Depth: 5-in
Actual Base Wall Depth: 3 11/16-in

Exterior Paint Grade: Standard EnduraClad

Exterior Color: Putty
Interior Finish: Unfinished
Glazing Type: Insulated
Glass Strength: Annealed
Insulated Glass Options: Low-E

Low-E Glass Style: NaturalSun Low-E Insulating Glass

Gas Filled: Argon

High Altitude: Non High Altitude

Glazing Lite Thickness: Standard Per Design

Sash Lock: Cam-Action Lock Hardware Finish: Champagne

Limited Opening Hardware: No Limited Opening

Hardware

Sash Lift: Order Sash Lift

Sash Lift Shipping Options: Shipped Separate

Sensor Option: No Integrated Sensor

Screen Option: Full Screen

Screen Color: Putty

Screen Cloth: InView (TM)

Screen Shipping Option: Shipped Separate

Grille Type: Removable Grilles Actual Grille Bar Profile Width: 3/4-in Grille Interior Color: Unfinished Wood Grille Exterior Color: Unfinished Wood

Grille Pattern: Traditional

Upper Grille Division Type: Typical Lower Grille Division Type: Typical

Upper Number Wide: 3 Upper Number High: 3 Lower Number Wide: 3 Lower Number High: 3

Attachment Method: EnduraClad (R) Exterior Trim Installation Method: Full Frame Replacement

Head Exterior Trim: Brickmould

Left Jamb Exterior Trim: Brickmould Right Jamb Exterior Trim: Brickmould Actual Sill Exterior Trim: 1/2-in Sill Nose Attachment Method Application: Factory Applied Exterior Overall Width Including Trim: 61.360000 Exterior Overall Height Including Trim: 76.360000 Actual Jamb Extended Wall Depth: 3 11/16-in Wall Depth Application: Factory Applied Is This A Remake?: No Lead Time: 24 Days Item Number: 887778 ***This price reflects a 15% Off Promotion on SOS Pella (R) Windows & Patio Doors - 11/07/19 to 12/04/19*** This quote is good 11/07/19 to 12/04/19. 0007 Manufacturer: Pella (R) Lifestyle Series PSE $Size = 71-in W \times 50-in H$ Package: No Package Division: Millwork Product: Windows Type: Double Hungs Manufacturer: Pella (R) Lifestyle Series PSE Home Comfort Quote Unit Type; Configure Unit Energy Star (R) Qualified Products Only: Yes - I would like to view only the units that are qualified for Energy Star (R). Energy Star (R) Zone: Northern Hinged Glass Panel Option: Without Hinged Glass Panel Product Family: Full Frame Pella Products Room Location: Kitchen Configuration: 2 Wide Actual Frame Width: 71-in Actual Frame Height: 50-in Fits Opening Width: 71 3/4-in Fits Opening Height: 50 3/4-in Operation / Venting: Double Hung Venting Height: Equal Unit Type: Complete Unit Exterior Material Type: Clad Wood Type: Pine Actual Base Frame Depth: 5-in Actual Base Wall Depth: 3 11/16-in Exterior Paint Grade: Standard EnduraClad Exterior Color: Putty Interior Finish: Unfinished Glazing Type: Insulated Glass Strength: Annealed Insulated Glass Options: Low-E \$1,307.09 \$1,307.09

Low-E Glass Style: NaturalSun Low-E Insulating Glass Gas Filled: Argon High Altitude: Non High Altitude Glazing Lite Thickness: Standard Per Design Sash Lock: Cam-Action Lock Hardware Finish: Champagne Limited Opening Hardware: No Limited Opening Hardware Sash Lift: Order Sash Lift Sash Lift Shipping Options: Shipped Separate Sensor Option: No Integrated Sensor Screen Option: Full Screen Screen Color: Putty Screen Cloth: InView (TM) Screen Shipping Option: Shipped Separate Grille Type: Removable Grilles Actual Grille Bar Profile Width: 3/4-in Grille Interior Color: Unfinished Wood Grille Exterior Color: Unfinished Wood Grille Pattern: Traditional Upper Grille Division Type: Typical Lower Grille Division Type: Typical Upper Number Wide: 3 Upper Number High: 2 Lower Number Wide: 3 Lower Number High: 2 Attachment Method: EnduraClad (R) Exterior Trim Installation Method; Full Frame Replacement Head Exterior Trim: Brickmould Left Jamb Exterior Trim: Brickmould Right Jamb Exterior Trim: Brickmould Actual Sill Exterior Trim: 1/2-in Sill Nose Attachment Method Application: Factory Applied Exterior Overall Width Including Trim: 73.360000 Exterior Overall Height Including Trim: 52.360000 Actual Jamb Extended Wall Depth: 3 11/16-in Wall Depth Application: Factory Applied Is This A Remake?: No Lead Time: 24 Days Item Number: 887778 ***This price reflects a 15% Off Promotion on SOS Pella (R) Windows & Patio Doors - 11/07/19 to 12/04/19*** This quote is good 11/07/19 to 12/04/19. 8000 Manufacturer: Pella (R) Lifestyle Series PSE Size = 63-in W x 59-in H Package: No Package Division: Millwork \$1,073.73 \$1,073.73

Product: Windows Type: Double Hungs

Manufacturer: Pella (R) Lifestyle Series PSE
Home Comfort Quote Unit Type: Configure Unit
Energy Star (R) Qualified Products Only: Yes - I would
like to view only the units that are qualified for Energy
Star (R).

Energy Star (R) Zone: Northern

Hinged Glass Panel Option: Without Hinged Glass Panel

Product Family: Full Frame Pella Products

Room Location: Kitchen
Configuration: 2 Wide
Actual Frame Width: 63-in
Actual Frame Height: 59-in
Fits Opening Width: 63 3/4-in
Fits Opening Height: 59 3/4-in
Operation / Venting: Double Hung

Venting Height: Equal Unit Type: Complete Unit Exterior Material Type: Clad

Wood Type: Pine

Actual Base Frame Depth; 5-in Actual Base Wall Depth; 3 11/16-in

Exterior Paint Grade: Standard EnduraClad

Exterior Color: Putty
Interior Finish: Unfinished
Glazing Type: Insulated
Glass Strength: Annealed
Insulated Glass Options: Low-E

Low-E Glass Style: NaturalSun Low-E Insulating Glass

Gas Filled: Argon

High Altitude: Non High Altitude

Glazing Lite Thickness: Standard Per Design

Sash Lock: Cam-Action Lock Hardware Finish: Champagne

Limited Opening Hardware: No Limited Opening

Hardware

Sash Lift: Order Sash Lift

Sash Lift Shipping Options: Shipped Separate

Sensor Option: No Integrated Sensor

Screen Option: Full Screen

Screen Color; Putty

Screen Cloth: InView (TM)

Screen Shipping Option: Shipped Separate

Grille Type: Removable Grilles

Actual Grille Bar Profile Width: 3/4-in Grille Interior Color: Unfinished Wood Grille Exterior Color: Unfinished Wood

Grille Pattern: Traditional

Upper Grille Division Type: Typical

Lower Grille Division Type: Typical Upper Number Wide: 3 Upper Number High: 2 Lower Number Wide: 3 Lower Number High: 2 Attachment Method: EnduraClad (R) Exterior Trim Installation Method: Full Frame Replacement Head Exterior Trim: Brickmould Left Jamb Exterior Trim: Brickmould Right Jamb Exterior Trim: Brickmould Actual Sill Exterior Trim: 1/2-in Sill Nose Attachment Method Application: Factory Applied Exterior Overall Width Including Trim: 65.360000 Exterior Overall Height Including Trim: 61.360000 Actual Jamb Extended Wall Depth: 3 11/16-in Wall Depth Application: Factory Applied Is This A Remake?: No Lead Time: 24 Days Item Number: 887778 ***This price reflects a 15% Off Promotion on SOS Pella (R) Windows & Patio Doors - 11/07/19 to 12/04/19*** This quote is good 11/07/19 to 12/04/19. 0009 Manufacturer: Pella (R) Lifestyle Series PSE Size = 37-in W x 59-in H Package: No Package Division: Millwork Product: Windows Type: Double Hungs Manufacturer: Pella (R) Lifestyle Series PSE Home Comfort Quote Unit Type: Configure Unit Energy Star (R) Qualified Products Only: Yes - I would like to view only the units that are qualified for Energy Star (R). Energy Star (R) Zone: Northern Hinged Glass Panel Option: Without Hinged Glass Panel Product Family: Full Frame Pella Products Room Location: powder room Configuration: I Wide Actual Frame Width: 37-in Actual Frame Height: 59-in Fits Opening Width: 37 3/4-in Fits Opening Height: 59 3/4-in Operation / Venting: Double Hung Venting Height: Equal Unit Type: Complete Unit Exterior Material Type: Clad Wood Type: Pine \$637.17 \$637.17 Actual Base Frame Depth: 5-in Actual Base Wall Depth: 3 11/16-in Exterior Paint Grade: Standard EnduraClad

Exterior Color: Putty
Interior Finish: Unfinished
Glazing Type: Insulated
Glass Strength: Annealed
Insulated Glass Options: Low-E

Low-E Glass Style: NaturalSun Low-E Insulating Glass

Gas Filled: Argon

High Altitude: Non High Altitude

Glazing Lite Thickness: Standard Per Design

Sash Lock: Cam-Action Lock Hardware Finish: Champagne

Limited Opening Hardware: No Limited Opening

Hardware

Sash Lift: Order Sash Lift

Sash Lift Shipping Options: Shipped Separate

Sensor Option: No Integrated Sensor

Screen Option: Full Screen

Screen Color: Putty

Screen Cloth: InView (TM)

Screen Shipping Option: Shipped Separate

Grille Type: Removable Grilles
Actual Grille Bar Profile Width: 3/4-in
Grille Interior Color: Unfinished Wood
Grille Exterior Color: Unfinished Wood

Grille Pattern: Traditional

Upper Grille Division Type: Typical Lower Grille Division Type: Typical

Upper Number Wide: 4 Upper Number High: 2 Lower Number Wide: 4 Lower Number High: 2

Attachment Method: EnduraClad (R) Exterior Trim Installation Method: Full Frame Replacement

Head Exterior Trim: Brickmould Left Jamb Exterior Trim: Brickmould Right Jamb Exterior Trim: Brickmould Actual Sill Exterior Trim: 1/2-in Sill Nose

Attachment Method Application: Factory Applied Exterior Overall Width Including Trim: 39.360000 Exterior Overall Height Including Trim: 61.360000 Actual Jamb Extended Wall Depth: 3 11/16-in Wall Depth Application: Factory Applied

Is This A Remake?: No Lead Time: 24 Days Item Number: 887778

	This price reflects a 15% Off Promotion on SOS Pella (R) Windows & Patio Doors - 11/07/19 to 12/04/19	
	This quote is good 11/07/19 to 12/04/19.	
0010	Manufacturer: Pella (R) Lifestyle Series PSE	
Size = 59-in W x 59-in H	Package: No Package Division: Millwork Product: Windows Type: Double Hungs Manufacturer: Pella (R) Lifestyle Series PSE Home Comfort Quote Unit Type: Configure Unit Energy Star (R) Qualified Products Only: Yes - I would like to view only the units that are qualified for Energy Star (R). Energy Star (R) Zone: Northern Hinged Glass Panel Option: Without Hinged Glass Panel Product Family: Full Frame Pella Products Room Location: nook Configuration: 2 Wide Actual Frame Width: 59-in Fits Opening Width: 59 in Fits Opening Width: 59 3/4-in Operation / Venting: Double Hung Venting Height: Equal Unit Type: Complete Unit Exterior Material Type: Clad Wood Type: Pine Actual Base Frame Depth: 5-in Actual Base Wall Depth: 3 11/16-in Exterior Paint Grade: Standard EnduraClad Exterior Color: Putty Interior Finish: Unfinished Glazing Type: Insulated Glass Strength: Annealed Insulated Glass Options: Low-E Low-E Glass Style: NaturalSun Low-E Insulating Glass Gas Filled: Argon High Altitude: Non High Altitude Glazing Lite Thickness: Standard Per Design Sash Lock: Cam-Action Lock Hardware Finish: Champagne Limited Opening Hardware: No Limited Opening Hardware Sash Lift: Order Sash Lift Sash Lift: Order Sash Lift Sash Lift: Shipping Options: Shipped Separate Sensor Option: No Integrated Sensor Screen Option: Full Screen Screen Color: Putty	\$1,049.64 2 \$2,099.28

Screen Cloth: InView (TM) Screen Shipping Option: Shipped Separate Grille Type: Removable Grilles Actual Grille Bar Profile Width: 3/4-in Grille Interior Color: Unfinished Wood Grille Exterior Color: Unfinished Wood Grille Pattern: Traditional Upper Grille Division Type: Typical Lower Grille Division Type: Typical Upper Number Wide: 3 Upper Number High: 2 Lower Number Wide: 3 Lower Number High: 2 Attachment Method: EnduraClad (R) Exterior Trim Installation Method: Full Frame Replacement Head Exterior Trim: Brickmould Left Jamb Exterior Trim: Brickmould Right Jamb Exterior Trim: Brickmould Actual Sill Exterior Trim: 1/2-in Sill Nose Attachment Method Application: Factory Applied Exterior Overall Width Including Trim: 61.360000 Exterior Overall Height Including Trim: 61.360000 Actual Jamb Extended Wall Depth: 3 11/16-in Wall Depth Application: Factory Applied Is This A Remake?: No Lead Time: 24 Days Item Number: 887778 ***This price reflects a 15% Off Promotion on SOS Pella (R) Windows & Patio Doors - 11/07/19 to 12/04/19*** This quote is good 11/07/19 to 12/04/19. 0011 Manufacturer: Pella (R) Lifestyle Series PSE Size = 47-in W x 29-in H Package: No Package Division: Millwork Product: Windows Type: Picture Manufacturer: Pella (R) Lifestyle Series PSE Energy Star (R) Qualified Products Only: Yes - I would like to view only the units that are qualified for Energy Star (R). Energy Star (R) Zone: Northern Hinged Glass Panel Option: Without Hinged Glass Panel Room Location: stairs Shape: Rectangle Configuration: 1 Wide Actual Frame Width: 47-in Actual Frame Height: 29-in \$535.24 \$535.24

Fits Opening Width: 47 3/4-in Fits Opening Height: 29 3/4-in Operation / Venting: Fixed Frame Unit Type: Complete Unit Exterior Material Type: Clad Wood Type: Pine Actual Base Frame Depth: 5-in Actual Base Wall Depth: 3 11/16-in Exterior Paint Grade: Standard EnduraClad Exterior Color: Putty Interior Finish: Unfinished Glazing Type: Insulated Glass Strength: Annealed Insulated Glass Options: Low-E Low-E Glass Style: NaturalSun Low-E Insulating Glass Gas Filled: Argon High Altitude: Non High Altitude Glazing Lite Thickness: Standard Per Design Grille Type: Removable Grilles Actual Grille Bar Profile Width: 3/4-in Grille Interior Color: Unfinished Wood Grille Exterior Color: Unfinished Wood Grille Pattern: Traditional Grille Division Type: Typical Number Wide: 4 Number High: 3 Attachment Method: EnduraClad (R) Exterior Trim Installation Method: Full Frame Replacement Head Exterior Trim: Brickmould Left Jamb Exterior Trim: Brickmould Right Jamb Exterior Trim: Brickmould Actual Sill Exterior Trim: 1/2-in Sill Nose Attachment Method Application: Factory Applied Exterior Overall Width Including Trim: 49,360000 Exterior Overall Height Including Trim: 31.360000 Actual Jamb Extended Wall Depth: 3 11/16-in Wall Depth Application: Factory Applied Is This A Remake?: No Lead Time: 24 Days Item Number: 887778 ***This price reflects a 15% Off Promotion on SOS Pella (R) Windows & Patio Doors - 11/07/19 to 12/04/19*** This quote is good 11/07/19 to 12/04/19. Manufacturer: Pella (R) Lifestyle Series PSE Size = 41 1/2-in W x 59-in Package: No Package H Division: Millwork \$666.56 \$666.56

Product: Windows Type: Double Hungs

Manufacturer: Pella (R) Lifestyle Series PSE
Home Comfort Quote Unit Type; Configure Unit
Energy Star (R) Qualified Products Only: Yes - I would
like to view only the units that are qualified for Energy
Star (R).

Energy Star (R) Zone: Northern

Hinged Glass Panel Option: Without Hinged Glass Panel

Product Family: Full Frame Pella Products

Room Location: stairs
Configuration: 1 Wide
Actual Frame Width: 41 1/2-in
Actual Frame Height: 59-in
Fits Opening Width: 42 1/4-in
Fits Opening Height: 59 3/4-in

Operation / Venting: Double Hung Venting Height: Equal

Unit Type: Complete Unit Exterior Material Type: Clad

Wood Type: Pine

Actual Base Frame Depth: 5-in Actual Base Wall Depth: 3 11/16-in

Exterior Paint Grade: Standard EnduraClad

Exterior Color: Putty
Interior Finish: Unfinished
Glazing Type: Insulated
Glass Strength: Annealed
Insulated Glass Options: Low-E

Low-E Glass Style: NaturalSun Low-E Insulating Glass

Gas Filled: Argon

High Altitude: Non High Altitude

Glazing Lite Thickness: Standard Per Design

Sash Lock: Cam-Action Lock Hardware Finish: Champagne

Limited Opening Hardware: No Limited Opening

Hardware

Sash Lift: Order Sash Lift

Sash Lift Shipping Options: Shipped Separate

Sensor Option: No Integrated Sensor

Screen Option: Full Screen Screen Color: Putty

Screen Cloth: InView (TM)

Screen Shipping Option: Shipped Separate

Grille Type: Removable Grilles

Actual Grille Bar Profile Width: 3/4-in Grille Interior Color: Unfinished Wood Grille Exterior Color: Unfinished Wood

Grille Pattern: Traditional

Upper Grille Division Type: Typical

Lower Grille Division Type: Typical Upper Number Wide: 4 Upper Number High: 2 Lower Number Wide: 4 Lower Number High: 2 Attachment Method: EnduraClad (R) Exterior Trim Installation Method: Full Frame Replacement Head Exterior Trim: Brickmould Left Jamb Exterior Trim: Brickmould Right Jamb Exterior Trim: Brickmould Actual Sill Exterior Trim: 1/2-in Sill Nose Attachment Method Application: Factory Applied Exterior Overall Width Including Trim: 43.860000 Exterior Overall Height Including Trim: 61.360000 Actual Jamb Extended Wall Depth: 3 11/16-in Wall Depth Application: Factory Applied Is This A Remake?: No Lead Time: 24 Days Item Number: 887778 ***This price reflects a 15% Off Promotion on SOS Pella (R) Windows & Patio Doors - 11/07/19 to 12/04/19*** This quote is good 11/07/19 to 12/04/19. 0013 Manufacturer: Pella (R) Lifestyle Series PSE Size = 33-in W x 55-in H Package: No Package Division: Millwork Product: Windows Type: Double Hungs Manufacturer: Pella (R) Lifestyle Series PSE Home Comfort Quote Unit Type: Configure Unit Energy Star (R) Qualified Products Only: Yes - I would like to view only the units that are qualified for Energy Star (R). Energy Star (R) Zone: Northern Hinged Glass Panel Option: Without Hinged Glass Panel Product Family: Full Frame Pella Products Room Location: Master Bedroom Configuration: 1 Wide Actual Frame Width: 33-in Actual Frame Height: 55-in Fits Opening Width: 33 3/4-in Fits Opening Height: 55 3/4-in Operation / Venting: Double Hung Venting Height: Equal Unit Type: Complete Unit Exterior Material Type: Clad Wood Type: Pine \$671.87 \$2,015.61 Actual Base Frame Depth: 5-in Actual Base Wall Depth: 3 11/16-in Exterior Paint Grade: Standard EnduraClad

Exterior Color: Putty
Interior Finish: Unfinished
Glazing Type: Insulated
Glass Strength: Annealed
Insulated Glass Options: Low-E

Low-E Glass Style: NaturalSun Low-E Insulating Glass

Gas Filled: Argon

High Altitude: Non High Altitude

Glazing Lite Thickness: Standard Per Design

Sash Lock: Cam-Action Lock Hardware Finish: Champagne

Limited Opening Hardware: No Limited Opening

Hardware

Sash Lift: Order Sash Lift

Sash Lift Shipping Options: Shipped Separate

Sensor Option: No Integrated Sensor

Screen Option: Full Screen Screen Color: Putty

Screen Cloth: InView (TM)

Screen Shipping Option: Shipped Separate

Grille Type: Removable Grilles
Actual Grille Bar Profile Width: 3/4-in
Grille Interior Color: Unfinished Wood
Grille Exterior Color: Unfinished Wood

Grille Pattern: Traditional

Upper Grille Division Type: Typical Lower Grille Division Type: Typical

Upper Number Wide: 3 Upper Number High: 2 Lower Number Wide: 3 Lower Number High: 2

Attachment Method: EnduraClad (R) Exterior Trim Installation Method: Full Frame Replacement

Head Exterior Trim: Brickmould Left Jamb Exterior Trim: Brickmould Right Jamb Exterior Trim: Brickmould Actual Sill Exterior Trim: 1/2-in Sill Nose

Attachment Method Application: Factory Applied Exterior Overall Width Including Trim: 35.360000 Exterior Overall Height Including Trim: 57.360000 Actual Jamb Extended Wall Depth: 3 11/16-in Wall Depth Application: Factory Applied

Is This A Remake?: No Lead Time: 24 Days Item Number: 887778

	This price reflects a 15% Off Promotion on SOS Pella (R) Windows & Patio Doors - 11/07/19 to 12/04/19 This quote is good 11/07/19 to 12/04/19.		
0014	Manufacturer: Pella (R) Lifestyle Series PSE		
0014 Size = 66-in W x 55-in H	Package: No Package Division: Millwork Product: Windows Type: Double Hungs Manufacturer: Pella (R) Lifestyle Series PSE Home Comfort Quote Unit Type: Configure Unit Energy Star (R) Qualified Products Only: Yes - I would like to view only the units that are qualified for Energy Star (R). Energy Star (R) Zone: Northern Hinged Glass Panel Option: Without Hinged Glass Panel Product Family: Full Frame Pella Products Room Location: Master Bedroom Configuration: 2 Wide Actual Frame Width: 66-in Actual Frame Height: 55-in Fits Opening Width: 66 3/4-in Fits Opening Height: 55 3/4-in Operation / Venting: Double Hung Venting Height: Equal Unit Type: Complete Unit Exterior Material Type: Clad Wood Type: Pine Actual Base Frame Depth: 5-in Actual Base Wall Depth: 3 11/16-in Exterior Paint Grade: Standard EnduraClad Exterior Color: Putty Interior Finish: Unfinished Glazing Type: Insulated Glass Strength: Annealed Insulated Glass Options: Low-E Low-E Glass Style: NaturalSun Low-E Insulating Glass Gas Filled: Argon High Altitude: Non High Altitude Glazing Lite Thickness: Standard Per Design Sash Lock: Cam-Action Lock Hardware Finish: Champagne Limited Opening Hardware: No Limited Opening Hardware Sash Lift: Order Sash Lift Sash Lift Shipping Options: Shipped Separate Sensor Option: No Integrated Sensor Screen Option: Full Screen		
	Screen Color: Putty	\$1,293.98	2 \$2,587.9

Screen Cloth: InView (TM)

Screen Shipping Option: Shipped Separate

Grille Type: Removable Grilles

Actual Grille Bar Profile Width: 3/4-in Grille Interior Color: Unfinished Wood Grille Exterior Color: Unfinished Wood

Grille Pattern: Traditional

Upper Grille Division Type: Typical Lower Grille Division Type: Typical

Upper Number Wide: 3 Upper Number High: 2 Lower Number Wide: 3 Lower Number High: 2

Attachment Method: EnduraClad (R) Exterior Trim Installation Method: Full Frame Replacement

Head Exterior Trim: Brickmould Left Jamb Exterior Trim: Brickmould Right Jamb Exterior Trim: Brickmould Actual Sill Exterior Trim: 1/2-in Sill Nose

Attachment Method Application: Factory Applied Exterior Overall Width Including Trim: 68.360000 Exterior Overall Height Including Trim: 57.360000 Actual Jamb Extended Wall Depth: 3 11/16-in Wall Depth Application: Factory Applied

Is This A Remake?: No Lead Time: 24 Days Item Number: 887778

This price reflects a 15% Off Promotion on SOS Pella (R) Windows & Patio Doors - 11/07/19 to 12/04/19


This quote is good 11/07/19 to 12/04/19.

0015

Manufacturer: Pella (R) Lifestyle Series PSE

Size = 88 1/2-in W x 61 1/2-Package: No Package

in H



Package: No Package Division: Millwork Product: Windows Type: Double Hungs

Manufacturer: Pella (R) Lifestyle Series PSE
Home Comfort Quote Unit Type: Configure Unit
Energy Star (R) Qualified Products Only: Yes - I would
like to view only the units that are qualified for Energy
Star (R).

Energy Star (R) Zone: Northern

Hinged Glass Panel Option: Without Hinged Glass Panel

Product Family: Full Frame Pella Products

Room Location: Bedroom 1 Configuration: 3 Wide Actual Frame Width: 88 1/2-in

\$1,591.64

\$1,591.64

Actual Frame Height: 61 1/2-in Fits Opening Width: 89 1/4-in Fits Opening Height: 62 1/4-in Operation / Venting: Double Hung

Venting Height: Equal Unit Type: Complete Unit Exterior Material Type: Clad

Wood Type: Pine

Actual Base Frame Depth: 5-in Actual Base Wall Depth: 3 11/16-in

Exterior Paint Grade: Standard EnduraClad

Exterior Color: Putty
Interior Finish: Unfinished
Glazing Type: Insulated
Glass Strength: Annealed
Insulated Glass Options: Low-E

Low-E Glass Style: NaturalSun Low-E Insulating Glass

Gas Filled: Argon

High Altitude: Non High Altitude

Glazing Lite Thickness: Standard Per Design

Sash Lock: Cam-Action Lock Hardware Finish: Champagne

Limited Opening Hardware: No Limited Opening

Hardware

Sash Lift: Order Sash Lift

Sash Lift Shipping Options: Shipped Separate

Sensor Option: No Integrated Sensor

Screen Option: Full Screen

Screen Color: Putty

Screen Cloth: InView (TM)

Screen Shipping Option: Shipped Separate

Grille Type: Removable Grilles
Actual Grille Bar Profile Width: 3/4-in
Grille Interior Color: Unfinished Wood
Grille Exterior Color: Unfinished Wood

Grille Pattern: Traditional

Upper Grille Division Type: Typical Lower Grille Division Type: Typical

Upper Number Wide: 3 Upper Number High: 2 Lower Number Wide: 3 Lower Number High: 2

Attachment Method: EnduraClad (R) Exterior Trim Installation Method: Full Frame Replacement

Head Exterior Trim: Brickmould
Left Jamb Exterior Trim: Brickmould
Right Jamb Exterior Trim: Brickmould
Actual Sill Exterior Trim: 1/2-in Sill Nose
Attachment Method Application: Factory Applied
Exterior Overall Width Including Trim: 90.860000

Exterior Overall Height Including Trim: 63.860000 Actual Jamb Extended Wall Depth: 3 11/16-in Wall Depth Application: Factory Applied Is This A Remake?: No Lead Time: 24 Days Item Number: 887778 ***This price reflects a 15% Off Promotion on SOS Pella (R) Windows & Patio Doors - 11/07/19 to 12/04/19*** This quote is good 11/07/19 to 12/04/19. 0016 Manufacturer: Pella (R) Lifestyle Series PSE Size = 34-in W x 52-in H Package: No Package Division: Millwork Product: Windows Type: Double Hungs Manufacturer: Pella (R) Lifestyle Series PSE Home Comfort Quote Unit Type: Configure Unit Energy Star (R) Qualified Products Only: Yes - I would like to view only the units that are qualified for Energy Star (R). Energy Star (R) Zone: Northern Hinged Glass Panel Option: Without Hinged Glass Panel Product Family: Full Frame Pella Products Room Location: Bedroom 1 Configuration: 1 Wide Actual Frame Width: 34-in Actual Frame Height: 52-in Fits Opening Width: 34 3/4-in Fits Opening Height: 52 3/4-in Operation / Venting: Double Hung Venting Height: Equal Unit Type: Complete Unit Exterior Material Type: Clad Wood Type: Pine Actual Base Frame Depth: 5-in Actual Base Wall Depth: 3 11/16-in Exterior Paint Grade: Standard EnduraClad Exterior Color: Putty Interior Finish: Unfinished Glazing Type: Insulated Glass Strength: Annealed Insulated Glass Options: Low-E Low-E Glass Style: NaturalSun Low-E Insulating Glass Gas Filled: Argon High Altitude: Non High Altitude Glazing Lite Thickness: Standard Per Design Sash Lock: Cam-Action Lock \$675.57 \$675.57

Hardware Finish: Champagne Limited Opening Hardware: No Limited Opening Hardware Sash Lift: Order Sash Lift Sash Lift Shipping Options: Shipped Separate Sensor Option: No Integrated Sensor Screen Option: Full Screen Screen Color: Putty Screen Cloth: InView (TM) Screen Shipping Option: Shipped Separate Grille Type: Removable Grilles Actual Grille Bar Profile Width: 3/4-in Grille Interior Color: Unfinished Wood Grille Exterior Color: Unfinished Wood Grille Pattern: Traditional Upper Grille Division Type: Typical Lower Grille Division Type: Typical Upper Number Wide: 3 Upper Number High: 2 Lower Number Wide: 3 Lower Number High: 2 Attachment Method: EnduraClad (R) Exterior Trim Installation Method: Full Frame Replacement Head Exterior Trim: Brickmould Left Jamb Exterior Trim: Brickmould Right Jamb Exterior Trim: Brickmould Actual Sill Exterior Trim: 1/2-in Sill Nose Attachment Method Application: Factory Applied Exterior Overall Width Including Trim: 36.360000 Exterior Overall Height Including Trim: 54.360000 Actual Jamb Extended Wall Depth: 3 11/16-in Wall Depth Application: Factory Applied Is This A Remake?: No Lead Time: 24 Days Item Number: 887778 ***This price reflects a 15% Off Promotion on SOS Pella (R) Windows & Patio Doors - 11/07/19 to 12/04/19*** This quote is good 11/07/19 to 12/04/19. 0017 Manufacturer: Pella (R) Lifestyle Series PSE Size = 79-in W x 55-in H Package: No Package Division: Millwork Product: Windows Type: Double Hungs Manufacturer: Pella (R) Lifestyle Series PSE Home Comfort Quote Unit Type: Configure Unit Energy Star (R) Qualified Products Only: Yes - I would \$1,460.36 \$1,460.36

+	+	-	+

like to view only the units that are qualified for Energy

Star (R).

Energy Star (R) Zone: Northern

Hinged Glass Panel Option: Without Hinged Glass Panel

Product Family: Full Frame Pella Products

Room Location: Bedroom 2 Configuration: 2 Wide Actual Frame Width: 79-in Actual Frame Height: 55-in Fits Opening Width: 79 3/4-in Fits Opening Height: 55 3/4-in Operation / Venting: Double Hung

Venting Height: Equal Unit Type: Complete Unit Exterior Material Type: Clad

Wood Type: Pine

Actual Base Frame Depth: 5-in
Actual Base Wall Depth: 3 11/16-in
Exterior Paint Grade: Standard EnduraClad

Exterior Color: Putty
Interior Finish: Unfinished
Glazing Type: Insulated
Glass Strength: Annealed
Insulated Glass Options: Low-E

Low-E Glass Style: NaturalSun Low-E Insulating Glass

Gas Filled: Argon

High Altitude: Non High Altitude

Glazing Lite Thickness: Standard Per Design

Sash Lock: Cam-Action Lock Hardware Finish: Champagne

Limited Opening Hardware: No Limited Opening

Hardware

Sash Lift: Order Sash Lift

Sash Lift Shipping Options: Shipped Separate

Sensor Option: No Integrated Sensor

Screen Option: Full Screen

Screen Color: Putty

Screen Cloth: InView (TM)

Screen Shipping Option: Shipped Separate

Grille Type: Removable Grilles
Actual Grille Bar Profile Width: 3/4-in
Grille Interior Color: Unfinished Wood
Grille Exterior Color: Unfinished Wood

Grille Pattern: Traditional

Upper Grille Division Type: Typical Lower Grille Division Type: Typical

Upper Number Wide: 4 Upper Number High: 2 Lower Number Wide: 4 Lower Number High: 2

Attachment Method: EnduraClad (R) Exterior Trim Installation Method: Full Frame Replacement Head Exterior Trim; Brickmould Left Jamb Exterior Trim: Brickmould Right Jamb Exterior Trim: Brickmould Actual Sill Exterior Trim: 1/2-in Sill Nose Attachment Method Application: Factory Applied Exterior Overall Width Including Trim: 81.360000 Exterior Overall Height Including Trim: 57.360000 Actual Jamb Extended Wall Depth: 3 11/16-in Wall Depth Application: Factory Applied Is This A Remake?: No Lead Time: 24 Days Item Number: 887778 ***This price reflects a 15% Off Promotion on SOS Pella (R) Windows & Patio Doors - 11/07/19 to 12/04/19*** This quote is good 11/07/19 to 12/04/19. 0018 Manufacturer: Pella (R) Lifestyle Series PSE Size = $31 \frac{1}{2}$ -in W x 55-in Package: No Package Division: Millwork Product: Windows Type: Double Hungs Manufacturer: Pella (R) Lifestyle Series PSE Home Comfort Quote Unit Type: Configure Unit Energy Star (R) Qualified Products Only: Yes - I would like to view only the units that are qualified for Energy Star (R). Energy Star (R) Zone; Northern Hinged Glass Panel Option: Without Hinged Glass Panel Product Family: Full Frame Pella Products Room Location: Bedroom 2 Configuration: 1 Wide Actual Frame Width: 31 1/2-in Actual Frame Height: 55-in Fits Opening Width: 32 1/4-in Fits Opening Height: 55 3/4-in Operation / Venting: Double Hung Venting Height: Equal Unit Type: Complete Unit Exterior Material Type: Clad Wood Type: Pine Actual Base Frame Depth: 5-in Actual Base Wall Depth: 3 11/16-in Exterior Paint Grade: Standard EnduraClad Exterior Color: Putty Interior Finish: Unfinished \$665.13 \$665.13 Glazing Type: Insulated Glass Strength: Annealed Insulated Glass Options: Low-E

Low-E Glass Style: NaturalSun Low-E Insulating Glass

Gas Filled: Argon

High Altitude: Non High Altitude

Glazing Lite Thickness: Standard Per Design

Sash Lock: Cam-Action Lock Hardware Finish: Champagne

Limited Opening Hardware: No Limited Opening

Hardware

Sash Lift: Order Sash Lift

Sash Lift Shipping Options: Shipped Separate

Sensor Option: No Integrated Sensor

Screen Option: Full Screen Screen Color: Putty

Screen Cloth: InView (TM)

Screen Shipping Option: Shipped Separate

Grille Type: Removable Grilles

Actual Grille Bar Profile Width: 3/4-in Grille Interior Color: Unfinished Wood Grille Exterior Color: Unfinished Wood

Grille Pattern: Traditional

Upper Grille Division Type: Typical Lower Grille Division Type: Typical

Upper Number Wide: 3 Upper Number High: 2 Lower Number Wide: 3 Lower Number High: 2

Attachment Method: EnduraClad (R) Exterior Trim Installation Method: Full Frame Replacement

Head Exterior Trim: Brickmould Left Jamb Exterior Trim: Brickmould Right Jamb Exterior Trim: Brickmould Actual Sill Exterior Trim: 1/2-in Sill Nose

Attachment Method Application: Factory Applied Exterior Overall Width Including Trim: 33.860000 Exterior Overall Height Including Trim: 57.360000 Actual Jamb Extended Wall Depth: 3 11/16-in Wall Depth Application: Factory Applied

Is This A Remake?: No Lead Time: 24 Days Item Number: 887778

This price reflects a 15% Off Promotion on SOS Pella (R) Windows & Patio Doors - 11/07/19 to 12/04/19

This quote is good 11/07/19 to 12/04/19.

0019	Manufacturer: Pella (R) Lifestyle Series PSE	
Size = 36 -in W x 55 -in H	Package: No Package	
	Division: Millwork	
	Product: Windows	
	Type: Double Hungs	
	Manufacturer: Pella (R) Lifestyle Series PSE	
	Home Comfort Quote Unit Type: Configure Unit	
	Energy Star (R) Qualified Products Only: Yes - I would	
	like to view only the units that are qualified for Energy	
	Star (R).	
	Energy Star (R) Zone: Northern	
	Hinged Glass Panel Option: Without Hinged Glass Panel	
	Product Family: Full Frame Pella Products	
	Room Location: Bedroom 3	
	Configuration: 1 Wide	
	Actual Frame Width: 36-in	
	Actual Frame Height: 55-in	
	Fits Opening Width: 36 3/4-in	
	Fits Opening Height: 55 3/4-in	
	Operation / Venting: Double Hung	
	Venting Height: Equal	
	Unit Type: Complete Unit	
	Exterior Material Type: Clad	
	Wood Type: Pine	
	Actual Base Frame Depth: 5-in	
	Actual Base Wall Depth: 3 11/16-in	
	Exterior Paint Grade: Standard EnduraClad	
	Exterior Color: Putty	
	Interior Finish: Unfinished	
	Glazing Type: Insulated	
	Glass Strength: Annealed	
	Insulated Glass Options: Low-E	
	Low-E Glass Style: NaturalSun Low-E Insulating Glass	
	Gas Filled: Argon	
	High Altitude: Non High Altitude	
	Glazing Lite Thickness: Standard Per Design	
	Sash Lock: Cam-Action Lock	
	Hardware Finish: Champagne	
	Limited Opening Hardware: No Limited Opening	
	Hardware	
	Sash Lift: Order Sash Lift	
	Sash Lift Shipping Options: Shipped Separate	
	Sensor Option: No Integrated Sensor	
	Screen Option: Full Screen	
	Screen Color: Putty	19
	Screen Cloth: InView (TM)	
	Screen Shipping Option: Shipped Separate	
	Grille Type: Removable Grilles	
	Actual Grille Bar Profile Width: 3/4-in	
	Grille Interior Color: Unfinished Wood	\$705.67 2 \$1.411.34

Grille Exterior Color: Unfinished Wood Grille Pattern: Traditional Upper Grille Division Type: Typical Lower Grille Division Type: Typical Upper Number Wide: 3 Upper Number High: 2 Lower Number Wide: 3 Lower Number High: 2 Attachment Method; EnduraClad (R) Exterior Trim Installation Method: Full Frame Replacement Head Exterior Trim: Brickmould Left Jamb Exterior Trim: Brickmould Right Jamb Exterior Trim: Brickmould Actual Sill Exterior Trim: 1/2-in Sill Nose Attachment Method Application: Factory Applied Exterior Overall Width Including Trim: 38.360000 Exterior Overall Height Including Trim: 57,360000 Actual Jamb Extended Wall Depth: 3 11/16-in Wall Depth Application: Factory Applied Is This A Remake?: No Lead Time: 24 Days Item Number: 887778 ***This price reflects a 15% Off Promotion on SOS Pella (R) Windows & Patio Doors - 11/07/19 to 12/04/19*** This quote is good 11/07/19 to 12/04/19. 0020 Manufacturer: Pella (R) Lifestyle Series PSE Size = $27 \frac{1}{2} - in W \times 55 - in$ Package: No Package Division: Millwork Product: Windows Type: Double Hungs Manufacturer: Pella (R) Lifestyle Series PSE Home Comfort Quote Unit Type: Configure Unit Energy Star (R) Qualified Products Only: Yes - I would like to view only the units that are qualified for Energy Star (R). Energy Star (R) Zone: Northern Hinged Glass Panel Option: Without Hinged Glass Panel Product Family: Full Frame Pella Products Room Location: laundry Configuration: 1 Wide Actual Frame Width: 27 1/2-in Actual Frame Height: 55-in Fits Opening Width: 28 1/4-in Fits Opening Height: 55 3/4-in Operation / Venting: Double Hung Venting Height: Equal \$641.06 \$641.06 Unit Type: Complete Unit Exterior Material Type: Clad

Wood Type: Pine

Actual Base Frame Depth: 5-in Actual Base Wall Depth: 3 11/16-in Exterior Paint Grade: Standard EnduraClad

Exterior Color: Putty
Interior Finish: Unfinished
Glazing Type: Insulated
Glass Strength: Annealed
Insulated Glass Options: Low-E

Low-E Glass Style: NaturalSun Low-E Insulating Glass

Gas Filled: Argon

High Altitude: Non High Altitude

Glazing Lite Thickness: Standard Per Design

Sash Lock: Cam-Action Lock Hardware Finish: Champagne

Limited Opening Hardware: No Limited Opening

Hardware

Sash Lift: Order Sash Lift

Sash Lift Shipping Options: Shipped Separate

Sensor Option: No Integrated Sensor

Screen Option: Full Screen

Screen Color: Putty

Screen Cloth: InView (TM)

Screen Shipping Option: Shipped Separate

Grille Type: Removable Grilles Actual Grille Bar Profile Width: 3/4-in Grille Interior Color: Unfinished Wood Grille Exterior Color: Unfinished Wood

Grille Pattern: Traditional

Upper Grille Division Type: Typical Lower Grille Division Type: Typical

Upper Number Wide: 3 Upper Number High: 2 Lower Number Wide: 3 Lower Number High: 2

Attachment Method: EnduraClad (R) Exterior Trim Installation Method: Full Frame Replacement

Head Exterior Trim: Brickmould Left Jamb Exterior Trim: Brickmould Right Jamb Exterior Trim: Brickmould Actual Sill Exterior Trim: 1/2-in Sill Nose

Attachment Method Application: Factory Applied Exterior Overall Width Including Trim: 29.860000 Exterior Overall Height Including Trim: 57.360000 Actual Jamb Extended Wall Depth: 3 11/16-in Wall Depth Application: Factory Applied

Is This A Remake?: No Lead Time: 24 Days

	Item Number: 887778			
	This price reflects a 15% Off Promotion on SOS Pella (R) Windows & Patio Doors - 11/07/19 to 12/04/19 This quote is good 11/07/19 to 12/04/19.			
0021			-	
0021 Size = 25-in W x 55-in H	Manufacturer: Pella (R) Lifestyle Series PSE Package: No Package Division: Millwork Product: Windows Type: Double Hungs Manufacturer: Pella (R) Lifestyle Series PSE Home Comfort Quote Unit Type: Configure Unit Energy Star (R) Qualified Products Only: Yes - I would like to view only the units that are qualified for Energy Star (R). Energy Star (R) Zone: Northern Hinged Glass Panel Option: Without Hinged Glass Panel Product Family: Full Frame Pella Products Room Location: I wide Actual Frame Width: 25-in Actual Frame Width: 25-in Actual Frame Height: 55-in Fits Opening Width: 25 3/4-in Operation / Venting: Double Hung Venting Height: Equal Unit Type: Complete Unit Exterior Material Type: Clad Wood Type: Pine Actual Base Frame Depth: 5-in Actual Base Wall Depth: 3 11/16-in Exterior Paint Grade: Standard EnduraClad Exterior Color: Putty Interior Finish: Unfinished Glazing Type: Insulated Glass Strength: Annealed Insulated Glass Options; Low-E Low-E Glass Style: NaturalSun Low-E Insulating Glass Gas Filled: Argon High Altitude: Non High Altitude Glazing Lite Thickness: Standard Per Design			
	Sash Lock: Cam-Action Lock Hardware Finish: Champagne Limited Opening Hardware: No Limited Opening Hardware Sash Lift: Order Sash Lift Sash Lift Shipping Options: Shipped Separate	\$597.68		\$1,793.04

Sensor Option: No Integrated Sensor Screen Option: Full Screen Screen Color: Putty Screen Cloth: InView (TM) Screen Shipping Option: Shipped Separate Grille Type: Removable Grilles Actual Grille Bar Profile Width: 3/4-in Grille Interior Color: Unfinished Wood Grille Exterior Color: Unfinished Wood Grille Pattern: Traditional Upper Grille Division Type: Typical Lower Grille Division Type: Typical Upper Number Wide: 2 Upper Number High: 2 Lower Number Wide: 2 Lower Number High: 2 Attachment Method: EnduraClad (R) Exterior Trim Installation Method: Full Frame Replacement Head Exterior Trim: Brickmould Left Jamb Exterior Trim: Brickmould Right Jamb Exterior Trim: Brickmould Actual Sill Exterior Trim: 1/2-in Sill Nose Attachment Method Application: Factory Applied Exterior Overall Width Including Trim: 27.360000 Exterior Overall Height Including Trim: 57.360000 Actual Jamb Extended Wall Depth: 3 11/16-in Wall Depth Application: Factory Applied Is This A Remake?: No Lead Time: 24 Days Item Number: 887778 ***This price reflects a 15% Off Promotion on SOS Pella (R) Windows & Patio Doors - 11/07/19 to 12/04/19*** This quote is good 11/07/19 to 12/04/19. 0022 Manufacturer: Pella (R) Lifestyle Series PSE Size = 26-in W x 62-in H Package: No Package Division: Millwork Product: Windows Type: Double Hungs Manufacturer: Pella (R) Lifestyle Series PSE Home Comfort Quote Unit Type: Configure Unit Energy Star (R) Qualified Products Only: Yes - I would like to view only the units that are qualified for Energy Star (R). Energy Star (R) Zone: Northern Hinged Glass Panel Option: Without Hinged Glass Panel Product Family: Full Frame Pella Products \$1,343.74 \$671.87

Room Location: back bay
Configuration: 1 Wide
Actual Frame Width: 26-in
Actual Frame Height: 62-in
Fits Opening Width: 26 3/4-in
Fits Opening Height: 62 3/4-in
Operation / Venting: Double Hung

Venting Height: Equal Unit Type: Complete Unit Exterior Material Type: Clad

Wood Type: Pine

Actual Base Frame Depth: 5-in Actual Base Wall Depth: 3 11/16-in

Exterior Paint Grade: Standard EnduraClad

Exterior Color: Putty
Interior Finish: Unfinished
Glazing Type: Insulated
Glass Strength: Annealed
Insulated Glass Options: Low-E

Low-E Glass Style: NaturalSun Low-E Insulating Glass

Gas Filled: Argon

High Altitude: Non High Altitude

Glazing Lite Thickness: Standard Per Design

Sash Lock: Cam-Action Lock Hardware Finish: Champagne

Limited Opening Hardware: No Limited Opening

Hardware

Sash Lift: Order Sash Lift

Sash Lift Shipping Options: Shipped Separate

Sensor Option: No Integrated Sensor

Screen Option: Full Screen Screen Color: Putty Screen Cloth: InView (TM)

Screen Shipping Option: Shipped Separate

Grille Type: Removable Grilles
Actual Grille Bar Profile Width: 3/4-in
Grille Interior Color: Unfinished Wood
Grille Exterior Color: Unfinished Wood

Grille Pattern: Traditional

Upper Grille Division Type: Typical Lower Grille Division Type: Typical

Upper Number Wide: 3 Upper Number High: 2 Lower Number Wide: 3 Lower Number High: 2

Attachment Method: EnduraClad (R) Exterior Trim Installation Method: Full Frame Replacement

Head Exterior Trim: Brickmould Left Jamb Exterior Trim: Brickmould Right Jamb Exterior Trim: Brickmould

Actual Sill Exterior Trim: 1/2-in Sill Nose Attachment Method Application: Factory Applied Exterior Overall Width Including Trim: 28.360000 Exterior Overall Height Including Trim: 64,360000 Actual Jamb Extended Wall Depth: 3 11/16-in Wall Depth Application: Factory Applied Is This A Remake?: No Lead Time: 24 Days Item Number: 887778 ***This price reflects a 15% Off Promotion on SOS Pella (R) Windows & Patio Doors - 11/07/19 to 12/04/19*** This quote is good 11/07/19 to 12/04/19. 0023 Manufacturer: Pella (R) Lifestyle Series PSE Size = 62-in W x 62-in H Package: No Package Division: Millwork Product: Windows Type: Picture Manufacturer: Pella (R) Lifestyle Series PSE Energy Star (R) Qualified Products Only: Yes - I would like to view only the units that are qualified for Energy Star (R). Energy Star (R) Zone: Northern Hinged Glass Panel Option: Without Hinged Glass Panel Room Location: back bay Shape: Rectangle Configuration: I Wide Actual Frame Width: 62-in Actual Frame Height: 62-in Fits Opening Width: 62 3/4-in Fits Opening Height: 62 3/4-in Operation / Venting: Fixed Frame Unit Type: Complete Unit Exterior Material Type: Clad Wood Type: Pine Actual Base Frame Depth: 5-in Actual Base Wall Depth: 3 11/16-in Exterior Paint Grade: Standard EnduraClad Exterior Color: Putty Interior Finish: Unfinished Glazing Type: Insulated Glass Strength: Annealed Insulated Glass Options: Low-E Low-E Glass Style: NaturalSun Low-E Insulating Glass Gas Filled: Argon High Altitude: Non High Altitude Glazing Lite Thickness: Standard Per Design \$804.20 \$804.20

Grille Type: Removable Grilles Actual Grille Bar Profile Width: 3/4-in Grille Interior Color: Unfinished Wood Grille Exterior Color: Unfinished Wood Grille Pattern: Traditional Grille Division Type: Typical Number Wide: 4 Number High: 4 Attachment Method: EnduraClad (R) Exterior Trim Installation Method: Full Frame Replacement Head Exterior Trim: Brickmould Left Jamb Exterior Trim: Brickmould Right Jamb Exterior Trim: Brickmould Actual Sill Exterior Trim: 1/2-in Sill Nose Attachment Method Application: Factory Applied Exterior Overall Width Including Trim: 64.360000 Exterior Overall Height Including Trim: 64.360000 Actual Jamb Extended Wall Depth: 3 11/16-in Wall Depth Application: Factory Applied Is This A Remake?: No Lead Time: 24 Days Item Number: 887778 ***This price reflects a 15% Off Promotion on SOS Pella (R) Windows & Patio Doors - 11/07/19 to 12/04/19*** This quote is good 11/07/19 to 12/04/19. 0024 Manufacturer: Pella (R) Lifestyle Series PSE Size = 34-in W x 52-in H Package: No Package Division: Millwork Product: Windows Type: Double Hungs Manufacturer: Pella (R) Lifestyle Series PSE Home Comfort Quote Unit Type: Configure Unit Energy Star (R) Qualified Products Only: Yes - I would like to view only the units that are qualified for Energy Star (R). Energy Star (R) Zone: Northern Hinged Glass Panel Option: Without Hinged Glass Panel Product Family: Full Frame Pella Products Room Location: Bedroom 1 Configuration: I Wide Actual Frame Width: 34-in Actual Frame Height: 52-in Fits Opening Width: 34 3/4-in Fits Opening Height: 52 3/4-in Operation / Venting: Double Hung Venting Height: Equal \$675.57 \$675.57 Unit Type: Complete Unit Exterior Material Type: Clad

Wood Type: Pine

Actual Base Frame Depth: 5-in Actual Base Wall Depth: 3 11/16-in Exterior Paint Grade: Standard EnduraClad

Exterior Color: Putty
Interior Finish: Unfinished
Glazing Type: Insulated
Glass Strength: Annealed
Insulated Glass Options: Low-E

Low-E Glass Style: NaturalSun Low-E Insulating Glass

Gas Filled: Argon

High Altitude: Non High Altitude

Glazing Lite Thickness: Standard Per Design

Sash Lock: Cam-Action Lock Hardware Finish: Champagne

Limited Opening Hardware: No Limited Opening

Hardware

Sash Lift: Order Sash Lift

Sash Lift Shipping Options: Shipped Separate

Sensor Option: No Integrated Sensor

Screen Option: Full Screen Screen Color: Putty Screen Cloth: InView (TM)

Screen Shipping Option: Shipped Separate

Grille Type: Removable Grilles
Actual Grille Bar Profile Width: 3/4-in
Grille Interior Color: Unfinished Wood
Grille Exterior Color: Unfinished Wood

Grille Pattern: Traditional

Upper Grille Division Type: Typical Lower Grille Division Type: Typical

Upper Number Wide: 3 Upper Number High: 2 Lower Number Wide: 3 Lower Number High: 2

Attachment Method: EnduraClad (R) Exterior Trim Installation Method: Full Frame Replacement

Head Exterior Trim: Brickmould Left Jamb Exterior Trim: Brickmould Right Jamb Exterior Trim: Brickmould Actual Sill Exterior Trim: 1/2-in Sill Nose

Attachment Method Application: Factory Applied Exterior Overall Width Including Trim: 36.360000 Exterior Overall Height Including Trim: 54.360000 Actual Jamb Extended Wall Depth: 3 11/16-in Wall Depth Application: Factory Applied

Is This A Remake?: No Lead Time: 24 Days

	Item Number: 887778	
	This price reflects a 15% Off Promotion on SOS Pella (R) Windows & Patio Doors - 11/07/19 to 12/04/19 This quote is good 11/07/19 to 12/04/19.	
025		
	Manufacturer: Pella (R) Lifestyle Series PSE	
Size = 25-in W x 47-in H	Package: No Package Division: Millwork Product: Windows	
	Type: Double Hungs	
	Manufacturer: Pella (R) Lifestyle Series PSE Home Comfort Quote Unit Type: Configure Unit	
	Energy Star (R) Qualified Products Only: Yes - I would like to view only the units that are qualified for Energy	
	Star (R). Energy Star (R) Zone: Northern	
	Hinged Glass Panel Option: Without Hinged Glass Panel Product Family: Full Frame Pella Products	
	Room Location: foyer	
	Configuration: 1 Wide Actual Frame Width: 25-in	
	Actual Frame Width, 25-iii Actual Frame Height; 47-in	
	Fits Opening Width: 25 3/4-in	
	Fits Opening Height: 47 3/4-in	
	Operation / Venting: Double Hung	
	Venting Height: Equal	
	Unit Type: Complete Unit	
	Exterior Material Type: Clad	
	Wood Type: Pine	
	Actual Base Frame Depth: 5-in	
	Actual Base Wall Depth: 3 11/16-in	
	Exterior Paint Grade: Standard EnduraClad	
	Exterior Color: Putty Interior Finish: Unfinished	
	Glazing Type: Insulated	
	Glass Strength: Annealed	
	Insulated Glass Options: Low-E	
	Low-E Glass Style: NaturalSun Low-E Insulating Glass	
	Gas Filled: Argon	
	High Altitude: Non High Altitude	
	Glazing Lite Thickness: Standard Per Design	
	Sash Lock: Cam-Action Lock	
	Hardware Finish: Champagne	
	Limited Opening Hardware: No Limited Opening	
	Hardware	
	Sash Lift: Order Sash Lift	
	Sash Lift Shipping Options: Shipped Separate	 -

Sensor Option: No Integrated Sensor

Screen Option: Full Screen Screen Color: Putty

Screen Cloth: InView (TM)

Screen Shipping Option: Shipped Separate

Grille Type: Removable Grilles

Actual Grille Bar Profile Width: 3/4-in Grille Interior Color: Unfinished Wood Grille Exterior Color: Unfinished Wood

Grille Pattern: Traditional

Upper Grille Division Type: Typical Lower Grille Division Type: Typical

Upper Number Wide: 2 Upper Number High: 2 Lower Number Wide: 2 Lower Number High: 2

Attachment Method: EnduraClad (R) Exterior Trim Installation Method: Full Frame Replacement

Head Exterior Trim: Brickmould

Left Jamb Exterior Trim: Brickmould

Right Jamb Exterior Trim: Brickmould

Actual Sill Exterior Trim: 1/2-in Sill Nose

Attachment Method Application: Factory Applied

Attachment Method Application: Factory Applied Exterior Overall Width Including Trim: 27.360000 Exterior Overall Height Including Trim: 49.360000 Actual Jamb Extended Wall Depth; 3 11/16-in Wall Depth Application: Factory Applied

Is This A Remake?: No Lead Time: 24 Days Item Number: 887778

This price reflects a 15% Off Promotion on SOS Pella (R) Windows & Patio Doors - 11/07/19 to 12/04/19

This quote is good 11/07/19 to 12/04/19.

Project Total: \$31,053.64


Salesperson: STEVEN MCGUIRE (\$1859SM2)

Accepted by: Date: 11/14/2019

Print Detailed Quote

This quote is an estimate only and valid for 30 days on all regularly priced items. For promotional items please refer to the dates listed above. This estimate does not include tax or delivery charges. Estimated arrival will be determined at the time of purchase. All of the above quantities, dimensions, specifications and accessories have been verified and accepted by the customer.

Proposal



23641 John R.

Hazel Park, Michigan 48030

www.hrwindowrepair.com

Phone: (248) 544-8282

Fax: (248) 544-8122



PROPOSAL SUBMITTED TO WENDY TARGUS	PHONE		DATE 03/12/19	
535 ARDEN PARK BLVD.	JOB NAME AND LOCATIO	ON .		
DETROIT, MI 48202	TOTAL N/A	DEPOSIT	BALANCE	
Mr propose hereby to furnish material and labor—complete in N/A.	accordance with below	v specification	from receipt of deposit	
Approximate completion time within TERMS: 1/2 of purchase price upon acceptance of proposal at All material is guaranteed to be as specified. All work is to be completed in a workmanlike manner according to standard practices. Any alteration or deviation from specifications involving extra costs will be executed only upon written orders, and will become an extra charge over and above the estimate. All agreements contingent upon strikes, accidents or delays beyond our control. Owner to carry fire, tornado and other necessary insurance. Our workers are fully cov-	Authorized Signature	T	on of work.	

REPAIRS AS FOLLOWS:

PAGE #1

UPON ONSITE INSPECTION THE EXISTING WINDOW FRAMING IS IN SUCH CONDITION THAT IT WOULD NOT BE FINANCIALLY FEASIBLE TO REPAIR

- LEADED GLASS UNITS MISSING COMPLETELY
- MAIN FRAME DAMAGED TO BEYOND REPAIR

RECOMMEND REPLACING WITH APPROVED WINDOW MANUFACTURER

SEE EXCLUSION ON BACK

Removal and reinstallation of all window treatments are the responsibility of the homeowner.

Acceptance of Proposal -	The above prices, specifications and conditions are
at actory and are hereby a	ccepted. You are authorized to do the work as specified.
war and will be made as o	

100

Signature____

Date of Acceptance_

Signature

If you accept our proposal, please sign on bottom and return top copy with deposit. Thank you.

Correspondence between applicant and HDC Staff Reporter - 7/1/2021

HDC Staff Reporter Statement & Questions for Clarification:

• In reviewing the photographs of current existing conditions, it appears that you have removed metal railings from both the front porch/stoop and at the rear second floor roof patio (see photographs below for locations) and that additional work may be happening at the rear of the house beneath the blue tarp. Please know that any of the work mentioned in the previous sentence has not been approved by the HDC and is therefore in violation.



Before removal - date unknown



After removal - June 2021



Before removal – date unknown



After removal - June 2021

• Please confirm whether or not there is work currently happening beneath the blue tarp. If there is work currently happening (without HDC approval), would you like to include that work in your current application for review by the Commission? If so, please send me a detailed statement explaining the work was started/completed without HDC approval and what, specifically, it is you would like to propose for review.

Applicant Response:

No, there is no work being done under the blue tarp. The storms last week exposed a few minor holes in the brick grout that water was leaking through. The tarp is simply a blockade for the water until our mason can fix the grout.

• Regarding the removal of the railings without HDC approval: would you like to include that work in your current application for review by the Commission? If so, please send me a detailed statement explaining why the work was done without HDC approval and what, specifically, it is you would like to have reviewed regarding the railings. Are you proposing to put the removed railings back up, replace them, or not put any railings back up? If you are proposing to replace, please send cut sheets of the specific product you are proposing.

Applicant Response:

As far as the railings, both were clearly in horrific condition and rotted to the point of falling. The front railing fell on its own about 3 years ago and the back railing fell about 2 years ago from the flat roof. That being said, we intend to replace both eventually, but no specific plans at this juncture. If the "natural removal" of these needs to be approved by the HDC, then yes, we would like that added to our work for the application. If not, we will gladly submit an application for replacement plans once we have the plans, as we wish to continue to work with the HDC to improve our home while remaining in compliance. .

We do, however have a plan we would like to add for the replacement of the security storm door. The existing door is barely functional, has multiple pieces of metal missing and broken, rusted in places with holes in the metal and the plexiglass is broken and falling. I have included pictures of the existing door and and a manufacturer picture of the door pattern we would like to use. The manufacturer would not provide a computer rendering nor did they offer a similar pattern to the existing door. The replacement door would be the same size, shape and color(black).

























icloud.com/photos/#0a:

2


iCloud Photos




Sign In

February 10, 2019 4:51 PM





Download


















냁 Edit Share
































H-6 AVON