DHDC 23-8392

APPROVAL DOCUMENT - POST AT WORK LOCATION

CITY OF DETROIT HISTORIC DISTRICT COMMISSION 2 WOODWARD, SUITE 808 DETROIT, MICHIGAN 48226

06/19/23

CERTIFICATE OF APPROPRIATENESS

Timothy R. Flintoff, AIA 4545 Architecture 3011 West Grand Boulevard, Suite 400 Detroit, MI 48202

RE: Application Number 23-8392; 1524-1540 Bagley (AKA 1530 Bagley); Corktown Historic District Project Scope: Erect multi-family building

Dear Applicant,

At the Regular Meeting that was held on June 14, 2023, the Detroit Historic District Commission ("DHDC") reviewed the above-referenced application. Pursuant to Section 5(1) of the Michigan Local Historic District Act, as amended, being MCL 399.205 (1) and Sections 21-2-73/21-2-78 of the 2019 Detroit City Code; the DHDC hereby issues a Certificate of Appropriateness ("COA") for the following work, effective on June 19, 2023, as it meets the Secretary of Interior's Standards for Rehabilitation and the district's Elements of Design:

• Erect multi-family building

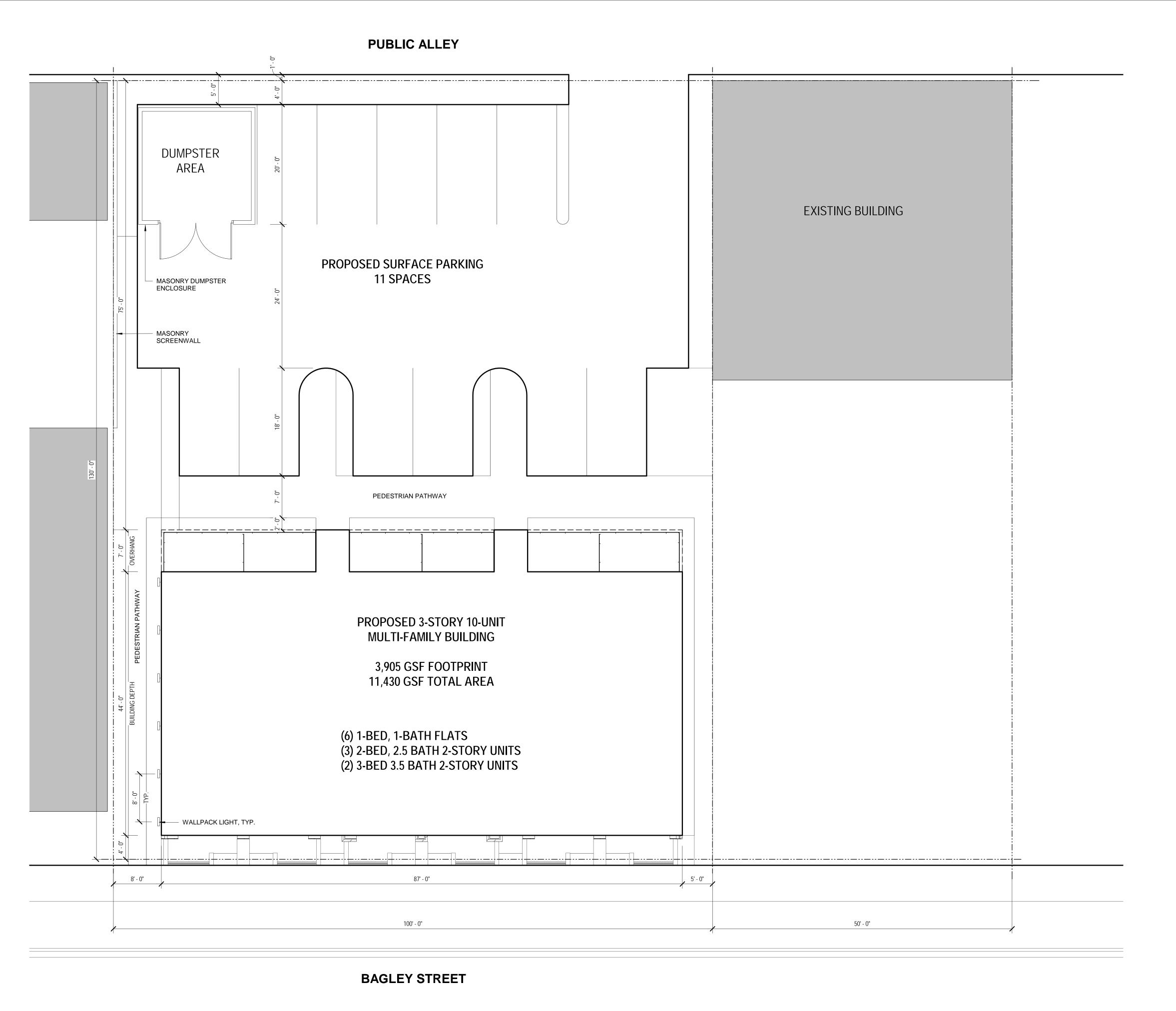
With the condition that:

- Additional detailing, which may include additional subdivision of windows, relief or variation in the brickwork, or other accents/complexity be added to the design. Such revisions are subject to staff approval.
- Landscape plan subject to staff review and approval be submitted.

Please retain this COA for your files and post it at the subject property until work is complete. It is important to note that approval by the DHDC does not waive the applicant's responsibility to comply with any other applicable ordinances or statutes. If you have any questions regarding the foregoing, please contact staff at 313-224-1762 or hdc@detroitmi.gov.

For the Commission:

Garrick B. Landsberg, Director



1 SITE PLAN
SCALE: 1/8" = 1'-0"

ARCHITECT:

4545 architecture

3011 W. GRAND BLVD
SUITE 400
DETROIT, MI 48202
P. 313.450.4545
TIM.FLINTOFF@4545ARCHITECTURE.COM

CONSULTANT:

Project : BAGLEY APARTMENT

DEVELOPMENT 1530 BAGLEY ST. DETROIT, MI 48216

Issued for :
HDC REVIEW 05/22/2023

CONSTRUCTION

Drawn by :

JRM
Checked by :

JRM

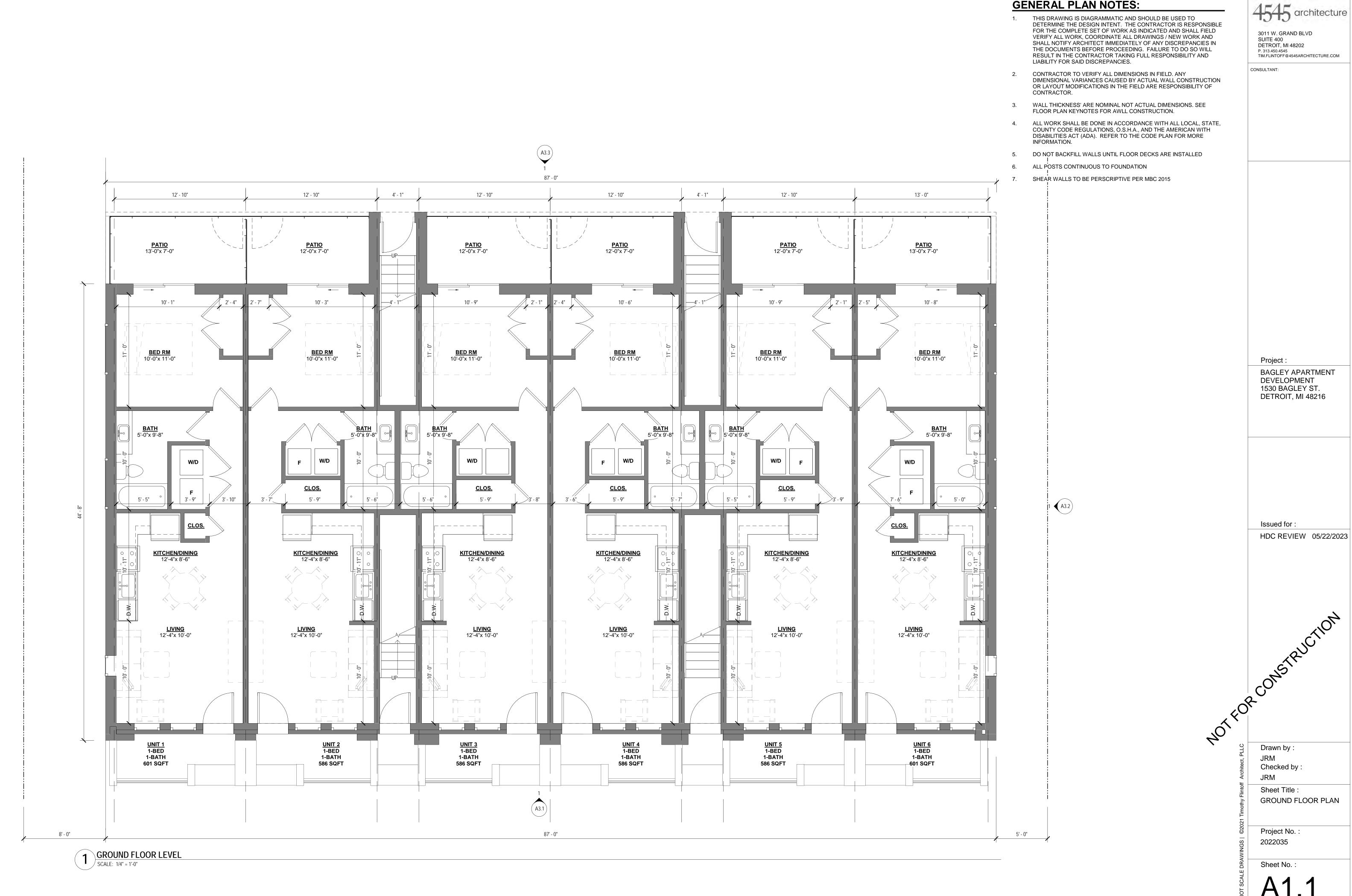
JRM
Sheet Title:

CONCEPTUAL SITE PLAN

Project No. : 2022035

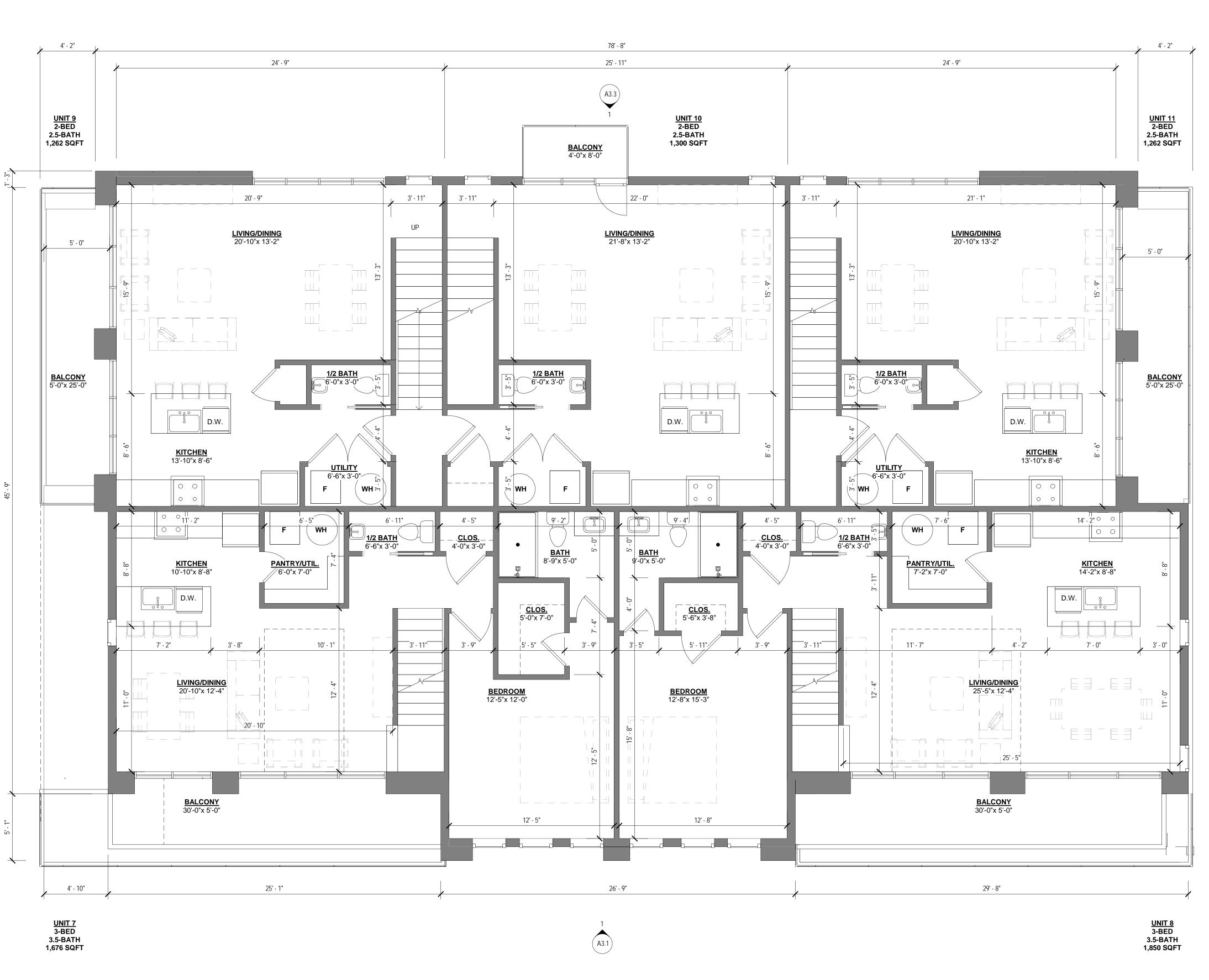
Sheet No. :

SP1.0



GENERAL PLAN NOTES:

THIS DRAWING IS DIAGRAMMATIC AND SHOULD BE USED TO



SECOND LEVEL

SCALE: 1/4" = 1'-0"

GENERAL PLAN NOTES:

THIS DRAWING IS DIAGRAMMATIC AND SHOULD BE USED TO DETERMINE THE DESIGN INTENT. THE CONTRACTOR IS RESPONSIBLE FOR THE COMPLETE SET OF WORK AS INDICATED AND SHALL FIELD VERIFY ALL WORK, COORDINATE ALL DRAWINGS / NEW WORK AND SHALL NOTIFY ARCHITECT IMMEDIATELY OF ANY DISCREPANCIES IN THE DOCUMENTS BEFORE PROCEEDING. FAILURE TO DO SO WILL RESULT IN THE CONTRACTOR TAKING FULL RESPONSIBILITY AND LIABILITY FOR SAID DISCREPANCIES.

CONTRACTOR TO VERIFY ALL DIMENSIONS IN FIELD. ANY DIMENSIONAL VARIANCES CAUSED BY ACTUAL WALL CONSTRUCTION OR LAYOUT MODIFICATIONS IN THE FIELD ARE RESPONSIBILITY OF CONTRACTOR.

WALL THICKNESS' ARE NOMINAL NOT ACTUAL DIMENSIONS. SEE FLOOR PLAN KEYNOTES FOR AWLL CONSTRUCTION.

4. ALL WORK SHALL BE DONE IN ACCORDANCE WITH ALL LOCAL, STATE, COUNTY CODE REGULATIONS, O.S.H.A., AND THE AMERICAN WITH DISABILITIES ACT (ADA). REFER TO THE CODE PLAN FOR MORE INFORMATION.

5. DO NOT BACKFILL WALLS UNTIL FLOOR DECKS ARE INSTALLED

6. ALL POSTS CONTINUOUS TO FOUNDATION

1 **(**A3.2)

SHEAR WALLS TO BE PERSCRIPTIVE PER MBC 2015

Project :

BAGLEY APARTMENT DEVELOPMENT 1530 BAGLEY ST. DETROIT, MI 48216

4545 architecture

TIM.FLINTOFF@4545ARCHITECTURE.COM

2761 E. JEFFERSON AVE.

DETROIT, MI 48207

SUITE 300

P. 313.450.4545

CONSULTANT:

Issued for :
HDC REVIEW 05/22/2023

OR CONSTRUCTIVE

Drawn by :
JRM
Checked by :

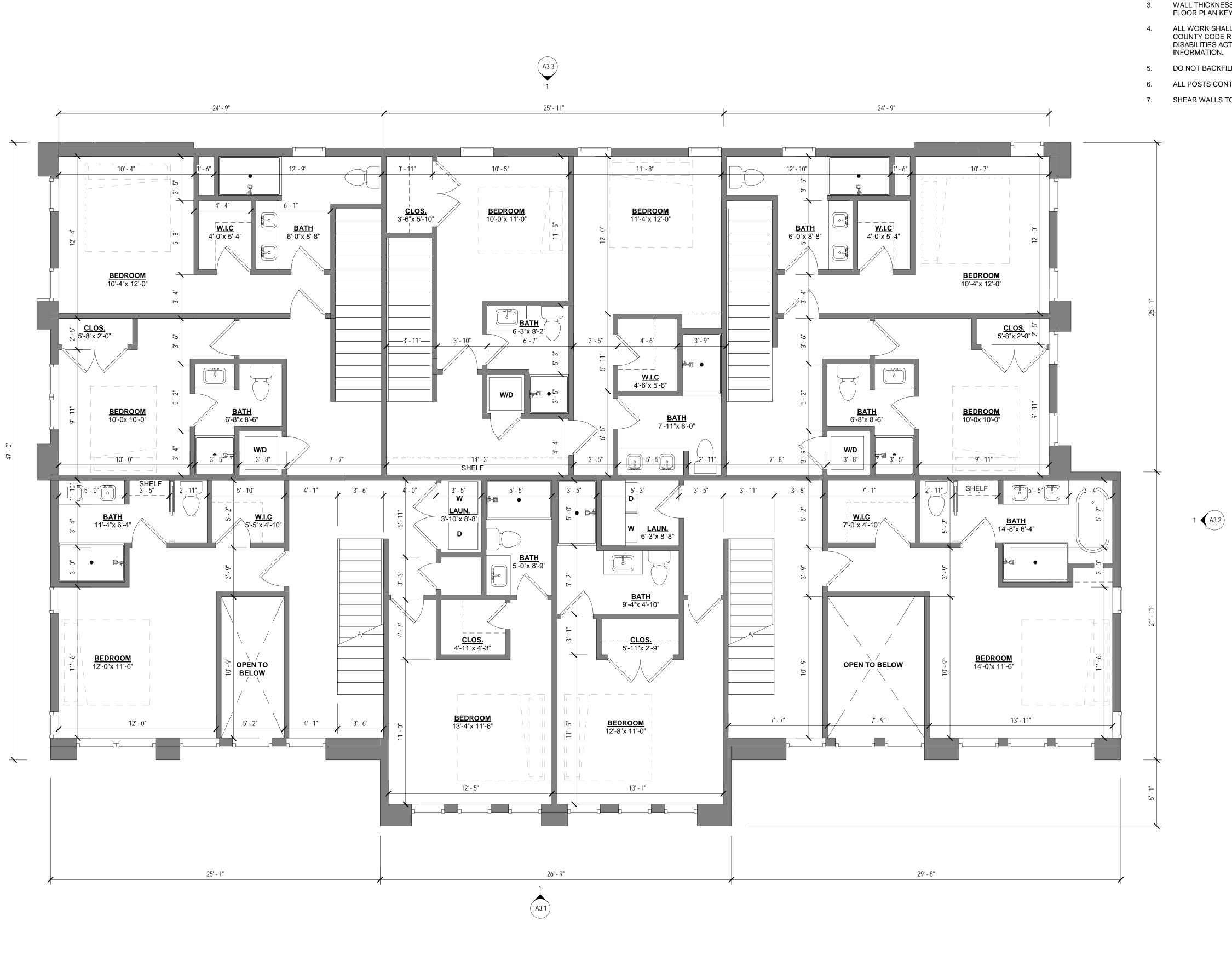
JRM
Sheet Title :

SECOND FLOOR PLAN

Project No. : 2022035

Sheet No. :

41.2



GENERAL PLAN NOTES:

THIS DRAWING IS DIAGRAMMATIC AND SHOULD BE USED TO DETERMINE THE DESIGN INTENT. THE CONTRACTOR IS RESPONSIBLE FOR THE COMPLETE SET OF WORK AS INDICATED AND SHALL FIELD VERIFY ALL WORK, COORDINATE ALL DRAWINGS / NEW WORK AND SHALL NOTIFY ARCHITECT IMMEDIATELY OF ANY DISCREPANCIES IN THE DOCUMENTS BEFORE PROCEEDING. FAILURE TO DO SO WILL RESULT IN THE CONTRACTOR TAKING FULL RESPONSIBILITY AND LIABILITY FOR SAID DISCREPANCIES.

CONTRACTOR TO VERIFY ALL DIMENSIONS IN FIELD. ANY DIMENSIONAL VARIANCES CAUSED BY ACTUAL WALL CONSTRUCTION OR LAYOUT MODIFICATIONS IN THE FIELD ARE RESPONSIBILITY OF CONTRACTOR.

WALL THICKNESS' ARE NOMINAL NOT ACTUAL DIMENSIONS. SEE FLOOR PLAN KEYNOTES FOR AWLL CONSTRUCTION.

ALL WORK SHALL BE DONE IN ACCORDANCE WITH ALL LOCAL, STATE, COUNTY CODE REGULATIONS, O.S.H.A., AND THE AMERICAN WITH DISABILITIES ACT (ADA). REFER TO THE CODE PLAN FOR MORE INFORMATION.

DO NOT BACKFILL WALLS UNTIL FLOOR DECKS ARE INSTALLED

ALL POSTS CONTINUOUS TO FOUNDATION

7. SHEAR WALLS TO BE PERSCRIPTIVE PER MBC 2015

Project:

BAGLEY APARTMENT DEVELOPMENT 1530 BAGLEY ST. DETROIT, MI 48216

4545 architecture

TIM.FLINTOFF@4545ARCHITECTURE.COM

2761 E. JEFFERSON AVE.

DETROIT, MI 48207

SUITE 300

CONSULTANT:

P. 313.450.4545

Issued for: HDC REVIEW 05/22/2023

Drawn by: Checked by:

Sheet Title: THIRD FLOOR PLAN

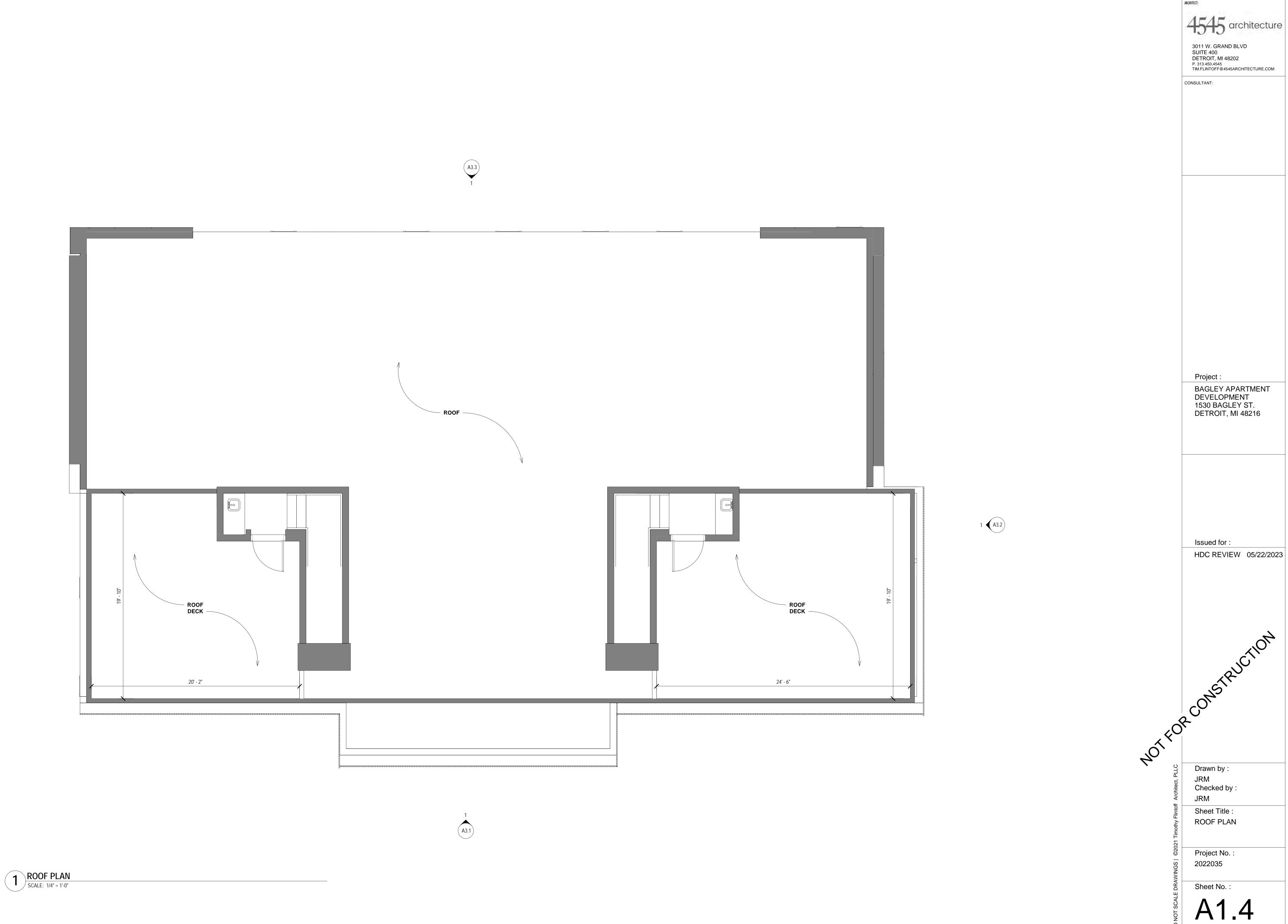
2022035

Project No.:

Sheet No.:

THIRD LEVEL

SCALE: 1/4" = 1'-0"



GENERAL ELEVATION/SECTION NOTES:

- 1. THIS DRAWING IS DIAGRAMMATIC AND SHOULD BE USED TO DETERMINE THE DESIGN INTENT. THE CONTRACTOR IS RESPONSIBLE FOR THE COMPLETE SET OF WORK AS INDICATED AND SHALL FIELD VERIFY ALL WORK, COORDINATE ALL DRAWINGS / NEW WORK AND SHALL NOTIFY ARCHITECT IMMEDIATELY OF ANY DISCREPANCIES IN THE DOCUMENTS BEFORE PROCEEDING. FAILURE TO DO SO WILL RESULT IN THE CONTRACTOR TAKING FULL RESPONSIBILITY AND LIABILITY FOR SAID DISCREPANCIES.
 - 2. ALL DIMENSIONS ARE SHOWN FROM FINISH FACE TO FINISH FACE OF PARTITION UNLESS OTHERWISE NOTED.
 - 3. ALL WORK SHALL BE DONE IN ACCORDANCE WITH ALL LOCAL, STATE, COUNTY CODE REGULATIONS, O.S.H.A., AND THE AMERICAN WITH DISABILITIES ACT (ADA). REFER TO THE CODE PLAN FOR MORE INFORMATION.
- 4. ALL FOUNDATIONS TO EXTEND 42" MIN. BELOW GRADE
- 5. ALL FOUNDATIONS ADJACENT TO EXIST. FND'S TO MATCH BOTTOM ON FOOTING ELEVATION.
- 6. UNDER NO CIRCUMSTANCES EXCAVATE BELOW BOTTOM OF EXIST. FND'S TO A MIN. INFLUENCE ZONE DELINEATED BY 1 VERTICAL, 2 HORIZONTAL LINE

ELEVATION KEY NOTES:

(TYPLICAL THIS SHEET ONLY)

1 BRICK VENEER A. BASIS OF DESIGN: SUMMIT BRICK BLACK DIAMOND

 \langle 2 \rangle BRICK VENEER B. BASIS OF DESIGN: SUMMIT BRICK PEBBLE GRAY

(3) WOOD-LOOK GFRC SIDING. BASIS OD DESIGN: WOODTONE SUMMER WHEAT

PRFINISHED BRAKE METAL TRIM. MATCH WINDOWS

5 GFRC LAP SIDING. BASIS OF DESIGN: HARDIE PLANK, SMOOTH, IRON GRAY

GFRC PANEL SIDING. BASIS OF DESIGN: HARDIE REVEAL PANEL WITH TAMLYN ALUM TRIM. SMOOTH, LIGHT MIST

7 ANDERSEN 100 CASEMENT WINDOWS, BLACK

8 ANDERSEN 100 AWNING WINDOWS, BLACK

9 GLASS AND ALUM. GUARDRAIL. BASIS OF DESIGN: VIEWRAIL

10 FIBERGLASS ENTRY DOOR (THERMATRU)

11 BLACK METAL DECORATIVE RAILING

12 PAINTED PT WOOD SLAT WALL

 $\langle 13 \rangle$ EXTERIOR SCONCE LIGHT

ANDERSEN 100 GLIDING PATIO DOOR, BLACK

FRONT ELEVATION

SCALE: 1/4" = 1'-0"

2761 E. JEFFERSON AVE.
SUITE 300
DETROIT, MI 48207
P. 313.450.4545
TIM.FLINTOFF@4545ARCHITECTURE.COM

4545 architecture

CONSULTANT:

Project :

BAGLEY APARTMENT DEVELOPMENT 1530 BAGLEY ST. DETROIT, MI 48216

Issued for :
HDC REVIEW 05/22/2023

CONSTRUCTION

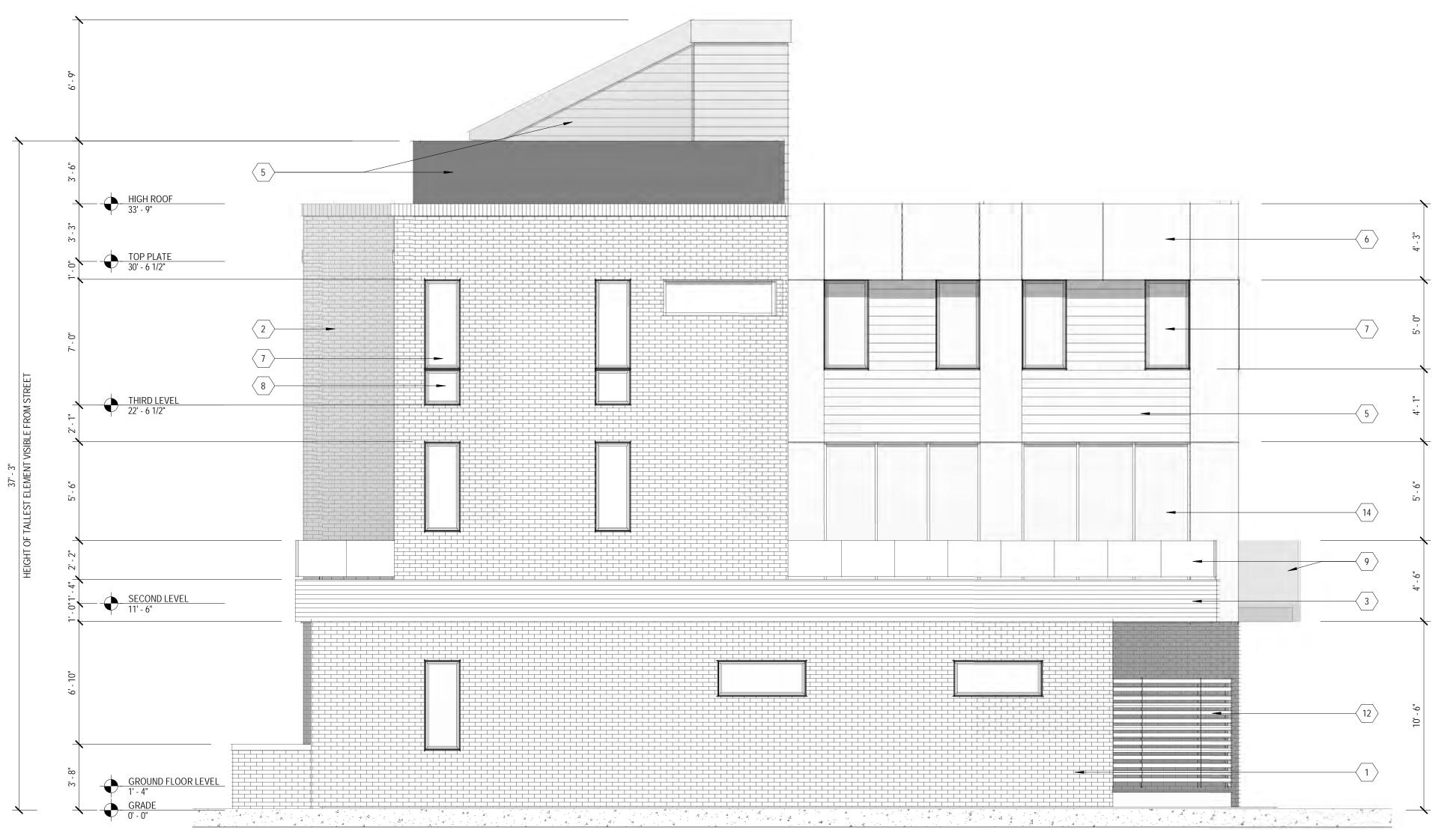
Drawn by : JRM Checked by :

Sheet Title : EXTERIOR ELEVATIONS

Project No. : 2022035

Sheet No.

A3.1



GENERAL ELEVATION/SECTION NOTES:

- THIS DRAWING IS DIAGRAMMATIC AND SHOULD BE USED TO DETERMINE THE DESIGN INTENT. THE CONTRACTOR IS RESPONSIBLE FOR THE COMPLETE SET OF WORK AS INDICATED AND SHALL FIELD VERIFY ALL WORK, COORDINATE ALL DRAWINGS / NEW WORK AND SHALL NOTIFY ARCHITECT IMMEDIATELY OF ANY DISCREPANCIES IN THE DOCUMENTS BEFORE PROCEEDING. FAILURE TO DO SO WILL RESULT IN THE CONTRACTOR TAKING FULL RESPONSIBILITY AND LIABILITY FOR SAID DISCREPANCIES.
- 2. ALL DIMENSIONS ARE SHOWN FROM FINISH FACE TO FINISH FACE OF PARTITION UNLESS OTHERWISE NOTED.
- ALL WORK SHALL BE DONE IN ACCORDANCE WITH ALL LOCAL, STATE, COUNTY CODE REGULATIONS, O.S.H.A., AND THE AMERICAN WITH DISABILITIES ACT (ADA). REFER TO THE CODE PLAN FOR MORE INFORMATION.
- 4. ALL FOUNDATIONS TO EXTEND 42" MIN. BELOW GRADE
- ALL FOUNDATIONS ADJACENT TO EXIST. FND'S TO MATCH BOTTOM ON FOOTING ELEVATION.
- 6. UNDER NO CIRCUMSTANCES EXCAVATE BELOW BOTTOM OF EXIST. FND'S TO A MIN. INFLUENCE ZONE DELINEATED BY 1 VERTICAL, 2 HORIZONTAL LINE

ELEVATION KEY NOTES:

(TYPLICAL THIS SHEET ONLY)

(1) BRICK VENEER A. BASIS OF DESIGN: SUMMIT BRICK BLACK DIAMOND

- 2 BRICK VENEER B. BASIS OF DESIGN: SUMMIT BRICK PEBBLE GRAY
- $\langle \ 3 \ \rangle$ wood-look gfrc siding. Basis od design: woodtone summer wheat
- 4 PRFINISHED BRAKE METAL TRIM. MATCH WINDOWS
- 5 GFRC LAP SIDING. BASIS OF DESIGN: HARDIE PLANK, SMOOTH, IRON GRAY
- GFRC PANEL SIDING. BASIS OF DESIGN: HARDIE REVEAL PANEL WITH TAMLYN ALUM TRIM. SMOOTH, LIGHT MIST
- ⟨ 7 ⟩ ANDERSEN 100 CASEMENT WINDOWS, BLACK
- 8 ANDERSEN 100 AWNING WINDOWS, BLACK
- (9) GLASS AND ALUM. GUARDRAIL. BASIS OF DESIGN: VIEWRAIL
- $\langle 10 \rangle$ FIBERGLASS ENTRY DOOR (THERMATRU)
- (11) BLACK METAL DECORATIVE RAILING
- (12) PAINTED PT WOOD SLAT WALL
- (13) EXTERIOR SCONCE LIGHT
- 4 ANDERSEN 100 GLIDING PATIO DOOR, BLACK

4545 architecture

2761 E. JEFFERSON AVE. SUITE 300 DETROIT, MI 48207 P. 313.450.4545 TIM.FLINTOFF@4545ARCHITECTURE.COM

CONSULTANT:

Project:

BAGLEY APARTMENT DEVELOPMENT 1530 BAGLEY ST. DETROIT, MI 48216

Issued for :

HDC REVIEW 05/22/2023

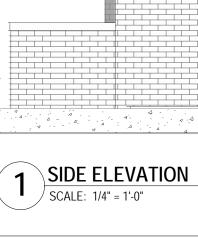
Drawn by: Checked by:

Sheet Title: EXTERIOR **ELEVATIONS**

Project No. :

Sheet No.:

2022035





GENERAL ELEVATION/SECTION NOTES:

- THIS DRAWING IS DIAGRAMMATIC AND SHOULD BE USED TO DETERMINE THE DESIGN INTENT. THE CONTRACTOR IS RESPONSIBLE FOR THE COMPLETE SET OF WORK AS INDICATED AND SHALL FIELD VERIFY ALL WORK, COORDINATE ALL DRAWINGS / NEW WORK AND SHALL NOTIFY ARCHITECT IMMEDIATELY OF ANY DISCREPANCIES IN THE DOCUMENTS BEFORE PROCEEDING. FAILURE TO DO SO WILL RESULT IN THE CONTRACTOR TAKING FULL RESPONSIBILITY AND LIABILITY FOR SAID DISCREPANCIES.
 - 2. ALL DIMENSIONS ARE SHOWN FROM FINISH FACE TO FINISH FACE OF PARTITION UNLESS OTHERWISE NOTED.
 - ALL WORK SHALL BE DONE IN ACCORDANCE WITH ALL LOCAL, STATE,

4545 architecture

TIM.FLINTOFF@4545ARCHITECTURE.COM

2761 E. JEFFERSON AVE.

DETROIT, MI 48207

SUITE 300

CONSULTANT:

P. 313.450.4545



ARCHITECT:

3011 W. GRAND BLVD SUITE 400 DETROIT, MI 48202 P. 313.450.4545 TIM.FLINTOFF@4545ARCHITECTURE.COM

CONSULTANT:

Project :

BAGLEY APARTMENT DEVELOPMENT 1530 BAGLEY ST. DETROIT, MI 48216

Issued for:

HDC REVIEW 05/22/2023

OR CONSTRUCTION

Drawn by :
Author
Checked by :

Author
Sheet Title:

Sheet Title : RENDERINGS

Project No. : 2022035

Sheet No. :

A6.1









3011 W. GRAND BLVD SUITE 400 DETROIT, MI 48202 P. 313.450.4545 TIM.FLINTOFF@4545ARCHITECTURE.COM

Project : BAGLEY APARTMENT DEVELOPMENT 1530 BAGLEY ST. DETROIT, MI 48216

Issued for : HDC REVIEW 05/22/2023

Drawn by : Author Checked by :

> Sheet Title: RENDERINGS

Project No. : 2022035

Sheet No. :

A6.2



BELTLINE OF PROPOSED BUILDING APPROX. MATCHES PORCH HEIGHT OF EXISTING HISTORIC HOMES

CONSULTANT:

3011 W. GRAND BLVD SUITE 400 DETROIT, MI 48202 P. 313.450.4545 TIM.FLINTOFF@4545ARCHITECTURE.COM

Project :

BAGLEY APARTMENT DEVELOPMENT 1530 BAGLEY ST. DETROIT, MI 48216

Issued for:

HDC REVIEW 05/22/2023

Drawn by :

Checked by:

Sheet Title:

CONTEXT ELEVATION

Project No. : 2022035

Sheet No.: