7/20/2021

#### NOTICE OF DENIAL

David McCall 535 Arden Park Boulevard Detroit, MI 48202

RE: Application Number 21-7358; 535 Arden Park Boulevard, Arden Park – East Boston Historic District

Dear Mr. McCall,

At the regularly scheduled meeting held virtually on July 14, 2021, the Detroit Historic District Commission ("Commission") reviewed the above-referenced application for building permit. Pursuant to Section 21-2-80 of the 2019 Detroit City Code, the Commission hereby issues a **Notice of Denial** which is effective as of July 20, 2021. The Commission finds that the below described work *does not* qualify for a Certificate of Appropriateness.

The replacement of windows and removal of metal railings at the front porch, as shown in the attached application, does not meet the defined elements of design for the historic district nor the Secretary of the Interior's Standards for Rehabilitation, especially 2) The historic character of a property shall be retained and preserved. The removal of historic materials or alteration of features and spaces that characterize a property shall be avoided; 5) Distinctive features, finishes, and construction techniques or examples of craftsmanship that characterize a property shall be preserved; 6) Deteriorated historic features shall be repaired rather than replaced. Where the severity of deterioration requires replacement of a distinctive feature, the new feature shall match the old in design, color, texture, and other visual qualities and, where possible, materials. Replacement of missing features shall be substantiated by documentary, physical, or pictorial evidence; 9) New additions, exterior alterations, or related new construction shall not destroy historic materials that characterize the property. The new work shall be differentiated from the old and shall be compatible with the massing, size, scale, and architectural features to protect the historic integrity of the property and its environment.

You may file a new application for consideration if the application is corrected, if new information is obtained regarding the application, or if the proposed scope of work changes. Please be advised that a permit applicant that is aggrieved by a decision of the Detroit Historic District Commission concerning a permit application may file an appeal with the State Historic Preservation Review Board. Within sixty (60) days of your receipt of this notice, an appeal may be filed with:

Jon Stuckey
Michigan Department of Attorney General
2nd Floor G. Mennen Williams Building
525 West Ottawa Street
P.O. Box 30754
Lansing, MI 48909
P: 517-335-0665 F: 517-335-3088

P: 517-335-0665 F: 517-335-3088 Email: stuckeyj@michigan.gov

Once this administrative right of appeal has been exhausted, a permit applicant may file an appeal of the decision of the State Historic Preservation Review Board with the circuit court. If you have any questions regarding the foregoing, please contact Pamela Parrish, Counsel for the Commission at (313) 686-6005.

For the Commission:

Staff

**Detroit Historic District Commission** 

7/20/2021

#### CERTIFICATE OF APPROPRIATENESS

David McCall 535 Arden Park Boulevard Detroit, MI 48202

RE: Application Number 21-7358; 535 Arden Park Boulevard, Arden Park – East Boston Historic District

Dear Mr. McCall,

At the regularly scheduled meeting held virtually on July 14, 2021, the Detroit Historic District Commission ("Commission") reviewed the above-referenced application for building permit. Pursuant to Section 5(10) of the Michigan Local Historic District Act, as amended, being MCL 399.205, MSA 5-3407(5)(10) and Section 21-2-73 of the 2019 Detroit City Code; the Commission has reviewed the above-referenced application for building permit and hereby issues a Certificate of Appropriateness, which is effective as of July 20, 2021.

The following proposed work meets the defined elements of design for the historic district and the Secretary of the Interior's Standards for Rehabilitation and guidelines for rehabilitating historic buildings (36 CFR Part 67).

- Remove existing painted wood panel and wood trim and install new weather barrier, re-install painted wood paneling and wood trim at the rear bay of the rear façade
- Remove metal railing at second floor balcony at rear facde
- Replace front storm door

Please retain this COA for your files. You should now proceed to obtain a building permit from the City of Detroit Buildings, Safety, Engineering and Environmental Department. It is important to note that approval by the Detroit Historic District Commission does not waive the applicant's responsibility to comply with any other applicable ordinances or statutes.

For the Commission:

Ann Phillips

Staff

**Detroit Historic District Commission** 

THIS IS A 3-PAGE FORM - ALL INFORMATION IS REQUIRED FOR PROJECT REVIEW

# HISTORIC DISTRICT COMMISSION PROJECT REVIEW REQUEST

DATE:

City of Detroit - Planning & Development Department 2 Woodward Avenue, Suite 808 Detroit, Michigan 48226

Detroit, Michigan 40220		<b>27112</b>	
PROPERTY INFO	RMATION		
ADDRESS(ES):		AKA:	
PARCEL ID:	HISTORIC	DISTRICT:	
(Check ALL that apply)	Vindows/ Walls/ Painting oors Siding Painting New Building	Major Alteration Site Im	
BRIEF PROJECT DESCR	IPTION:		
APPLICANT IDEN	ITIFICATION		
Property Owner/ Homeowner	Contractor	Tenant or Business Occupant	Architect/Engineer/ Consultant
		DMPANY NAME:	
	CITY:		
PHONE:		EMAIL:	
PROJECT REVIEW	W REQUEST CHECKLIST		
Please attach the follow	ing documentation to your requ	uest:	
*PLEASE KEEP FILE SIZE C	OF <u>ENTIRE</u> SUBMISSION UNDER 30		TE:
Completed Buildir	ng Permit Application (highligh	nted portions only)  • Based	on the scope of work,
	umber (only applicable if you've	already applied  I be req	onal documentation may uired.
for permits through	i ePLANS)	l '	ww.detroitmi.gov/hdc for
Photographs of AL	L sides of existing building or sit	e I scope-	specific requirements.
	<b>phs</b> of location of proposed wor w existing condition(s), design, co		
Description of exis	sting conditions (including mat	erials and design)	
	<b>ject</b> (if replacing any existing ma er than repairof existing and/or		
Detailed scope of	work (formatted as bulleted list)	l	
Brochure/cut shee	ets for proposed replacement m	aterial(s) and/or product(s), as	applicable
Unon receipt of this docum	nentation staff will review and info	orm you of the next steps towar	d obtaining your building

Upon receipt of this documentation, staff will review and inform you of the next steps toward obtaining your building permit from the Buildings, Safety Engineering and Environmental Department (BSEtED) to perform the work.

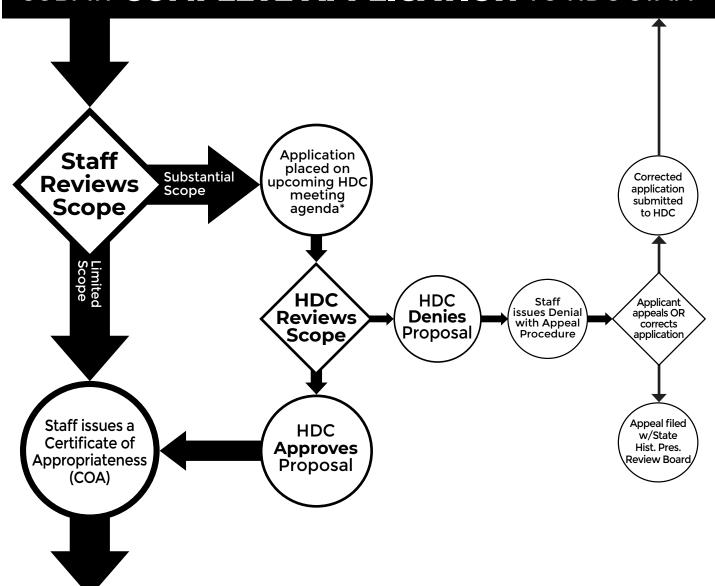
SUBMIT COMPLETED REQUESTS TO: HDC@DETROITMI.GOV

# **P2 - BUILDING PERMIT APPLICATION**

Floor:	Suite#:	Stories:
Propo:	sed Use:	
		No
ration Addition	Demolition	Correct Violation
_		
<del></del>		
	,,,,,,,,,,,,,,,,,,,,,,,,,,,,,,,,,,,,,,,	,
MBC use	change No	MBC use change
oplicable; these trade areas require	e separate permit ap	plications)
al Plumbing Fire	Sprinkler Systen	n Fire Alarn
	,	<u> </u>
ture Tenant Space	☐ Garage/Acc	essorv Buildina
<u> </u>		
		cable it.
	g Code Table 601)	
	<b>-</b>	
By Contractor		Department
Office Gross Floor Area	Industrial-Gr	oss Floor Area
<del>-</del>	<u> </u>	33 1 1001 Alea
		l measurements
ALL streets abutting lot, indicate	ate front of lot, sl	now all buildings,
		Next Page)
<u> </u>	nly	
Date: Fe	es Due:	_DngBld? No
Proposed	Use:	
Permit Issued:	Permit Cost: \$	
Zoning Grant(s	s):	
No (attach zoning clearand	ce)	
only) Old \$	New \$	
Dato:	Votes.	
Date: I	10 tc3.	
	Lot(s):  Total Acres: Loo Propose uctures on this parcel?  tration	ration Addition Demolition Use Temporary Use Other:  (Original permit has been of property, attach work list)  MBC use change No opplicable; these trade areas require separate permit applicable; these trade areas require separate permit applicable; these trade areas require separate permit application of plumbing Fire Sprinkler System of ture Tenant Space Garage/Accordicture to be Demolished (LxWxH)  floor plan? Yes No walls)  Construction (per current MI Bldg Code Table 601)  By Contractor By  Office-Gross Floor Area Industrial-Gromaterials to be stored in the building:  parate sheets and shall show all easements and ALL streets abutting lot, indicate front of lot, slines. (Building Permit Application Continues on Insuliding Department Use Only  Date: Fees Due:  Proposed Use:  Permit Issued: Permit Cost: \$  Zoning Grant(s):  No (attach zoning clearance)  only) Old \$  New \$

# HISTORIC DISTRICT COMMISSION REVIEW & PERMIT PROCESS

## SUBMIT COMPLETE APPLICATION TO HDC STAFF



## OBTAIN BUILDING PERMIT

FROM BUILDINGS, SAFETY ENGINEERING AND ENVIRONMENTAL DEPT. (BSEED)

FIND OUT MORE AT: WWW.detroitmi.gov/hdc

<sup>\*</sup> THE **COMMISSION MEETS REGULARY AT LEAST ONCE PER MONTH,** TYPICALLY ON THE SECOND WEDNESDAY OF THE MONTH.

(SEE WEBSITE FOR MEETING SCHEDULE/AGENDAS)

My name is David McCall and I have been the homeowner of 535 Arden Park since December, 2016. At the time of purchase, the home was basically imploded on the inside. There were holes in the floors, walls, windows, ceilings, etc. My partner, Wendy Targus and I have since poured our hearts and souls into bringing this once beautiful home back to life. We have been attempting to rehabilitate the home back to life with all our heart and soul. We obtained a construction loan, and have been using Apple Renovation Services, LLC based in Westland as our contractor. Over the last 6 months, we discovered Apple has embezzled some of our loan money, and are shutting the business down. We are currently in the process of attempting to find another contractor to use for the construction loan and moving forward with legal action against them. We also just recently found out that Apple did not receive a permit from the Historical District Commission for the windows, although we were led to believe they had. Apple installed the 39 windows months ago.

So today, I write to you and submit my application for a permit for replacement of all of the windows in the home. Prior to the windows being replaced, we inquired about restoring the windows with H & R Window Repair Company, in which they informed us that the windows were not feasible to repair. I have attached the signed document of inspection from them. The condition of the windows prior to replacement was terrible. There were no less than 8 windows already replaced with vinyl windows, while many of the original windows were broken, had sashes replaced, and the jambs were rotten, broken and leaking. The original windows were wood, double hung with lead inserts. We had a Pella window representative come in and custom measure and design windows that replicated the original windows to the best of Pellas abilities. I have attached the spec sheet on the windows, which are all wooden, double hung, with grills to match the original lead inserts and a "Putty" color to match the color the original were painted. I have attached as many pictures of the original existing windows as I could find.

I have personally met with Building Inspector Larson who will be a resource moving forward in these matters. I submit this application with the hope that the Commission will understand and empathize with my unfortunate position. I am more than willing to work with the Commission in any way possible to ensure that we are within their desired parameters and the home fits the standard set by the HDC. I look forward to your response and working together to restore a historic home back to glory and help beautify Detroit.

Thank you,

David McCall



## Installation Proposal - Windows

		Date: 11-14-19		
1859	Sales Specialist	Steve Mcbuire		
Dave McCall	License #	2105188787		
· ·	Home Phone	734-377-6528		
535 Arden Park	Work/Cell Phone			
Detroit Mi 48202	Customer Email			
Preparation:  Pre-installation inspection  Provide appropriate protection to home during installation  Obtain and post any necessary permits  Pedicated project support staff will be in contact with you every step of the way		Additional Considerations:  Install new interior casing  Install new exterior trim  Install new exterior wrap (trim coil)  Custom work:		
Installation:  □ Remove and haul away existing windows  □ Check existing windows for leaks and evidence of pest infestation  □ Install new windows and window accessories, including required caulk, stops, and fasteners		Clean-up/Final Inspection: Complete final cleanup and haul away all job related debris sest product and perform complete inspection with customer		
ription				
with Pella Lifest	yles Alum			
	Dave McCall  535 Arden Park Detroit Mi 48202  ection protection to home during installation necessary permits apport staff will be in contact with you  way existing windows ows for leaks and evidence of pest s and window accessories, including and fasteners  ription existing windows (same with Pella Lifest Hung & Picture wi  or Puty nished wood	License #  Home Phone  535 Arden Park  Defroit Mi 48202  Customer Email  Additional Consideration protection to home during installation processary permits apport staff will be in contact with you  Vay existing windows ows for leaks and evidence of pest and window accessories, including and fasteners  Clean-up/Final Insperience of pest and window accessories, including and fasteners  ription  Existing Windows  With Pella Life Styles Alumn  Hung a Picture Windows  On 15hed Wood		

All installation services are guaranteed by Lowe's labor warranty. Additional charges may apply for permit fees. Professional installation available through independent contractors licensed and registered where applicable. License numbers and certifications held by or on behalf of Lowe's Home Centers, LLC and/or Lowe's Home Centers, Inc. AL #8187; AK #39289; AR #0037290514; AZ #ROC291645; CA #991832, Bond #106055877;; CT #HIC0639387, #MCO 0903044; DE #1993102010; FL #CCC1326824, #CGC1508417, #CRC1327732, #FRO4517; GA #RBC0005306; HI #C-33489; IL #104014837; KS-Arkansas City WR-2010-0036, Wichita #5495, Johnson County #2012-6366; KY-Lexington #11562; IA #C110383; ID #RCE-38637; IN-Hammond #017105-02; LA-#LMP2481, CBC#16533, #554408; MA #148688, #35194; MD #91680-22; MI #2102144445; MN #BC629859; M5 #R17568; MT #161006; NC #70220; ND #30316; NE #23319; NM #382385; NY-New York City #1291730, #1291733, #1375178, #1351065, Nassau #H1777890000, #H1777890100, #H1777890200, Suffolk #43906-H, #48295-ME, #44066-MP, #41444-HF, Buffalo #556853, Putnam #PC2742-A, Tonawanda #CN0391, Rockland #H-11092-B6-00-00, Westchester #WC 23319-H10; NV#0079079; OH-Columbus #G5872, #HIC4565, Lancaster #500596, Warren #4266; OK #48191, 80000341, 002337; OR #202237; PA-Sunbury #751, Johnstown #0467; RI #20575; SC #G116664G118695; TN #64743, #3070; TX #TACLB24674E, #EC-29349; UT #9002087-5501; VA #2701036596A; WA #LOWESHC863DH; WV #WV014656; and WI #1133309. License number(s) and certifications may be subject to change in accordance with local or state government processes. For the most current listing of license numbers and certifications held by or on behalf of Lowe's Home Centers, LLC and related entities, please visit http://www.lowes.com/licensenumbers.

Price After All DISCOUNTS INSTAlled Price

Total Investment 4795400

47.954.00

IMPORTANT: This is an estimate only. This estimate is subject to change and does not bind you or Lowe's. This estimate is not a contract nor will it modify any future contract you may sign with Lowe's for the installation services. You may accept this proposal only by signing the appropriate Exterior Solutions Installed Sales Contract with Lowe's and making payment according to the terms and conditions therein. (Estimate good for 30 days), installation fees will be and additional charges may be based on total product required to fulfill order (including waste), which exceeds actual area square footage. If you would like to discuss the measurements or would like a copy of this document, please contact the Lowe's Store Associate. Please review your contract carefully for all charges prior to signing.

### Back to Quote



### LOWE'S HOME CENTERS, LLC #1859 23111 OUTER DRIVE ALLEN PARK, MI 48101-3100 USA (313) 633-2961



Project #:

601456972

Description:

lifestyles

Customer Name:

DAVE MCCALL

Customer Phone:

(734) 377-6528

Customer Address:

535 ARDEN PARK

DETROIT, MI 48202

USA

Line Item Frame Size Product Code Description

Unit Price Quantity Total Price

0001	Manufacturer: Pella (R) Lifestyle Series PSE			
Size = $66$ -in W x $68$ -in H	Package: No Package			
	Division: Millwork			
	Product: Windows			
	Type: Double Hungs			
	Manufacturer: Pella (R) Lifestyle Series PSE			
	Home Comfort Quote Unit Type: Configure Unit			
	Energy Star (R) Qualified Products Only: Yes - I would			
	like to view only the units that are qualified for Energy			
	Star (R).			
	Energy Star (R) Zone: Northern			
	Hinged Glass Panel Option: Without Hinged Glass Panel			
	Product Family: Full Frame Pella Products			
	Room Location: Living Room			
	Configuration: 2 Wide			
	Actual Frame Width: 66-in			
	Actual Frame Height: 68-in			
	Fits Opening Width: 66 3/4-in			
	Fits Opening Height: 68 3/4-in			
	Operation / Venting: Double Hung			
	Venting Height: Equal			
	Unit Type: Complete Unit			
	Exterior Material Type: Clad			
	Wood Type: Pine			
	Actual Base Frame Depth: 5-in			
	Actual Base Wall Depth: 3 11/16-in			
	Exterior Paint Grade: Standard EnduraClad	\$1,510.04	1	\$1,510.04

Exterior Color: Putty
Interior Finish: Unfinished
Glazing Type: Insulated
Glass Strength: Annealed
Insulated Glass Options: Low-E

Low-E Glass Style: NaturalSun Low-E Insulating Glass

Gas Filled: Argon

High Altitude: Non High Altitude

Glazing Lite Thickness: Standard Per Design

Sash Lock: Cam-Action Lock Hardware Finish: Champagne

Limited Opening Hardware: No Limited Opening

Hardware

Sash Lift: Order Sash Lift

Sash Lift Shipping Options: Shipped Separate

Sensor Option: No Integrated Sensor

Screen Option: Full Screen

Screen Color: Putty

Screen Cloth: InView (TM)

Screen Shipping Option: Shipped Separate

Grille Type: Removable Grilles
Actual Grille Bar Profile Width: 3/4-in
Grille Interior Color: Unfinished Wood
Grille Exterior Color: Unfinished Wood

Grille Pattern: Traditional

Upper Grille Division Type: Typical Lower Grille Division Type: Typical

Upper Number Wide: 3 Upper Number High: 3 Lower Number Wide: 3 Lower Number High: 3

Attachment Method: EnduraClad (R) Exterior Trim Installation Method: Full Frame Replacement

Head Exterior Trim: Brickmould Left Jamb Exterior Trim: Brickmould Right Jamb Exterior Trim: Brickmould Actual Sill Exterior Trim: 1/2-in Sill Nose

Attachment Method Application: Factory Applied Exterior Overall Width Including Trim: 68.360000 Exterior Overall Height Including Trim: 70.360000 Actual Jamb Extended Wall Depth: 3 11/16-in Wall Depth Application: Factory Applied

Is This A Remake?: No Lead Time: 24 Days Item Number: 887778

\*\*\*This price reflects a 15% Off Promotion on SOS Pella (R) Windows & Patio Doors - 11/07/19 to 12/04/19\*\*\*

02	Manufacturer: Pella (R) Lifestyle Series PSE		
$ze = 21-in W \times 68-in H$	Package: No Package		
	Division: Millwork		
<del>                                     </del>	Product: Windows		
	Type: Double Hungs		
	Manufacturer: Pella (R) Lifestyle Series PSE		
	Home Comfort Quote Unit Type; Configure Unit		
	Energy Star (R) Qualified Products Only: Yes - I would		
7: 2:	like to view only the units that are qualified for Energy		
	Star (R).		
	Energy Star (R) Zone: Northern		
	Hinged Glass Panel Option: Without Hinged Glass Panel		
	Product Family: Full Frame Pella Products		
	Room Location: Living Room		
	Configuration: 1 Wide		
	Actual Frame Width: 21-in		
	Actual Frame Height: 68-in		
	Fits Opening Width: 21 3/4-in		
	Fits Opening Height: 68 3/4-in		
	Operation / Venting: Double Hung		
	Venting Height: Equal		
	Unit Type: Complete Unit		
	Exterior Material Type: Clad		
	Wood Type: Pine		
	Actual Base Frame Depth: 5-in		
	Actual Base Wall Depth: 3 11/16-in		
	Exterior Paint Grade: Standard EnduraClad		
	Exterior Color: Putty		
	Interior Finish: Unfinished		
	Glazing Type: Insulated		
	Glass Strength: Annealed		
	Insulated Glass Options: Low-E		
	Low-E Glass Style: NaturalSun Low-E Insulating Glass		
	Gas Filled: Argon		
	High Altitude: Non High Altitude		
	Glazing Lite Thickness: Standard Per Design		
	Sash Lock: Cam-Action Lock		
	Hardware Finish: Champagne		
	Limited Opening Hardware: No Limited Opening		
	Hardware		
	Sash Lift: Order Sash Lift		
	Sash Lift Shipping Options: Shipped Separate		
	Sensor Option: No Integrated Sensor		
	Screen Option: Full Screen		
	Screen Color: Putty		
	Screen Cloth: InView (TM)		
	Screen Shipping Option: Shipped Separate		
	Grille Type: Removable Grilles	\$677.88	2 \$1,355.7

Actual Grille Bar Profile Width: 3/4-in Grille Interior Color: Unfinished Wood Grille Exterior Color: Unfinished Wood Grille Pattern: Traditional Upper Grille Division Type: Typical Lower Grille Division Type: Typical Upper Number Wide: 2 Upper Number High: 3 Lower Number Wide: 2 Lower Number High: 3 Attachment Method: EnduraClad (R) Exterior Trim Installation Method: Full Frame Replacement Head Exterior Trim: Brickmould Left Jamb Exterior Trim: Brickmould Right Jamb Exterior Trim: Brickmould Actual Sill Exterior Trim: 1/2-in Sill Nose Attachment Method Application: Factory Applied Exterior Overall Width Including Trim: 23.360000 Exterior Overall Height Including Trim: 70.360000 Actual Jamb Extended Wall Depth: 3 11/16-in Wall Depth Application: Factory Applied Is This A Remake?: No Lead Time: 24 Days Item Number: 887778 \*\*\*This price reflects a 15% Off Promotion on SOS Pella (R) Windows & Patio Doors - 11/07/19 to 12/04/19\*\*\* This quote is good 11/07/19 to 12/04/19. 0003 Manufacturer: Pella (R) Lifestyle Series PSE Size = 37-in W x 59-in H Package: No Package Division: Millwork Product: Windows Type: Double Hungs Manufacturer: Pella (R) Lifestyle Series PSE Home Comfort Quote Unit Type: Configure Unit Energy Star (R) Qualified Products Only: Yes - I would like to view only the units that are qualified for Energy Star (R). Energy Star (R) Zone: Northern Hinged Glass Panel Option: Without Hinged Glass Panel Product Family: Full Frame Pella Products Room Location: Living Room Configuration: 1 Wide Actual Frame Width: 37-in Actual Frame Height: 59-in Fits Opening Width: 37 3/4-in Fits Opening Height: 59 3/4-in \$637.17 \$2,548.68 Operation / Venting: Double Hung

Venting Height: Equal Unit Type: Complete Unit Exterior Material Type: Clad

Wood Type: Pine

Actual Base Frame Depth: 5-in Actual Base Wall Depth: 3 11/16-in Exterior Paint Grade: Standard EnduraClad

Exterior Color: Putty
Interior Finish: Unfinished
Glazing Type: Insulated
Glass Strength: Annealed
Insulated Glass Options: Low-E

Low-E Glass Style: NaturalSun Low-E Insulating Glass

Gas Filled: Argon

High Altitude: Non High Altitude

Glazing Lite Thickness: Standard Per Design

Sash Lock: Cam-Action Lock Hardware Finish: Champagne

Limited Opening Hardware: No Limited Opening

Hardware

Sash Lift: Order Sash Lift

Sash Lift Shipping Options: Shipped Separate

Sensor Option: No Integrated Sensor

Screen Option: Full Screen Screen Color: Putty

Screen Cloth: InView (TM)

Screen Shipping Option: Shipped Separate

Grille Type: Removable Grilles
Actual Grille Bar Profile Width: 3/4-in
Grille Interior Color: Unfinished Wood
Grille Exterior Color: Unfinished Wood

Grille Pattern: Traditional

Upper Grille Division Type: Typical Lower Grille Division Type: Typical

Upper Number Wide: 4 Upper Number High: 2 Lower Number Wide: 4 Lower Number High: 2

Attachment Method: EnduraClad (R) Exterior Trim Installation Method: Full Frame Replacement

Head Exterior Trim: Brickmould Left Jamb Exterior Trim: Brickmould Right Jamb Exterior Trim: Brickmould Actual Sill Exterior Trim: 1/2-in Sill Nose

Attachment Method Application: Factory Applied Exterior Overall Width Including Trim: 39.360000 Exterior Overall Height Including Trim: 61.360000 Actual Jamb Extended Wall Depth: 3 11/16-in Wall Depth Application: Factory Applied

	Is This A Remake?: No Lead Time: 24 Days Item Number: 887778		
	***This price reflects a 15% Off Promotion on SOS Pella (R) Windows & Patio Doors - 11/07/19 to 12/04/19***		
	This quote is good 11/07/19 to 12/04/19.		
0004	Manufacturer: Pella (R) Lifestyle Series PSE		11
Size = 31 1/2-in W x 59-in H	Package: No Package Division: Millwork Product: Windows Type: Double Hungs Manufacturer: Pella (R) Lifestyle Series PSE Home Comfort Quote Unit Type: Configure Unit Energy Star (R) Qualified Products Only: Yes - I would like to view only the units that are qualified for Energy Star (R). Energy Star (R) Zone: Northern Hinged Glass Panel Option: Without Hinged Glass Panel Product Family: Full Frame Pella Products Room Location: top stairs and nook Configuration: 1 Wide Actual Frame Width: 31 1/2-in Actual Frame Height: 59-in Fits Opening Width: 32 1/4-in Fits Opening Height: 59 3/4-in Operation / Venting: Double Hung Venting Height: Equal Unit Type: Complete Unit Exterior Material Type: Clad Wood Type: Pine Actual Base Frame Depth: 3 11/16-in Exterior Paint Grade: Standard EnduraClad Exterior Color: Putty Interior Finish: Unfinished Glazing Type: Insulated Glass Strength: Annealed Insulated Glass Options: Low-E Low-E Glass Style: NaturalSun Low-E Insulating Glass Gas Filled: Argon High Altitude: Non High Altitude Glazing Lite Thickness: Standard Per Design Sash Lock: Cam-Action Lock Hardware Finish: Champagne Limited Opening Hardware: No Limited Opening Hardware		
		\$564.60	3 \$1,693.80

Sash Lift: Order Sash Lift Sash Lift Shipping Options: Shipped Separate Sensor Option: No Integrated Sensor Screen Option: Full Screen Screen Color: Putty Screen Cloth: InView (TM) Screen Shipping Option: Shipped Separate Grille Type: Removable Grilles Actual Grille Bar Profile Width: 3/4-in Grille Interior Color: Unfinished Wood Grille Exterior Color: Unfinished Wood Grille Pattern: Traditional Upper Grille Division Type: Typical Lower Grille Division Type: Typical Upper Number Wide: 3 Upper Number High: 2 Lower Number Wide: 3 Lower Number High: 2 Attachment Method: EnduraClad (R) Exterior Trim Installation Method: Full Frame Replacement Head Exterior Trim: Brickmould Left Jamb Exterior Trim: Brickmould Right Jamb Exterior Trim: Brickmould Actual Sill Exterior Trim: 1/2-in Sill Nose Attachment Method Application: Factory Applied Exterior Overall Width Including Trim: 33.860000 Exterior Overall Height Including Trim: 61.360000 Actual Jamb Extended Wall Depth: 3 11/16-in Wall Depth Application: Factory Applied Is This A Remake?: No Lead Time: 24 Days Item Number: 887778 \*\*\*This price reflects a 15% Off Promotion on SOS Pella (R) Windows & Patio Doors - 11/07/19 to 12/04/19\*\*\* This quote is good 11/07/19 to 12/04/19. 0006 Manufacturer: Pella (R) Lifestyle Series PSE Size = 59-in W x 74-in H Package: No Package Division: Millwork Product: Windows Type: Double Hungs Manufacturer: Pella (R) Lifestyle Series PSE Home Comfort Quote Unit Type: Configure Unit Energy Star (R) Qualified Products Only: Yes - I would like to view only the units that are qualified for Energy Star (R). Energy Star (R) Zone: Northern \$1,536.17 \$1,536.17

Hinged Glass Panel Option: Without Hinged Glass Panel

Product Family: Full Frame Pella Products

Room Location: Kitchen
Configuration: 2 Wide
Actual Frame Width: 59-in
Actual Frame Height: 74-in
Fits Opening Width: 59 3/4-in
Fits Opening Height: 74 3/4-in
Operation / Venting: Double Hung

Venting Height: Equal Unit Type: Complete Unit Exterior Material Type: Clad

Wood Type: Pine

Actual Base Frame Depth: 5-in
Actual Base Wall Depth: 3 11/16-in

Exterior Paint Grade: Standard EnduraClad

Exterior Color: Putty
Interior Finish: Unfinished
Glazing Type: Insulated
Glass Strength: Annealed
Insulated Glass Options: Low-E

Low-E Glass Style: NaturalSun Low-E Insulating Glass

Gas Filled: Argon

High Altitude: Non High Altitude

Glazing Lite Thickness: Standard Per Design

Sash Lock: Cam-Action Lock Hardware Finish: Champagne

Limited Opening Hardware: No Limited Opening

Hardware

Sash Lift: Order Sash Lift

Sash Lift Shipping Options: Shipped Separate

Sensor Option: No Integrated Sensor

Screen Option: Full Screen

Screen Color: Putty

Screen Cloth: InView (TM)

Screen Shipping Option: Shipped Separate

Grille Type: Removable Grilles Actual Grille Bar Profile Width: 3/4-in Grille Interior Color: Unfinished Wood Grille Exterior Color: Unfinished Wood

Grille Pattern: Traditional

Upper Grille Division Type: Typical Lower Grille Division Type: Typical

Upper Number Wide: 3 Upper Number High: 3 Lower Number Wide: 3 Lower Number High: 3

Attachment Method: EnduraClad (R) Exterior Trim Installation Method: Full Frame Replacement

Head Exterior Trim: Brickmould

Left Jamb Exterior Trim: Brickmould Right Jamb Exterior Trim: Brickmould Actual Sill Exterior Trim: 1/2-in Sill Nose Attachment Method Application: Factory Applied Exterior Overall Width Including Trim: 61.360000 Exterior Overall Height Including Trim: 76.360000 Actual Jamb Extended Wall Depth: 3 11/16-in Wall Depth Application: Factory Applied Is This A Remake?: No Lead Time: 24 Days Item Number: 887778 \*\*\*This price reflects a 15% Off Promotion on SOS Pella (R) Windows & Patio Doors - 11/07/19 to 12/04/19\*\*\* This quote is good 11/07/19 to 12/04/19. 0007 Manufacturer: Pella (R) Lifestyle Series PSE  $Size = 71-in W \times 50-in H$ Package: No Package Division: Millwork Product: Windows Type: Double Hungs Manufacturer: Pella (R) Lifestyle Series PSE Home Comfort Quote Unit Type; Configure Unit Energy Star (R) Qualified Products Only: Yes - I would like to view only the units that are qualified for Energy Star (R). Energy Star (R) Zone: Northern Hinged Glass Panel Option: Without Hinged Glass Panel Product Family: Full Frame Pella Products Room Location: Kitchen Configuration: 2 Wide Actual Frame Width: 71-in Actual Frame Height: 50-in Fits Opening Width: 71 3/4-in Fits Opening Height: 50 3/4-in Operation / Venting: Double Hung Venting Height: Equal Unit Type: Complete Unit Exterior Material Type: Clad Wood Type: Pine Actual Base Frame Depth: 5-in Actual Base Wall Depth: 3 11/16-in Exterior Paint Grade: Standard EnduraClad Exterior Color: Putty Interior Finish: Unfinished Glazing Type: Insulated Glass Strength: Annealed Insulated Glass Options: Low-E \$1,307.09 \$1,307.09

Low-E Glass Style: NaturalSun Low-E Insulating Glass Gas Filled: Argon High Altitude: Non High Altitude Glazing Lite Thickness: Standard Per Design Sash Lock: Cam-Action Lock Hardware Finish: Champagne Limited Opening Hardware: No Limited Opening Hardware Sash Lift: Order Sash Lift Sash Lift Shipping Options: Shipped Separate Sensor Option: No Integrated Sensor Screen Option: Full Screen Screen Color: Putty Screen Cloth: InView (TM) Screen Shipping Option: Shipped Separate Grille Type: Removable Grilles Actual Grille Bar Profile Width: 3/4-in Grille Interior Color: Unfinished Wood Grille Exterior Color: Unfinished Wood Grille Pattern: Traditional Upper Grille Division Type: Typical Lower Grille Division Type: Typical Upper Number Wide: 3 Upper Number High: 2 Lower Number Wide: 3 Lower Number High: 2 Attachment Method: EnduraClad (R) Exterior Trim Installation Method; Full Frame Replacement Head Exterior Trim: Brickmould Left Jamb Exterior Trim: Brickmould Right Jamb Exterior Trim: Brickmould Actual Sill Exterior Trim: 1/2-in Sill Nose Attachment Method Application: Factory Applied Exterior Overall Width Including Trim: 73.360000 Exterior Overall Height Including Trim: 52.360000 Actual Jamb Extended Wall Depth: 3 11/16-in Wall Depth Application: Factory Applied Is This A Remake?: No Lead Time: 24 Days Item Number: 887778 \*\*\*This price reflects a 15% Off Promotion on SOS Pella (R) Windows & Patio Doors - 11/07/19 to 12/04/19\*\*\* This quote is good 11/07/19 to 12/04/19. 8000 Manufacturer: Pella (R) Lifestyle Series PSE Size = 63-in W x 59-in H Package: No Package Division: Millwork \$1,073.73 \$1,073.73

Product: Windows Type: Double Hungs

Manufacturer: Pella (R) Lifestyle Series PSE
Home Comfort Quote Unit Type: Configure Unit
Energy Star (R) Qualified Products Only: Yes - I would
like to view only the units that are qualified for Energy
Star (R).

Energy Star (R) Zone: Northern

Hinged Glass Panel Option: Without Hinged Glass Panel

Product Family: Full Frame Pella Products

Room Location: Kitchen
Configuration: 2 Wide
Actual Frame Width: 63-in
Actual Frame Height: 59-in
Fits Opening Width: 63 3/4-in
Fits Opening Height: 59 3/4-in
Operation / Venting: Double Hung

Venting Height: Equal Unit Type: Complete Unit Exterior Material Type: Clad

Wood Type: Pine

Actual Base Frame Depth; 5-in Actual Base Wall Depth; 3 11/16-in

Exterior Paint Grade: Standard EnduraClad

Exterior Color: Putty
Interior Finish: Unfinished
Glazing Type: Insulated
Glass Strength: Annealed
Insulated Glass Options: Low-E

Low-E Glass Style: NaturalSun Low-E Insulating Glass

Gas Filled: Argon

High Altitude: Non High Altitude

Glazing Lite Thickness: Standard Per Design

Sash Lock: Cam-Action Lock Hardware Finish: Champagne

Limited Opening Hardware: No Limited Opening

Hardware

Sash Lift: Order Sash Lift

Sash Lift Shipping Options: Shipped Separate

Sensor Option: No Integrated Sensor

Screen Option: Full Screen

Screen Color; Putty

Screen Cloth: InView (TM)

Screen Shipping Option: Shipped Separate

Grille Type: Removable Grilles

Actual Grille Bar Profile Width: 3/4-in Grille Interior Color: Unfinished Wood Grille Exterior Color: Unfinished Wood

Grille Pattern: Traditional

Upper Grille Division Type: Typical

Lower Grille Division Type: Typical Upper Number Wide: 3 Upper Number High: 2 Lower Number Wide: 3 Lower Number High: 2 Attachment Method: EnduraClad (R) Exterior Trim Installation Method: Full Frame Replacement Head Exterior Trim: Brickmould Left Jamb Exterior Trim: Brickmould Right Jamb Exterior Trim: Brickmould Actual Sill Exterior Trim: 1/2-in Sill Nose Attachment Method Application: Factory Applied Exterior Overall Width Including Trim: 65.360000 Exterior Overall Height Including Trim: 61.360000 Actual Jamb Extended Wall Depth: 3 11/16-in Wall Depth Application: Factory Applied Is This A Remake?: No Lead Time: 24 Days Item Number: 887778 \*\*\*This price reflects a 15% Off Promotion on SOS Pella (R) Windows & Patio Doors - 11/07/19 to 12/04/19\*\*\* This quote is good 11/07/19 to 12/04/19. 0009 Manufacturer: Pella (R) Lifestyle Series PSE Size = 37-in W x 59-in H Package: No Package Division: Millwork Product: Windows Type: Double Hungs Manufacturer: Pella (R) Lifestyle Series PSE Home Comfort Quote Unit Type: Configure Unit Energy Star (R) Qualified Products Only: Yes - I would like to view only the units that are qualified for Energy Star (R). Energy Star (R) Zone: Northern Hinged Glass Panel Option: Without Hinged Glass Panel Product Family: Full Frame Pella Products Room Location: powder room Configuration: I Wide Actual Frame Width: 37-in Actual Frame Height: 59-in Fits Opening Width: 37 3/4-in Fits Opening Height: 59 3/4-in Operation / Venting: Double Hung Venting Height: Equal Unit Type: Complete Unit Exterior Material Type: Clad Wood Type: Pine \$637.17 \$637.17 Actual Base Frame Depth: 5-in Actual Base Wall Depth: 3 11/16-in Exterior Paint Grade: Standard EnduraClad

Exterior Color: Putty
Interior Finish: Unfinished
Glazing Type: Insulated
Glass Strength: Annealed
Insulated Glass Options: Low-E

Low-E Glass Style: NaturalSun Low-E Insulating Glass

Gas Filled: Argon

High Altitude: Non High Altitude

Glazing Lite Thickness: Standard Per Design

Sash Lock: Cam-Action Lock Hardware Finish: Champagne

Limited Opening Hardware: No Limited Opening

Hardware

Sash Lift: Order Sash Lift

Sash Lift Shipping Options: Shipped Separate

Sensor Option: No Integrated Sensor

Screen Option: Full Screen

Screen Color: Putty

Screen Cloth: InView (TM)

Screen Shipping Option: Shipped Separate

Grille Type: Removable Grilles
Actual Grille Bar Profile Width: 3/4-in
Grille Interior Color: Unfinished Wood
Grille Exterior Color: Unfinished Wood

Grille Pattern: Traditional

Upper Grille Division Type: Typical Lower Grille Division Type: Typical

Upper Number Wide: 4 Upper Number High: 2 Lower Number Wide: 4 Lower Number High: 2

Attachment Method: EnduraClad (R) Exterior Trim Installation Method: Full Frame Replacement

Head Exterior Trim: Brickmould Left Jamb Exterior Trim: Brickmould Right Jamb Exterior Trim: Brickmould Actual Sill Exterior Trim: 1/2-in Sill Nose

Attachment Method Application: Factory Applied Exterior Overall Width Including Trim: 39.360000 Exterior Overall Height Including Trim: 61.360000 Actual Jamb Extended Wall Depth: 3 11/16-in Wall Depth Application: Factory Applied

Is This A Remake?: No Lead Time: 24 Days Item Number: 887778

	***This price reflects a 15% Off Promotion on SOS Pella (R) Windows & Patio Doors - 11/07/19 to 12/04/19***	
	This quote is good 11/07/19 to 12/04/19.	
0010	Manufacturer: Pella (R) Lifestyle Series PSE	
Size = 59-in W x 59-in H	Package: No Package Division: Millwork Product: Windows Type: Double Hungs Manufacturer: Pella (R) Lifestyle Series PSE Home Comfort Quote Unit Type: Configure Unit Energy Star (R) Qualified Products Only: Yes - I would like to view only the units that are qualified for Energy Star (R). Energy Star (R) Zone: Northern Hinged Glass Panel Option: Without Hinged Glass Panel Product Family: Full Frame Pella Products Room Location: nook Configuration: 2 Wide Actual Frame Width: 59-in Actual Frame Height: 59-in Fits Opening Width: 59 3/4-in Fits Opening Height: 59 3/4-in Operation / Venting: Double Hung Venting Height: Equal Unit Type: Complete Unit Exterior Material Type: Clad Wood Type: Pine Actual Base Frame Depth: 5-in Actual Base Wall Depth: 3 11/16-in Exterior Paint Grade: Standard EnduraClad Exterior Color: Putty Interior Finish: Unfinished Glazing Type: Insulated Glass Strength: Annealed Insulated Glass Options: Low-E Low-E Glass Style: NaturalSun Low-E Insulating Glass Gas Filled: Argon High Altitude: Non High Altitude Glazing Lite Thickness: Standard Per Design Sash Lock: Cam-Action Lock Hardware Finish: Champagne Limited Opening Hardware: No Limited Opening Hardware Sash Lift: Order Sash Lift Sash Lift: Shipping Options: Shipped Separate Sensor Option: Full Screen Screen Option: Full Screen Screen Option: Full Screen	\$1,049.64 2 \$2,099.2

Screen Cloth: InView (TM) Screen Shipping Option: Shipped Separate Grille Type: Removable Grilles Actual Grille Bar Profile Width: 3/4-in Grille Interior Color: Unfinished Wood Grille Exterior Color: Unfinished Wood Grille Pattern: Traditional Upper Grille Division Type: Typical Lower Grille Division Type: Typical Upper Number Wide: 3 Upper Number High: 2 Lower Number Wide: 3 Lower Number High: 2 Attachment Method: EnduraClad (R) Exterior Trim Installation Method: Full Frame Replacement Head Exterior Trim: Brickmould Left Jamb Exterior Trim: Brickmould Right Jamb Exterior Trim: Brickmould Actual Sill Exterior Trim: 1/2-in Sill Nose Attachment Method Application: Factory Applied Exterior Overall Width Including Trim: 61.360000 Exterior Overall Height Including Trim: 61.360000 Actual Jamb Extended Wall Depth: 3 11/16-in Wall Depth Application: Factory Applied Is This A Remake?: No Lead Time: 24 Days Item Number: 887778 \*\*\*This price reflects a 15% Off Promotion on SOS Pella (R) Windows & Patio Doors - 11/07/19 to 12/04/19\*\*\* This quote is good 11/07/19 to 12/04/19. 0011 Manufacturer: Pella (R) Lifestyle Series PSE Size = 47-in W x 29-in H Package: No Package Division: Millwork Product: Windows Type: Picture Manufacturer: Pella (R) Lifestyle Series PSE Energy Star (R) Qualified Products Only: Yes - I would like to view only the units that are qualified for Energy Star (R). Energy Star (R) Zone: Northern Hinged Glass Panel Option: Without Hinged Glass Panel Room Location: stairs Shape: Rectangle Configuration: 1 Wide Actual Frame Width: 47-in Actual Frame Height: 29-in \$535.24 \$535.24

Fits Opening Width: 47 3/4-in Fits Opening Height: 29 3/4-in Operation / Venting: Fixed Frame Unit Type: Complete Unit Exterior Material Type: Clad Wood Type: Pine Actual Base Frame Depth: 5-in Actual Base Wall Depth: 3 11/16-in Exterior Paint Grade: Standard EnduraClad Exterior Color: Putty Interior Finish: Unfinished Glazing Type: Insulated Glass Strength: Annealed Insulated Glass Options: Low-E Low-E Glass Style: NaturalSun Low-E Insulating Glass Gas Filled: Argon High Altitude: Non High Altitude Glazing Lite Thickness: Standard Per Design Grille Type: Removable Grilles Actual Grille Bar Profile Width: 3/4-in Grille Interior Color: Unfinished Wood Grille Exterior Color: Unfinished Wood Grille Pattern: Traditional Grille Division Type: Typical Number Wide: 4 Number High: 3 Attachment Method: EnduraClad (R) Exterior Trim Installation Method: Full Frame Replacement Head Exterior Trim: Brickmould Left Jamb Exterior Trim: Brickmould Right Jamb Exterior Trim: Brickmould Actual Sill Exterior Trim: 1/2-in Sill Nose Attachment Method Application: Factory Applied Exterior Overall Width Including Trim: 49,360000 Exterior Overall Height Including Trim: 31.360000 Actual Jamb Extended Wall Depth: 3 11/16-in Wall Depth Application: Factory Applied Is This A Remake?: No Lead Time: 24 Days Item Number: 887778 \*\*\*This price reflects a 15% Off Promotion on SOS Pella (R) Windows & Patio Doors - 11/07/19 to 12/04/19\*\*\* This quote is good 11/07/19 to 12/04/19. Manufacturer: Pella (R) Lifestyle Series PSE Size = 41 1/2-in W x 59-in Package: No Package H Division: Millwork \$666.56 \$666.56

Product: Windows Type: Double Hungs

Manufacturer: Pella (R) Lifestyle Series PSE
Home Comfort Quote Unit Type; Configure Unit
Energy Star (R) Qualified Products Only: Yes - I would
like to view only the units that are qualified for Energy
Star (R).

Energy Star (R) Zone: Northern

Hinged Glass Panel Option: Without Hinged Glass Panel

Product Family: Full Frame Pella Products

Room Location: stairs
Configuration: 1 Wide
Actual Frame Width: 41 1/2-in
Actual Frame Height: 59-in
Fits Opening Width: 42 1/4-in
Fits Opening Height: 59 3/4-in

Operation / Venting: Double Hung Venting Height: Equal

Unit Type: Complete Unit Exterior Material Type: Clad

Wood Type: Pine

Actual Base Frame Depth: 5-in Actual Base Wall Depth: 3 11/16-in

Exterior Paint Grade: Standard EnduraClad

Exterior Color: Putty
Interior Finish: Unfinished
Glazing Type: Insulated
Glass Strength: Annealed
Insulated Glass Options: Low-E

Low-E Glass Style: NaturalSun Low-E Insulating Glass

Gas Filled: Argon

High Altitude: Non High Altitude

Glazing Lite Thickness: Standard Per Design

Sash Lock: Cam-Action Lock Hardware Finish: Champagne

Limited Opening Hardware: No Limited Opening

Hardware

Sash Lift: Order Sash Lift

Sash Lift Shipping Options: Shipped Separate

Sensor Option: No Integrated Sensor

Screen Option: Full Screen Screen Color: Putty

Screen Cloth: InView (TM)

Screen Shipping Option: Shipped Separate

Grille Type: Removable Grilles

Actual Grille Bar Profile Width: 3/4-in Grille Interior Color: Unfinished Wood Grille Exterior Color: Unfinished Wood

Grille Pattern: Traditional

Upper Grille Division Type: Typical

Lower Grille Division Type: Typical Upper Number Wide: 4 Upper Number High: 2 Lower Number Wide: 4 Lower Number High: 2 Attachment Method: EnduraClad (R) Exterior Trim Installation Method: Full Frame Replacement Head Exterior Trim: Brickmould Left Jamb Exterior Trim: Brickmould Right Jamb Exterior Trim: Brickmould Actual Sill Exterior Trim: 1/2-in Sill Nose Attachment Method Application: Factory Applied Exterior Overall Width Including Trim: 43.860000 Exterior Overall Height Including Trim: 61.360000 Actual Jamb Extended Wall Depth: 3 11/16-in Wall Depth Application: Factory Applied Is This A Remake?: No Lead Time: 24 Days Item Number: 887778 \*\*\*This price reflects a 15% Off Promotion on SOS Pella (R) Windows & Patio Doors - 11/07/19 to 12/04/19\*\*\* This quote is good 11/07/19 to 12/04/19. 0013 Manufacturer: Pella (R) Lifestyle Series PSE Size = 33-in W x 55-in H Package: No Package Division: Millwork Product: Windows Type: Double Hungs Manufacturer: Pella (R) Lifestyle Series PSE Home Comfort Quote Unit Type: Configure Unit Energy Star (R) Qualified Products Only: Yes - I would like to view only the units that are qualified for Energy Star (R). Energy Star (R) Zone: Northern Hinged Glass Panel Option: Without Hinged Glass Panel Product Family: Full Frame Pella Products Room Location: Master Bedroom Configuration: 1 Wide Actual Frame Width: 33-in Actual Frame Height: 55-in Fits Opening Width: 33 3/4-in Fits Opening Height: 55 3/4-in Operation / Venting: Double Hung Venting Height: Equal Unit Type: Complete Unit Exterior Material Type: Clad Wood Type: Pine \$671.87 \$2,015.61 Actual Base Frame Depth: 5-in Actual Base Wall Depth: 3 11/16-in Exterior Paint Grade: Standard EnduraClad

Exterior Color: Putty
Interior Finish: Unfinished
Glazing Type: Insulated
Glass Strength: Annealed
Insulated Glass Options: Low-E

Low-E Glass Style: NaturalSun Low-E Insulating Glass

Gas Filled: Argon

High Altitude: Non High Altitude

Glazing Lite Thickness: Standard Per Design

Sash Lock: Cam-Action Lock Hardware Finish: Champagne

Limited Opening Hardware: No Limited Opening

Hardware

Sash Lift: Order Sash Lift

Sash Lift Shipping Options: Shipped Separate

Sensor Option: No Integrated Sensor

Screen Option: Full Screen Screen Color: Putty

Screen Cloth: InView (TM)

Screen Shipping Option: Shipped Separate

Grille Type: Removable Grilles
Actual Grille Bar Profile Width: 3/4-in
Grille Interior Color: Unfinished Wood
Grille Exterior Color: Unfinished Wood

Grille Pattern: Traditional

Upper Grille Division Type: Typical Lower Grille Division Type: Typical

Upper Number Wide: 3 Upper Number High: 2 Lower Number Wide: 3 Lower Number High: 2

Attachment Method: EnduraClad (R) Exterior Trim Installation Method: Full Frame Replacement

Head Exterior Trim: Brickmould Left Jamb Exterior Trim: Brickmould Right Jamb Exterior Trim: Brickmould Actual Sill Exterior Trim: 1/2-in Sill Nose

Attachment Method Application: Factory Applied Exterior Overall Width Including Trim: 35.360000 Exterior Overall Height Including Trim: 57.360000 Actual Jamb Extended Wall Depth: 3 11/16-in Wall Depth Application: Factory Applied

Is This A Remake?: No Lead Time: 24 Days Item Number: 887778

	***This price reflects a 15% Off Promotion on SOS Pella (R) Windows & Patio Doors - 11/07/19 to 12/04/19***  This quote is good 11/07/19 to 12/04/19.				
0014					
0014 Size = 66-in W x 55-in H	Manufacturer: Pella (R) Lifestyle Series PSE  Package: No Package Division: Millwork Product: Windows Type: Double Hungs Manufacturer: Pella (R) Lifestyle Series PSE Home Comfort Quote Unit Type: Configure Unit Energy Star (R) Qualified Products Only: Yes - I would like to view only the units that are qualified for Energy Star (R). Energy Star (R) Zone: Northern Hinged Glass Panel Option: Without Hinged Glass Panel Product Family: Full Frame Pella Products Room Location: Master Bedroom Configuration: 2 Wide Actual Frame Width: 66-in Actual Frame Height: 55-in Fits Opening Width: 66 3/4-in Fits Opening Height: 55 3/4-in Operation / Venting: Double Hung Venting Height: Equal Unit Type: Complete Unit Exterior Material Type: Clad Wood Type: Pine Actual Base Frame Depth: 5-in Actual Base Wall Depth: 3 11/16-in Exterior Paint Grade: Standard EnduraClad Exterior Color: Putty Interior Finish: Unfinished Glazing Type: Insulated Glass Strength: Annealed Insulated Glass Options: Low-E Low-E Glass Style: NaturalSun Low-E Insulating Glass Gas Filled: Argon High Altitude: Non High Altitude Glazing Lite Thickness: Standard Per Design Sash Lock: Cam-Action Lock Hardware Finish: Champagne Limited Opening Hardware: No Limited Opening Hardware Sash Lift: Order Sash Lift Sash Lift Shipping Options: Shipped Separate Sensor Option: Full Screen				
	Screen Color: Putty	\$1,293.98	2	\$2,587.96	

Screen Cloth: InView (TM)

Screen Shipping Option: Shipped Separate

Grille Type: Removable Grilles

Actual Grille Bar Profile Width: 3/4-in Grille Interior Color: Unfinished Wood Grille Exterior Color: Unfinished Wood

Grille Pattern: Traditional

Upper Grille Division Type: Typical Lower Grille Division Type: Typical

Upper Number Wide: 3 Upper Number High: 2 Lower Number Wide: 3 Lower Number High: 2

Attachment Method: EnduraClad (R) Exterior Trim Installation Method: Full Frame Replacement

Head Exterior Trim: Brickmould Left Jamb Exterior Trim: Brickmould Right Jamb Exterior Trim: Brickmould Actual Sill Exterior Trim: 1/2-in Sill Nose

Attachment Method Application: Factory Applied Exterior Overall Width Including Trim: 68.360000 Exterior Overall Height Including Trim: 57.360000 Actual Jamb Extended Wall Depth: 3 11/16-in Wall Depth Application: Factory Applied

Is This A Remake?: No Lead Time: 24 Days Item Number: 887778

\*\*\*This price reflects a 15% Off Promotion on SOS Pella (R) Windows & Patio Doors - 11/07/19 to 12/04/19\*\*\*


This quote is good 11/07/19 to 12/04/19.

#### 0015

Manufacturer: Pella (R) Lifestyle Series PSE

Size = 88 1/2-in W x 61 1/2-Package: No Package

in H



Package: No Package
Division: Millwork
Product: Windows
Type: Double Hungs

Manufacturer: Pella (R) Lifestyle Series PSE
Home Comfort Quote Unit Type: Configure Unit
Energy Star (R) Qualified Products Only: Yes - I would
like to view only the units that are qualified for Energy
Star (R).

Energy Star (R) Zone: Northern

Hinged Glass Panel Option: Without Hinged Glass Panel

Product Family: Full Frame Pella Products

Room Location: Bedroom 1 Configuration: 3 Wide Actual Frame Width: 88 1/2-in

\$1,591.64

\$1,591.64

Actual Frame Height: 61 1/2-in Fits Opening Width: 89 1/4-in Fits Opening Height: 62 1/4-in Operation / Venting: Double Hung

Venting Height: Equal Unit Type: Complete Unit Exterior Material Type: Clad

Wood Type: Pine

Actual Base Frame Depth: 5-in Actual Base Wall Depth: 3 11/16-in

Exterior Paint Grade: Standard EnduraClad

Exterior Color: Putty
Interior Finish: Unfinished
Glazing Type: Insulated
Glass Strength: Annealed
Insulated Glass Options: Low-E

Low-E Glass Style: NaturalSun Low-E Insulating Glass

Gas Filled: Argon

High Altitude: Non High Altitude

Glazing Lite Thickness: Standard Per Design

Sash Lock: Cam-Action Lock Hardware Finish: Champagne

Limited Opening Hardware: No Limited Opening

Hardware

Sash Lift: Order Sash Lift

Sash Lift Shipping Options: Shipped Separate

Sensor Option: No Integrated Sensor

Screen Option: Full Screen

Screen Color: Putty

Screen Cloth: InView (TM)

Screen Shipping Option: Shipped Separate

Grille Type: Removable Grilles
Actual Grille Bar Profile Width: 3/4-in
Grille Interior Color: Unfinished Wood
Grille Exterior Color: Unfinished Wood

Grille Pattern: Traditional

Upper Grille Division Type: Typical Lower Grille Division Type: Typical

Upper Number Wide: 3 Upper Number High: 2 Lower Number Wide: 3 Lower Number High: 2

Attachment Method: EnduraClad (R) Exterior Trim Installation Method: Full Frame Replacement

Head Exterior Trim: Brickmould
Left Jamb Exterior Trim: Brickmould
Right Jamb Exterior Trim: Brickmould
Actual Sill Exterior Trim: 1/2-in Sill Nose

Attachment Method Application: Factory Applied Exterior Overall Width Including Trim: 90.860000

Exterior Overall Height Including Trim: 63.860000 Actual Jamb Extended Wall Depth: 3 11/16-in Wall Depth Application: Factory Applied Is This A Remake?: No Lead Time: 24 Days Item Number: 887778 \*\*\*This price reflects a 15% Off Promotion on SOS Pella (R) Windows & Patio Doors - 11/07/19 to 12/04/19\*\*\* This quote is good 11/07/19 to 12/04/19. 0016 Manufacturer: Pella (R) Lifestyle Series PSE Size = 34-in W x 52-in H Package: No Package Division: Millwork Product: Windows Type: Double Hungs Manufacturer: Pella (R) Lifestyle Series PSE Home Comfort Quote Unit Type: Configure Unit Energy Star (R) Qualified Products Only: Yes - I would like to view only the units that are qualified for Energy Star (R). Energy Star (R) Zone: Northern Hinged Glass Panel Option: Without Hinged Glass Panel Product Family: Full Frame Pella Products Room Location: Bedroom 1 Configuration: 1 Wide Actual Frame Width: 34-in Actual Frame Height: 52-in Fits Opening Width: 34 3/4-in Fits Opening Height: 52 3/4-in Operation / Venting: Double Hung Venting Height: Equal Unit Type: Complete Unit Exterior Material Type: Clad Wood Type: Pine Actual Base Frame Depth: 5-in Actual Base Wall Depth: 3 11/16-in Exterior Paint Grade: Standard EnduraClad Exterior Color: Putty Interior Finish: Unfinished Glazing Type: Insulated Glass Strength: Annealed Insulated Glass Options: Low-E Low-E Glass Style: NaturalSun Low-E Insulating Glass Gas Filled: Argon High Altitude: Non High Altitude Glazing Lite Thickness: Standard Per Design Sash Lock: Cam-Action Lock \$675.57 \$675.57

Hardware Finish: Champagne Limited Opening Hardware: No Limited Opening Hardware Sash Lift: Order Sash Lift Sash Lift Shipping Options: Shipped Separate Sensor Option: No Integrated Sensor Screen Option: Full Screen Screen Color: Putty Screen Cloth: InView (TM) Screen Shipping Option: Shipped Separate Grille Type: Removable Grilles Actual Grille Bar Profile Width: 3/4-in Grille Interior Color: Unfinished Wood Grille Exterior Color: Unfinished Wood Grille Pattern: Traditional Upper Grille Division Type: Typical Lower Grille Division Type: Typical Upper Number Wide: 3 Upper Number High: 2 Lower Number Wide: 3 Lower Number High: 2 Attachment Method: EnduraClad (R) Exterior Trim Installation Method: Full Frame Replacement Head Exterior Trim: Brickmould Left Jamb Exterior Trim: Brickmould Right Jamb Exterior Trim: Brickmould Actual Sill Exterior Trim: 1/2-in Sill Nose Attachment Method Application: Factory Applied Exterior Overall Width Including Trim: 36.360000 Exterior Overall Height Including Trim: 54.360000 Actual Jamb Extended Wall Depth: 3 11/16-in Wall Depth Application: Factory Applied Is This A Remake?: No Lead Time: 24 Days Item Number: 887778 \*\*\*This price reflects a 15% Off Promotion on SOS Pella (R) Windows & Patio Doors - 11/07/19 to 12/04/19\*\*\* This quote is good 11/07/19 to 12/04/19. 0017 Manufacturer: Pella (R) Lifestyle Series PSE Size = 79-in W x 55-in H Package: No Package Division: Millwork Product: Windows Type: Double Hungs Manufacturer: Pella (R) Lifestyle Series PSE Home Comfort Quote Unit Type: Configure Unit Energy Star (R) Qualified Products Only: Yes - I would \$1,460.36 \$1,460.36

+	+	-	+

like to view only the units that are qualified for Energy

Star (R).

Energy Star (R) Zone: Northern

Hinged Glass Panel Option: Without Hinged Glass Panel

Product Family: Full Frame Pella Products

Room Location: Bedroom 2 Configuration: 2 Wide Actual Frame Width: 79-in Actual Frame Height: 55-in Fits Opening Width: 79 3/4-in Fits Opening Height: 55 3/4-in Operation / Venting: Double Hung

Venting Height: Equal Unit Type: Complete Unit Exterior Material Type: Clad

Wood Type: Pine

Actual Base Frame Depth: 5-in
Actual Base Wall Depth: 3 11/16-in
Exterior Paint Grade: Standard EnduraClad

Exterior Color: Putty
Interior Finish: Unfinished
Glazing Type: Insulated
Glass Strength: Annealed
Insulated Glass Options: Low-E

Low-E Glass Style: NaturalSun Low-E Insulating Glass

Gas Filled: Argon

High Altitude: Non High Altitude

Glazing Lite Thickness: Standard Per Design

Sash Lock: Cam-Action Lock Hardware Finish: Champagne

Limited Opening Hardware: No Limited Opening

Hardware

Sash Lift: Order Sash Lift

Sash Lift Shipping Options: Shipped Separate

Sensor Option: No Integrated Sensor

Screen Option: Full Screen

Screen Color: Putty

Screen Cloth: InView (TM)

Screen Shipping Option: Shipped Separate

Grille Type: Removable Grilles
Actual Grille Bar Profile Width: 3/4-in
Grille Interior Color: Unfinished Wood
Grille Exterior Color: Unfinished Wood

Grille Pattern: Traditional

Upper Grille Division Type: Typical Lower Grille Division Type: Typical

Upper Number Wide: 4 Upper Number High: 2 Lower Number Wide: 4 Lower Number High: 2

Attachment Method: EnduraClad (R) Exterior Trim Installation Method: Full Frame Replacement Head Exterior Trim; Brickmould Left Jamb Exterior Trim: Brickmould Right Jamb Exterior Trim: Brickmould Actual Sill Exterior Trim: 1/2-in Sill Nose Attachment Method Application: Factory Applied Exterior Overall Width Including Trim: 81.360000 Exterior Overall Height Including Trim: 57.360000 Actual Jamb Extended Wall Depth: 3 11/16-in Wall Depth Application: Factory Applied Is This A Remake?: No Lead Time: 24 Days Item Number: 887778 \*\*\*This price reflects a 15% Off Promotion on SOS Pella (R) Windows & Patio Doors - 11/07/19 to 12/04/19\*\*\* This quote is good 11/07/19 to 12/04/19. 0018 Manufacturer: Pella (R) Lifestyle Series PSE Size =  $31 \frac{1}{2}$ -in W x 55-in Package: No Package Division: Millwork Product: Windows Type: Double Hungs Manufacturer: Pella (R) Lifestyle Series PSE Home Comfort Quote Unit Type: Configure Unit Energy Star (R) Qualified Products Only: Yes - I would like to view only the units that are qualified for Energy Star (R). Energy Star (R) Zone; Northern Hinged Glass Panel Option: Without Hinged Glass Panel Product Family: Full Frame Pella Products Room Location: Bedroom 2 Configuration: 1 Wide Actual Frame Width: 31 1/2-in Actual Frame Height: 55-in Fits Opening Width: 32 1/4-in Fits Opening Height: 55 3/4-in Operation / Venting: Double Hung Venting Height: Equal Unit Type: Complete Unit Exterior Material Type: Clad Wood Type: Pine Actual Base Frame Depth: 5-in Actual Base Wall Depth: 3 11/16-in Exterior Paint Grade: Standard EnduraClad Exterior Color: Putty Interior Finish: Unfinished \$665.13 \$665.13 Glazing Type: Insulated Glass Strength: Annealed Insulated Glass Options: Low-E

Low-E Glass Style: NaturalSun Low-E Insulating Glass

Gas Filled: Argon

High Altitude: Non High Altitude

Glazing Lite Thickness: Standard Per Design

Sash Lock: Cam-Action Lock Hardware Finish: Champagne

Limited Opening Hardware: No Limited Opening

Hardware

Sash Lift: Order Sash Lift

Sash Lift Shipping Options: Shipped Separate

Sensor Option: No Integrated Sensor

Screen Option: Full Screen Screen Color: Putty

Screen Cloth: InView (TM)

Screen Shipping Option: Shipped Separate

Grille Type: Removable Grilles

Actual Grille Bar Profile Width: 3/4-in Grille Interior Color: Unfinished Wood Grille Exterior Color: Unfinished Wood

Grille Pattern: Traditional

Upper Grille Division Type: Typical Lower Grille Division Type: Typical

Upper Number Wide: 3 Upper Number High: 2 Lower Number Wide: 3 Lower Number High: 2

Attachment Method: EnduraClad (R) Exterior Trim Installation Method: Full Frame Replacement

Head Exterior Trim: Brickmould Left Jamb Exterior Trim: Brickmould Right Jamb Exterior Trim: Brickmould Actual Sill Exterior Trim: 1/2-in Sill Nose

Attachment Method Application: Factory Applied Exterior Overall Width Including Trim: 33.860000 Exterior Overall Height Including Trim: 57.360000 Actual Jamb Extended Wall Depth: 3 11/16-in Wall Depth Application: Factory Applied

Is This A Remake?: No Lead Time: 24 Days Item Number: 887778

\*\*\*This price reflects a 15% Off Promotion on SOS Pella (R) Windows & Patio Doors - 11/07/19 to 12/04/19\*\*\*

This quote is good 11/07/19 to 12/04/19.

0019	Manufacturer: Pella (R) Lifestyle Series PSE	
Size = $36$ -in W x $55$ -in H	Package: No Package	
	Division: Millwork	
	Product: Windows	
	Type: Double Hungs	
	Manufacturer: Pella (R) Lifestyle Series PSE	
	Home Comfort Quote Unit Type: Configure Unit	
	Energy Star (R) Qualified Products Only: Yes - I would	
	like to view only the units that are qualified for Energy	
	Star (R).	
	Energy Star (R) Zone: Northern	
	Hinged Glass Panel Option: Without Hinged Glass Panel	
	Product Family: Full Frame Pella Products	, 11
	Room Location: Bedroom 3	
	Configuration: 1 Wide	
	Actual Frame Width: 36-in	
	Actual Frame Height: 55-in	
	Fits Opening Width: 36 3/4-in	
	Fits Opening Height: 55 3/4-in	
	Operation / Venting: Double Hung	
	Venting Height: Equal	
	Unit Type: Complete Unit	
	Exterior Material Type: Clad	
	Wood Type: Pine	
	Actual Base Frame Depth: 5-in	
	Actual Base Wall Depth: 3 11/16-in	
	Exterior Paint Grade: Standard EnduraClad	
	Exterior Color: Putty	13
	Interior Finish: Unfinished	
	Glazing Type: Insulated	
	Glass Strength: Annealed	
	Insulated Glass Options: Low-E	
	Low-E Glass Style: NaturalSun Low-E Insulating Glass	
	Gas Filled: Argon	
	High Altitude: Non High Altitude	
	Glazing Lite Thickness: Standard Per Design	
	Sash Lock: Cam-Action Lock	
	Hardware Finish: Champagne	
	Limited Opening Hardware: No Limited Opening	
	Hardware	
	Sash Lift: Order Sash Lift	
	Sash Lift Shipping Options: Shipped Separate	
	Sensor Option: No Integrated Sensor	
	Screen Option: Full Screen	
	Screen Color: Putty	[1]
	Screen Cloth: InView (TM)	
	Screen Shipping Option: Shipped Separate	
	Grille Type: Removable Grilles	
	Actual Grille Bar Profile Width: 3/4-in	
	Grille Interior Color: Unfinished Wood	\$705.67 2 \$1.411.34

Grille Exterior Color: Unfinished Wood Grille Pattern: Traditional Upper Grille Division Type: Typical Lower Grille Division Type: Typical Upper Number Wide: 3 Upper Number High: 2 Lower Number Wide: 3 Lower Number High: 2 Attachment Method; EnduraClad (R) Exterior Trim Installation Method: Full Frame Replacement Head Exterior Trim: Brickmould Left Jamb Exterior Trim: Brickmould Right Jamb Exterior Trim: Brickmould Actual Sill Exterior Trim: 1/2-in Sill Nose Attachment Method Application: Factory Applied Exterior Overall Width Including Trim: 38.360000 Exterior Overall Height Including Trim: 57,360000 Actual Jamb Extended Wall Depth: 3 11/16-in Wall Depth Application: Factory Applied Is This A Remake?: No Lead Time: 24 Days Item Number: 887778 \*\*\*This price reflects a 15% Off Promotion on SOS Pella (R) Windows & Patio Doors - 11/07/19 to 12/04/19\*\*\* This quote is good 11/07/19 to 12/04/19. 0020 Manufacturer: Pella (R) Lifestyle Series PSE Size =  $27 \frac{1}{2} - in W \times 55 - in$ Package: No Package Division: Millwork Product: Windows Type: Double Hungs Manufacturer: Pella (R) Lifestyle Series PSE Home Comfort Quote Unit Type: Configure Unit Energy Star (R) Qualified Products Only: Yes - I would like to view only the units that are qualified for Energy Star (R). Energy Star (R) Zone: Northern Hinged Glass Panel Option: Without Hinged Glass Panel Product Family: Full Frame Pella Products Room Location: laundry Configuration: 1 Wide Actual Frame Width: 27 1/2-in Actual Frame Height: 55-in Fits Opening Width: 28 1/4-in Fits Opening Height: 55 3/4-in Operation / Venting: Double Hung Venting Height: Equal \$641.06 \$641.06 Unit Type: Complete Unit Exterior Material Type: Clad

Wood Type: Pine

Actual Base Frame Depth: 5-in Actual Base Wall Depth: 3 11/16-in Exterior Paint Grade: Standard EnduraClad

Exterior Color: Putty
Interior Finish: Unfinished
Glazing Type: Insulated
Glass Strength: Annealed
Insulated Glass Options: Low-E

Low-E Glass Style: NaturalSun Low-E Insulating Glass

Gas Filled: Argon

High Altitude: Non High Altitude

Glazing Lite Thickness: Standard Per Design

Sash Lock: Cam-Action Lock Hardware Finish: Champagne

Limited Opening Hardware: No Limited Opening

Hardware

Sash Lift: Order Sash Lift

Sash Lift Shipping Options: Shipped Separate

Sensor Option: No Integrated Sensor

Screen Option: Full Screen

Screen Color: Putty

Screen Cloth: InView (TM)

Screen Shipping Option: Shipped Separate

Grille Type: Removable Grilles Actual Grille Bar Profile Width: 3/4-in Grille Interior Color: Unfinished Wood Grille Exterior Color: Unfinished Wood

Grille Pattern: Traditional

Upper Grille Division Type: Typical Lower Grille Division Type: Typical

Upper Number Wide: 3 Upper Number High: 2 Lower Number Wide: 3 Lower Number High: 2

Attachment Method: EnduraClad (R) Exterior Trim Installation Method: Full Frame Replacement

Head Exterior Trim: Brickmould Left Jamb Exterior Trim: Brickmould Right Jamb Exterior Trim: Brickmould Actual Sill Exterior Trim: 1/2-in Sill Nose

Attachment Method Application: Factory Applied Exterior Overall Width Including Trim: 29.860000 Exterior Overall Height Including Trim: 57.360000 Actual Jamb Extended Wall Depth: 3 11/16-in Wall Depth Application: Factory Applied

Is This A Remake?: No Lead Time: 24 Days

	Item Number: 887778			
	***This price reflects a 15% Off Promotion on SOS Pella (R) Windows & Patio Doors - 11/07/19 to 12/04/19***  This quote is good 11/07/19 to 12/04/19.			
0021				
Size = $25$ -in W x $55$ -in H	Manufacturer: Pella (R) Lifestyle Series PSE Package: No Package			
	Division: Millwork Product: Windows Type: Double Hungs Manufacturer: Pella (R) Lifestyle Series PSE Home Comfort Quote Unit Type: Configure Unit Energy Star (R) Qualified Products Only: Yes - I would like to view only the units that are qualified for Energy Star (R). Energy Star (R) Zone: Northern Hinged Glass Panel Option: Without Hinged Glass Panel Product Family: Full Frame Pella Products Room Location: I aundery area Configuration: 1 Wide Actual Frame Width: 25-in Actual Frame Height: 55-in Fits Opening Width: 25 3/4-in Fits Opening Height: 55 3/4-in Operation / Venting: Double Hung Venting Height: Equal Unit Type: Complete Unit Exterior Material Type: Clad Wood Type: Pine Actual Base Frame Depth: 5-in Actual Base Wall Depth: 3 11/16-in Exterior Paint Grade: Standard EnduraClad			
	Exterior Color: Putty Interior Finish: Unfinished Glazing Type: Insulated Glass Strength: Annealed Insulated Glass Options; Low-E Low-E Glass Style: NaturalSun Low-E Insulating Glass Gas Filled: Argon High Altitude: Non High Altitude Glazing Lite Thickness: Standard Per Design Sash Lock: Cam-Action Lock Hardware Finish: Champagne Limited Opening Hardware: No Limited Opening			
	Hardware Sash Lift: Order Sash Lift			
	Sash Lift Shipping Options: Shipped Separate	\$597.68	3	\$1,793.0

Sensor Option: No Integrated Sensor Screen Option: Full Screen Screen Color: Putty Screen Cloth: InView (TM) Screen Shipping Option: Shipped Separate Grille Type: Removable Grilles Actual Grille Bar Profile Width: 3/4-in Grille Interior Color: Unfinished Wood Grille Exterior Color: Unfinished Wood Grille Pattern: Traditional Upper Grille Division Type: Typical Lower Grille Division Type: Typical Upper Number Wide: 2 Upper Number High: 2 Lower Number Wide: 2 Lower Number High: 2 Attachment Method: EnduraClad (R) Exterior Trim Installation Method: Full Frame Replacement Head Exterior Trim: Brickmould Left Jamb Exterior Trim: Brickmould Right Jamb Exterior Trim: Brickmould Actual Sill Exterior Trim: 1/2-in Sill Nose Attachment Method Application: Factory Applied Exterior Overall Width Including Trim: 27.360000 Exterior Overall Height Including Trim: 57.360000 Actual Jamb Extended Wall Depth: 3 11/16-in Wall Depth Application: Factory Applied Is This A Remake?: No Lead Time: 24 Days Item Number: 887778 \*\*\*This price reflects a 15% Off Promotion on SOS Pella (R) Windows & Patio Doors - 11/07/19 to 12/04/19\*\*\* This quote is good 11/07/19 to 12/04/19. 0022 Manufacturer: Pella (R) Lifestyle Series PSE Size = 26-in W x 62-in H Package: No Package Division: Millwork Product: Windows Type: Double Hungs Manufacturer: Pella (R) Lifestyle Series PSE Home Comfort Quote Unit Type: Configure Unit Energy Star (R) Qualified Products Only: Yes - I would like to view only the units that are qualified for Energy Star (R). Energy Star (R) Zone: Northern Hinged Glass Panel Option: Without Hinged Glass Panel Product Family: Full Frame Pella Products \$1,343.74 \$671.87

Room Location: back bay
Configuration: 1 Wide
Actual Frame Width: 26-in
Actual Frame Height: 62-in
Fits Opening Width: 26 3/4-in
Fits Opening Height: 62 3/4-in
Operation / Venting: Double Hung

Venting Height: Equal Unit Type: Complete Unit Exterior Material Type: Clad

Wood Type: Pine

Actual Base Frame Depth: 5-in Actual Base Wall Depth: 3 11/16-in

Exterior Paint Grade: Standard EnduraClad

Exterior Color: Putty
Interior Finish: Unfinished
Glazing Type: Insulated
Glass Strength: Annealed
Insulated Glass Options: Low-E

Low-E Glass Style: NaturalSun Low-E Insulating Glass

Gas Filled: Argon

High Altitude: Non High Altitude

Glazing Lite Thickness: Standard Per Design

Sash Lock: Cam-Action Lock Hardware Finish: Champagne

Limited Opening Hardware: No Limited Opening

Hardware

Sash Lift: Order Sash Lift

Sash Lift Shipping Options: Shipped Separate

Sensor Option: No Integrated Sensor

Screen Option: Full Screen Screen Color: Putty Screen Cloth: InView (TM)

Screen Shipping Option: Shipped Separate

Grille Type: Removable Grilles
Actual Grille Bar Profile Width: 3/4-in
Grille Interior Color: Unfinished Wood
Grille Exterior Color: Unfinished Wood

Grille Pattern: Traditional

Upper Grille Division Type: Typical Lower Grille Division Type: Typical

Upper Number Wide: 3 Upper Number High: 2 Lower Number Wide: 3 Lower Number High: 2

Attachment Method: EnduraClad (R) Exterior Trim Installation Method: Full Frame Replacement

Head Exterior Trim: Brickmould Left Jamb Exterior Trim: Brickmould Right Jamb Exterior Trim: Brickmould

Actual Sill Exterior Trim: 1/2-in Sill Nose Attachment Method Application: Factory Applied Exterior Overall Width Including Trim: 28.360000 Exterior Overall Height Including Trim: 64,360000 Actual Jamb Extended Wall Depth: 3 11/16-in Wall Depth Application: Factory Applied Is This A Remake?: No Lead Time: 24 Days Item Number: 887778 \*\*\*This price reflects a 15% Off Promotion on SOS Pella (R) Windows & Patio Doors - 11/07/19 to 12/04/19\*\*\* This quote is good 11/07/19 to 12/04/19. 0023 Manufacturer: Pella (R) Lifestyle Series PSE Size = 62-in W x 62-in H Package: No Package Division: Millwork Product: Windows Type: Picture Manufacturer: Pella (R) Lifestyle Series PSE Energy Star (R) Qualified Products Only: Yes - I would like to view only the units that are qualified for Energy Star (R). Energy Star (R) Zone: Northern Hinged Glass Panel Option: Without Hinged Glass Panel Room Location: back bay Shape: Rectangle Configuration: I Wide Actual Frame Width: 62-in Actual Frame Height: 62-in Fits Opening Width: 62 3/4-in Fits Opening Height: 62 3/4-in Operation / Venting: Fixed Frame Unit Type: Complete Unit Exterior Material Type: Clad Wood Type: Pine Actual Base Frame Depth: 5-in Actual Base Wall Depth: 3 11/16-in Exterior Paint Grade: Standard EnduraClad Exterior Color: Putty Interior Finish: Unfinished Glazing Type: Insulated Glass Strength: Annealed Insulated Glass Options: Low-E Low-E Glass Style: NaturalSun Low-E Insulating Glass Gas Filled: Argon High Altitude: Non High Altitude Glazing Lite Thickness: Standard Per Design \$804.20 \$804.20

Grille Type: Removable Grilles Actual Grille Bar Profile Width: 3/4-in Grille Interior Color: Unfinished Wood Grille Exterior Color: Unfinished Wood Grille Pattern: Traditional Grille Division Type: Typical Number Wide: 4 Number High: 4 Attachment Method: EnduraClad (R) Exterior Trim Installation Method: Full Frame Replacement Head Exterior Trim: Brickmould Left Jamb Exterior Trim: Brickmould Right Jamb Exterior Trim: Brickmould Actual Sill Exterior Trim: 1/2-in Sill Nose Attachment Method Application: Factory Applied Exterior Overall Width Including Trim: 64.360000 Exterior Overall Height Including Trim: 64.360000 Actual Jamb Extended Wall Depth: 3 11/16-in Wall Depth Application: Factory Applied Is This A Remake?: No Lead Time: 24 Days Item Number: 887778 \*\*\*This price reflects a 15% Off Promotion on SOS Pella (R) Windows & Patio Doors - 11/07/19 to 12/04/19\*\*\* This quote is good 11/07/19 to 12/04/19. 0024 Manufacturer: Pella (R) Lifestyle Series PSE Size = 34-in W x 52-in H Package: No Package Division: Millwork Product: Windows Type: Double Hungs Manufacturer: Pella (R) Lifestyle Series PSE Home Comfort Quote Unit Type: Configure Unit Energy Star (R) Qualified Products Only: Yes - I would like to view only the units that are qualified for Energy Star (R). Energy Star (R) Zone: Northern Hinged Glass Panel Option: Without Hinged Glass Panel Product Family: Full Frame Pella Products Room Location: Bedroom 1 Configuration: I Wide Actual Frame Width: 34-in Actual Frame Height: 52-in Fits Opening Width: 34 3/4-in Fits Opening Height: 52 3/4-in Operation / Venting: Double Hung Venting Height: Equal \$675.57 \$675.57 Unit Type: Complete Unit Exterior Material Type: Clad

Wood Type: Pine

Actual Base Frame Depth: 5-in Actual Base Wall Depth: 3 11/16-in Exterior Paint Grade: Standard EnduraClad

Exterior Color: Putty
Interior Finish: Unfinished
Glazing Type: Insulated
Glass Strength: Annealed
Insulated Glass Options: Low-E

Low-E Glass Style: NaturalSun Low-E Insulating Glass

Gas Filled: Argon

High Altitude: Non High Altitude

Glazing Lite Thickness: Standard Per Design

Sash Lock: Cam-Action Lock Hardware Finish: Champagne

Limited Opening Hardware: No Limited Opening

Hardware

Sash Lift: Order Sash Lift

Sash Lift Shipping Options: Shipped Separate

Sensor Option: No Integrated Sensor

Screen Option: Full Screen Screen Color: Putty Screen Cloth: InView (TM)

Screen Shipping Option: Shipped Separate

Grille Type: Removable Grilles
Actual Grille Bar Profile Width: 3/4-in
Grille Interior Color: Unfinished Wood
Grille Exterior Color: Unfinished Wood

Grille Pattern: Traditional

Upper Grille Division Type: Typical Lower Grille Division Type: Typical

Upper Number Wide: 3 Upper Number High: 2 Lower Number Wide: 3 Lower Number High: 2

Attachment Method: EnduraClad (R) Exterior Trim Installation Method: Full Frame Replacement

Head Exterior Trim: Brickmould Left Jamb Exterior Trim: Brickmould Right Jamb Exterior Trim: Brickmould Actual Sill Exterior Trim: 1/2-in Sill Nose

Attachment Method Application: Factory Applied Exterior Overall Width Including Trim: 36.360000 Exterior Overall Height Including Trim: 54.360000 Actual Jamb Extended Wall Depth: 3 11/16-in Wall Depth Application: Factory Applied

Is This A Remake?: No Lead Time: 24 Days

	Item Number: 887778		
	***This price reflects a 15% Off Promotion on SOS Pella (R) Windows & Patio Doors - 11/07/19 to 12/04/19***  This quote is good 11/07/19 to 12/04/19		
0025	This quote is good 11/07/19 to 12/04/19.		
	Manufacturer: Pella (R) Lifestyle Series PSE		
Size = 25-in W x 47-in H	Package: No Package Division: Millwork Product: Windows		
	Type: Double Hungs		
	Manufacturer: Pella (R) Lifestyle Series PSE Home Comfort Quote Unit Type: Configure Unit		
	Energy Star (R) Qualified Products Only: Yes - I would like to view only the units that are qualified for Energy		
	Star (R). Energy Star (R) Zone: Northern		
	Hinged Glass Panel Option: Without Hinged Glass Panel Product Family: Full Frame Pella Products		
	Room Location: foyer		
	Configuration: 1 Wide Actual Frame Width: 25-in		
	Actual Frame Height: 47-in		
	Fits Opening Width: 25 3/4-in		
	Fits Opening Height: 47 3/4-in		
	Operation / Venting: Double Hung Venting Height: Equal		
	Unit Type: Complete Unit		
	Exterior Material Type: Clad		
	Wood Type: Pine		
	Actual Base Frame Depth: 5-in		
	Actual Base Wall Depth: 3 11/16-in		
	Exterior Paint Grade: Standard EnduraClad		
	Exterior Color: Putty		
	Interior Finish: Unfinished		
	Glazing Type: Insulated		
	Glass Strength: Annealed		
	Insulated Glass Options: Low-E		
	Low-E Glass Style: NaturalSun Low-E Insulating Glass		
	Gas Filled: Argon		
	High Altitude: Non High Altitude		
	Glazing Lite Thickness; Standard Per Design		
	Sash Lock: Cam-Action Lock		
	Hardware Finish: Champagne		
	Limited Opening Hardware: No Limited Opening Hardware		
	Sash Lift: Order Sash Lift		
	Sash Lift Order Sash Lift Sash Lift Shipping Options: Shipped Separate		
	one of the only of the order of	\$424.90	1 \$424.5

Sensor Option: No Integrated Sensor

Screen Option: Full Screen Screen Color: Putty

Screen Cloth: InView (TM)

Screen Shipping Option: Shipped Separate

Grille Type: Removable Grilles

Actual Grille Bar Profile Width: 3/4-in Grille Interior Color: Unfinished Wood Grille Exterior Color: Unfinished Wood

Grille Pattern: Traditional

Upper Grille Division Type: Typical Lower Grille Division Type: Typical

Upper Number Wide: 2 Upper Number High: 2 Lower Number Wide: 2 Lower Number High: 2

Attachment Method: EnduraClad (R) Exterior Trim Installation Method: Full Frame Replacement

Head Exterior Trim: Brickmould

Left Jamb Exterior Trim: Brickmould

Right Jamb Exterior Trim: Brickmould

Actual Sill Exterior Trim: 1/2-in Sill Nose

Attachment Method Application: Factory Applied

Attachment Method Application: Factory Applied Exterior Overall Width Including Trim: 27.360000 Exterior Overall Height Including Trim: 49.360000 Actual Jamb Extended Wall Depth; 3 11/16-in Wall Depth Application: Factory Applied

Is This A Remake?: No Lead Time: 24 Days Item Number: 887778

\*\*\*This price reflects a 15% Off Promotion on SOS Pella (R) Windows & Patio Doors - 11/07/19 to 12/04/19\*\*\*

This quote is good 11/07/19 to 12/04/19.

Project Total: \$31,053.64

Salesperson: STEVEN MCGUIRE (\$1859SM2)

Accepted by: Date: 11/14/2019

Print Detailed Quote

This quote is an estimate only and valid for 30 days on all regularly priced items. For promotional items please refer to the dates listed above. This estimate does not include tax or delivery charges. Estimated arrival will be determined at the time of purchase. All of the above quantities, dimensions, specifications and accessories have been verified and accepted by the customer.

### Proposal



WINDOWS-DOORS-SCREENS CITY WIDE AND SUBURBS UALITY SERVICE IS OUR BUSINESS" 23641 John R.

Hazel Park, Michigan 48030

Phone: (248) 544-8282

Fax: (248) 544-8122 www.hrwindowrepair.com



OPOSAL SUBMITTED TO PHONE WENDY TARGUS			DATE 03/12/19
535 ARDEN PARK BLVD.	JOB NAME AND LOCATION		
DETROIT, MI 48202	TOTAL N/A	DEPOSIT	BALANCE
Hr propose hereby to furnish material and labor—complete in N/A.	accordance with below	w specification	from receipt of depo
Approximate completion time within  TERMS: 1/2 of purchase price upon acceptance of proposal at All material is guaranteed to be as specified. All work is to be completed in a workmantike manner according to standard practices. Any alteration or deviation from specifications involving extra costs will be executed only upon written orders, and will become an extra charge over and above the estimate. All agreements contingent upon strikes, accidents or delays beyond our control. Owner	Authorized Signature	The	ion of work.
to carry fire, tornado and other necessary insurance. Our workers are fully covered by Workmen's Compensation insurance.  We hereby submit specifications and estimates, subject to	NOTE: This proposal mile all terms and conditi	omas Rushlo ons as follow	us if not accepted within thirty (30) de on vs:

REPAIRS AS FOLLOWS:

PAGE #1

**EXISTING WINDOWS** 

UPON ONSITE INSPECTION THE EXISTING WINDOW FRAMING IS IN SUCH CONDITION THAT IT WOULD NOT BE FINANCIALLY FEASIBLE TO REPAIR

- LEADED GLASS UNITS MISSING COMPLETELY
- MAIN FRAME DAMAGED TO BEYOND REPAIR

RECOMMEND REPLACING WITH APPROVED WINDOW MANUFACTURER

### SEE EXCLUSION ON BACK

Removal and reinstallation of all window treatments are the responsibility of the homeowner.

Acceptance of Proposal —	The above prices,	specifications an	d conditions are
actory and are hereby a	coepted. You are au	thorized to do the v	work as specified.
Illument will be made as or			

Signature

Signature

Date of Acceptance\_

If you accept our proposal, please sign on bottom and return top copy with deposit. Thank you.

#### Correspondence between applicant and HDC Staff Reporter - 7/1/2021

#### **HDC Staff Reporter Statement & Questions for Clarification:**

• In reviewing the photographs of current existing conditions, it appears that you have removed metal railings from both the front porch/stoop and at the rear second floor roof patio (see photographs below for locations) and that additional work may be happening at the rear of the house beneath the blue tarp. Please know that any of the work mentioned in the previous sentence has not been approved by the HDC and is therefore in violation.



Before removal - date unknown



After removal - June 2021



Before removal – date unknown



After removal - June 2021

• Please confirm whether or not there is work currently happening beneath the blue tarp. If there is work currently happening (without HDC approval), would you like to include that work in your current application for review by the Commission? If so, please send me a detailed statement explaining the work was started/completed without HDC approval and what, specifically, it is you would like to propose for review.

#### **Applicant Response:**

No, there is no work being done under the blue tarp. The storms last week exposed a few minor holes in the brick grout that water was leaking through. The tarp is simply a blockade for the water until our mason can fix the grout.

• Regarding the removal of the railings without HDC approval: would you like to include that work in your current application for review by the Commission? If so, please send me a detailed statement explaining why the work was done without HDC approval and what, specifically, it is you would like to have reviewed regarding the railings. Are you proposing to put the removed railings back up, replace them, or not put any railings back up? If you are proposing to replace, please send cut sheets of the specific product you are proposing.

#### **Applicant Response:**

As far as the railings, both were clearly in horrific condition and rotted to the point of falling. The front railing fell on its own about 3 years ago and the back railing fell about 2 years ago from the flat roof. That being said, we intend to replace both eventually, but no specific plans at this juncture. If the "natural removal" of these needs to be approved by the HDC, then yes, we would like that added to our work for the application. If not, we will gladly submit an application for replacement plans once we have the plans, as we wish to continue to work with the HDC to improve our home while remaining in compliance. .

We do, however have a plan we would like to add for the replacement of the security storm door. The existing door is barely functional, has multiple pieces of metal missing and broken, rusted in places with holes in the metal and the plexiglass is broken and falling. I have included pictures of the existing door and and a manufacturer picture of the door pattern we would like to use. The manufacturer would not provide a computer rendering nor did they offer a similar pattern to the existing door. The replacement door would be the same size, shape and color(black).

























icloud.com/photos/#0a:

2


# iCloud Photos




Sign In

February 10, 2019 4:51 PM





Download


















냁 Edit Share




































## H-6 AVON