2 WOODWARD, SUITE 808 DETROIT, MICHIGAN 48226 PHONE 313-224-1762

October 21, 2020

Leopoldo Hernandez 1035 Clark Detroit MI 48209

RE: Application Number 20-6883; 1035 Clark: Hubbard Farms Historic District

Dear Mr. Herndandez:

At the regularly scheduled meeting held virtually on October 14, 2020, the Detroit Historic District Commission ("Commission") reviewed the above-referenced application for building permit.

NOTICE OF DENIAL

Pursuant to Section 21-2-80 of the 2019 Detroit City Code, the Commission hereby issues a **Notice of Denial** which is effective as of October 21, 2020. The Commission finds the proposed work *does not* qualify for a Certificate of Appropriateness for the following reasons:

The removal of the existing windows and installation of new windows, as proposed in the attached application, does not meet the defined elements of design for the historic district nor the Secretary of the Interior's Standards for Rehabilitation, especially 2) *The historic character of a property shall be retained and preserved. The removal of historic materials or alteration of features and spaces that characterize a property shall be avoided; 5) Distinctive features, finishes, and construction techniques or examples of craftsmanship that characterize a property shall be preserved; 6) Deteriorated historic features shall be repaired rather than replaced. Where the severity of deterioration requires replacement of a distinctive feature, the new feature shall match the old in design, color, texture, and other visual qualities and, where possible, materials. Replacement of missing features shall be substantiated by documentary, physical, or pictorial evidence; and 9) New additions, exterior alterations, or related new construction shall not destroy historic materials that characterize the property. The new work shall be differentiated from the old and shall be compatible with the massing, size, scale, and architectural features to protect the historic integrity of the property and its environment.*

NOTICE TO PROCEED

Pursuant to MCL 399. 205 and Section 21-2-75 of the 2019 Detroit City Code, the Detroit Historic District Commission ("Commission") has reviewed the above-referenced application for building permit and has issued a Notice to Proceed effective as of October 21, 2020.

Removal of the existing windows and windows jambs and the installation of new wood, aluminum-clad windows without the required documentation showing the existing wood windows are beyond repair, is inappropriate to the historic district. However, as the property falls within the service area of the Bridging Neighborhoods I-75 Environmental Mitigation Program, and the property owners have been offered home mitigations to address noise and air quality impacts from increased truck traffic related to the Gordie Howe International Bridge Project, the following condition prevails:

(2) The resource is a deterrent to a major improvement program that will be of substantial benefit to the community. Substantial benefit shall be found only if the applicant proposing to do the work has obtained all necessary planning and zoning approvals, financing, and environmental clearances and the improvement program is otherwise feasible.

Please note this Notice to Proceed has been issued with the following conditions:

- The existing windows will remain in place until the replacement windows are approved by Commission staff.
- The new window frame dimensions shall not increase more than ¹/₄-inch (from the existing wood frame dimensions).
- The operation and glass within each new window unit will match the existing window. The dominant window style is double-hung, with one-over-one wood sash. Exceptions to this condition include:
 - First floor, front elevation, center bay fixed wood frame window with transom above.
 - First floor, side elevation, fixed wood frame window and leaded glass transom above.
 - First floor, sides and rear, four replacement wood double-hung (one-over-one) vinyl clad windows (three on addition, one on south elevation of house).
 - Second floor, rear elevation, vinyl frame sliding window.
 - Third floor, rear elevation, two square casements (each with a two-over-two muntin pattern) and wood mullion
- The existing casings, inner stop, and brick mould will be retained and will remain in their current condition.
- The leaded glass transom window will remain in place and be repaired as needed. A storm window may be installed to mitigate noise.
- Existing wood mullions, if present, will remain in place. New, single window units will be inserted into existing window openings.
- The casement windows will have a simulated divided light muntin pattern.
- The new windows will be solid wood (exterior to be painted) **or** solid wood, aluminum-clad units. The exterior frame color will be submitted for review.
- The existing exterior wood brick mould will be retained and will remain covered with aluminum.

If any of the above conditions not be met, HDC staff will require the applicant to submit a revised proposal for the Commission's review at an upcoming meeting.

Please retain this Notice to Proceed for your files. You should now proceed to obtain a building permit from the City of Detroit Buildings and Safety Engineering Department. It is important to note that approval by the Detroit Historic District Commission does not waive the applicant's responsibility to comply with any other applicable ordinance or statute.

On behalf of the commission:

ander L'y

Audra Dye Staff Detroit Historic District Commission

THIS IS A 3-PAGE FORM - ALL INFORMATION IS REQUIRED FOR PROJECT REVIEW

HISTORIC DISTRICT COMMISSION PROJECT REVIEW REQUEST

City of Detroit - Planning & Development Department 2 Woodward Avenue, Suite 808 Detroit, Michigan 48226

Date: 8/20/2020

PROPERTY INFORMATION	
ADDRESS: 1035 Clark Street AKA:	
HISTORIC DISTRICT: Hubbard Farms SCOPE OF WORK: Windows/ Check ALL that apply) New Construction Demolition Additio	Tree/Park Rehab
APPLICANT IDENTIFICATION	
Property Owner/ Contractor Tenant or Business Oct NAME: Logesh Rajendran COMPANY NAME:	
ADDRESS: 13500 Foley CITY: Detroit	_ STATE:_MI ZIP: ⁴⁸²⁰⁹
PHONE: <u>3134911815</u> MOBILE:	EMAIL: logeshr@dmcconsultantsusa.com
PROJECT REVIEW REQUEST CHECKLIST Please attach the following documentation to your request: *PLEASE KEEP FILE SIZE OF ENTIRE SUBMISSION UNDER 30MB*	NOTE.
X Completed Building Permit Application (highlighted portions	based on the scope of work,
ePLANS Permit Number (only applicable if you've already app for permits through ePLANS)	lied additional documentation may be required. See www.detroitmi.gov/hdc for
x Photographs of ALL sides of existing building or site	scope-specific requirements.
Detailed photographs of location of proposed work (photographs to show existing condition(s), design, color, & mater	rial)
X Description of existing conditions (including materials and de	esign)
Description of project (if replacing any existing material(s), in replacementrather than repairof existing and/or construction	

Brochure/cut sheets for proposed replacement material(s) and/or product(s), as applicable

Detailed scope of work (formatted as bulleted list)

Upon receipt of this documentation, staff will review and inform you of the next steps toward obtaining your building permit from the Buildings, Safety Engineering and Environmental Department (BSEED) to perform the work.

SUBMIT COMPLETED REQUESTS TO HDC@DETROITMI.GOV

1035 Clark

City of Detroit Bridging Neighborhoods I-75 Environmental Mitigation Program



Description of Project

The Bridging Neighborhoods Program was created by City Council Resolution and approved by the Mayor on July 26, 2017.

The home for which this application was created falls within the service area of the I-75 Environmental Mitigation Program which, per Exhibit A Item H. of the resolution is required to provide a "retrofit package designed to protects occupants of the Retrofit-Eligible Home from air pollution and noise pollution.... Retrofit packages may include new windows; air filters; insulation; and/or heating, ventilation, and air conditioning systems."

Because of the requirement to provide new windows, we seek permission to replace the existing windows.

Description of Existing Conditions

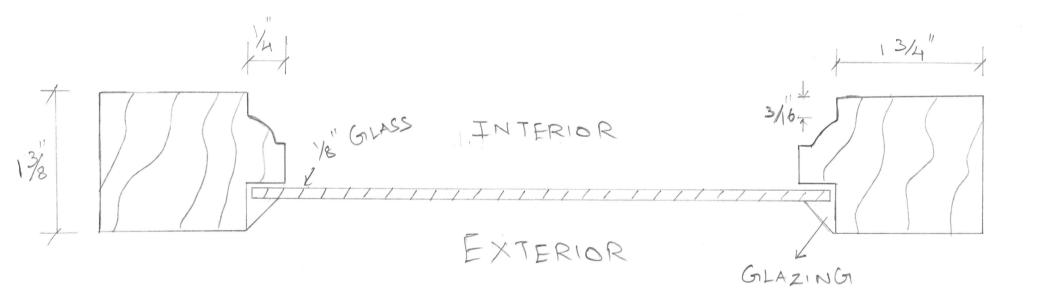
The property at 1035 Clark street has existing single pane, double hung wood windows.

As you review the provided images, you will see that these windows are in various states of repair.

The windows all have exterior white paint.

Window C1 and C2 are casement windows Window C3- Vinyl window Window C4, B4, B5 and D4 are wood windows with vinyl cladding outside.

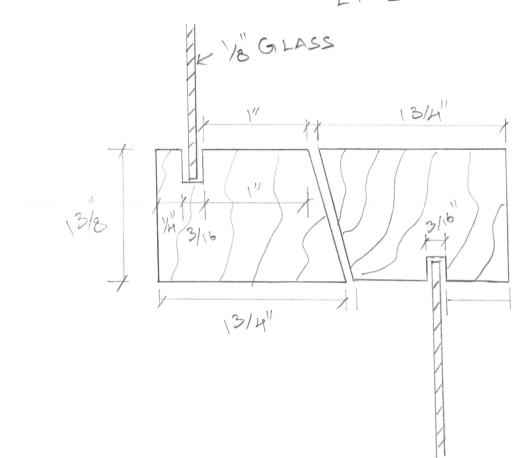
NOT TO SCALE



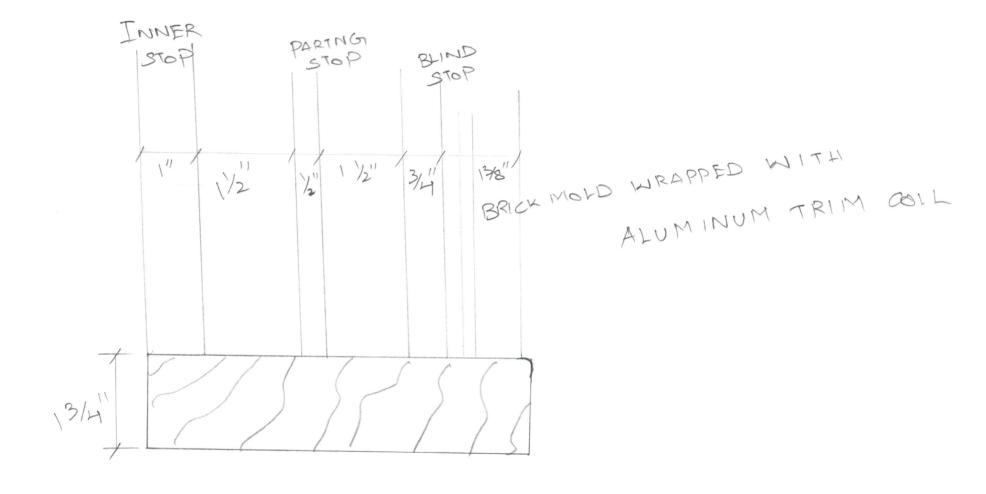
EXISTING SASH DETAILS 1035 CLARK and 1041 CLARK

NOT TO SCALE

EXISTING MEETING RAIL

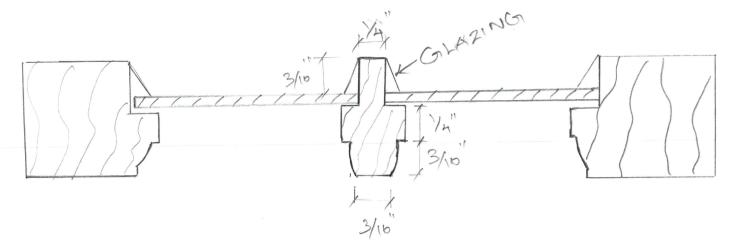


1035 CLARK AND 1041 CLARK



EXISTING SILL AND JAMB

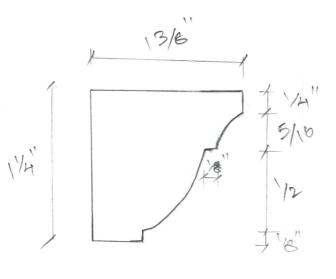
CASEMENT WINDOW - 1085 CLARK





1035 CLARK

EXISTING BRICK MOLD - COVERED WITH ALUMINON TRIM







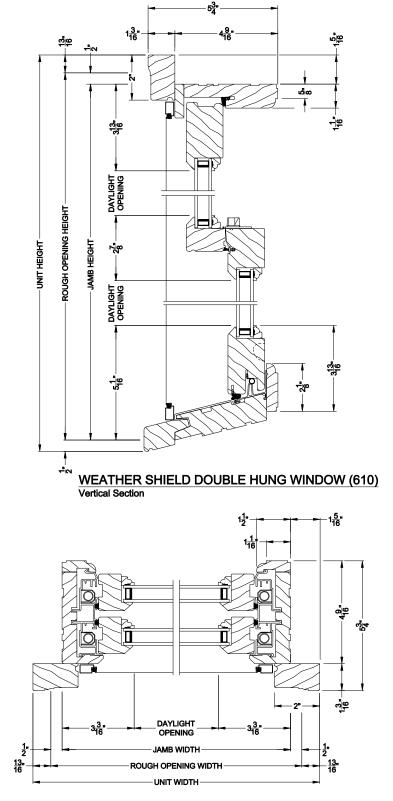
Scope of Work

 Replacing existing wood windows with new STC 27 wood windows. Interior casings and stops will be retained.
 Exterior brick mold is covered with white aluminum trim outside (refer to the pictures attached).

Brochure/Cut Sheet

Weather Shield®

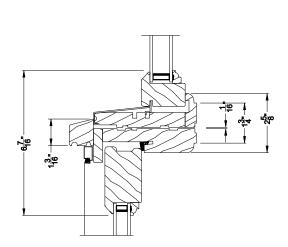
Weather Shield Series™



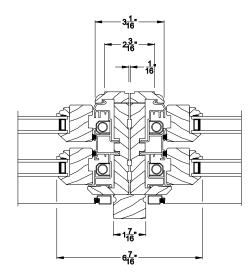
WEATHER SHIELD DOUBLE HUNG WINDOW (610) Horizontal Section

Double Hung Windows

CROSS SECTION DETAILS

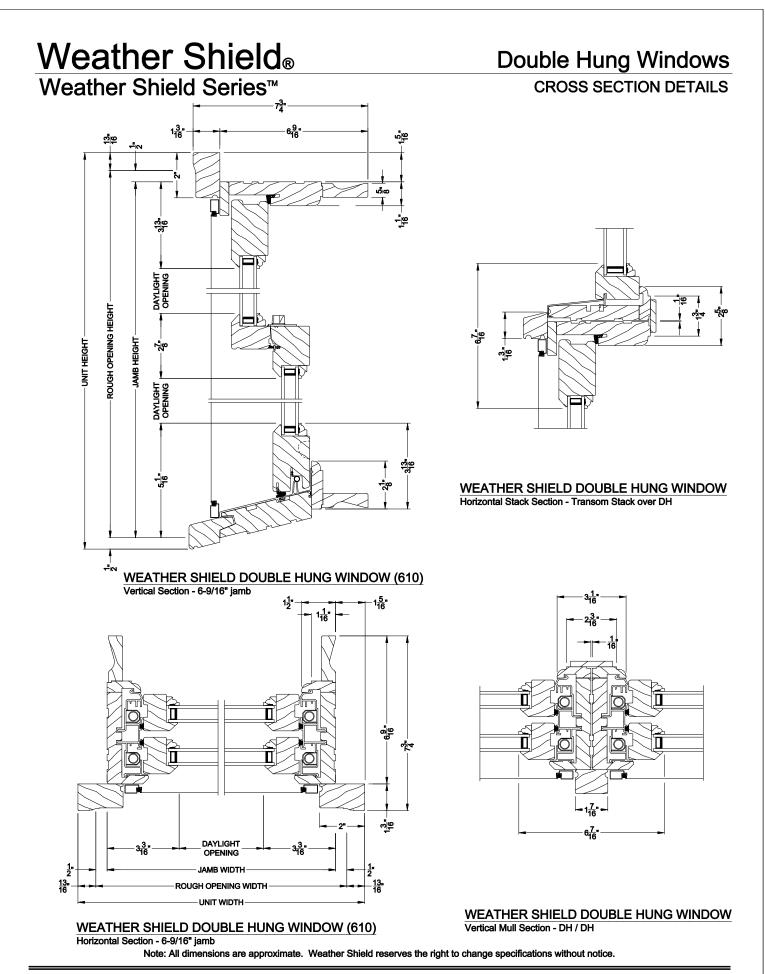


WEATHER SHIELD DOUBLE HUNG WINDOW Horizontal Stack Section - Transom Stack over DH



WEATHER SHIELD DOUBLE HUNG WINDOW Vertical Mull Section - DH / DH

Note: All dimensions are approximate. Weather Shield reserves the right to change specifications without notice.



www.weathershield.com

REV 7/17



EXTERIOR COLOR OPTIONS

To help you get the exact look you desire, we offer an ever-expanding palette of durable and distinct exterior color options rated to the highest industry standards (AAMA 2605) for color retention. Our Premium windows and doors are available in 12 standard and 45 designer colors, 8 anodized and 4 radiant metallic colors, with unlimited custom color match aluminum finishes.



Designer Exterior Colors (AAMA 2605 premium paint)







Textured Exterior Aluminum Finishes



Finishes and colors shown may not be actual representations. Please visit an authorized Weather Shield dealer for color samples.



INTERIOR WOOD OPTIONS

Every home is different. So we give you choices to add your own special touch. Choose the wood grain and color that complement your design. Then add warmth and beauty with our factory finishes. Whether subtle or stunning, you'll find options to make a lasting impression.

Rich Wood Interiors

With eight wood species to choose from, there's sure to be one perfect for your home. For a truly unique look, other wood species are available upon request.





Durable Factory Finishes

Save time and money with our factory finishing. The wood is stained and sealed on all surfaces to repel moisture and includes two Clear Satin top coats for durability and easy cleaning.



Designer Stains

Explore our new furniture-grade stain offering created in partnership with leading paint and coatings manufacturer Sherwin-Williams®. These new stains provide clean, vivid colors with high pigmentation for excellent clarity and uniformity.

SHERWIN-WILLIAMS.

PROUDLY FINISHED WITH

7 Step Process

Our intensive seven step process creates a long-lasting premium finish that will protect and enhance the beauty of your windows and doors for years to come.

FINE SANDING WASH COAT STAIN COAT SEALER COAT BUTFING TONER COAT. CLEAR COAT COMPLETED FINISH Prepares wood to A toned wood Primary color Builds a smooth 5.rfsces are buffed This step is used to A specially formulated 2K Polyurethane accept coatings. conditioner that cost, designed to surface that looks to create an ultraeven out the color to pocat dasigned to protect from UV and fills wood pores. highlight the natural down the color and amonth surface. and add depth and scratching. beauty of the wood. provides chemical and creates an richness to the final even finish. andmosture co icr. resistance.

7 STEPS TO CREATE A FURNITURE GRADE STAIN

Finishes and colors shown may not be actual representations. Please visit an authorized Weather Shield dealer for color samples. All finishes not available on all wood spacies. Please visit an authorized Weather Shield dealer for catalis.

30

31

DOUBLE HUNG WINDOWS

Glass: Insulated Low-E with Argon

ARCHITECTURALLY INSPIRED, TECHNOLOGICALLY ADVANCED

Our double hung windows represent a one-of-a-kind approach to a popular choice in home design. With the versatility to open from the top or bottom, a breath of fresh air is never out of reach. From robust ventilation to energy efficiency and ease of use, double hung windows are a timeless classic.



Natural Finish A wood jambliner covers all mechanical balance systems to create a tailored aesthetic

Tilt and Release With concealed tilt release latches. nothing comes between you and the view. Recessed into the lock rail, this design element leaves the sash clear of all visible latch hardware.



Single Handed Ease The single dual action lock allows the sash to be unlocked and tilted easily with one hand - so you can save your energy for the things that really matter.

High Quality Exteriors

Our aluminum exterior-ciad wood products feature commercial-grade premium AAMA 2605 paint that resists fading and chalking. Extruded aluminum resists dents, dings and scratches and is backed by Weather Shield's 20-year limited warranty.

The 3-1/2" bottom rail creates clean lines and ideal architectural proportions.

The Beauty is in the Details

The rigid integral nailing fin makes installation simple and provides more durability than flimsy snap-in or fold-out fins found with other windows.

Butt jointed dadding accurately mimics traditional wood windows for a familiar aesthetic.





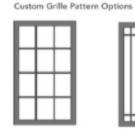
OUTSTANDING PERFORMANCE, EXCEPTIONAL EFFICIENCY

Selecting the right windows is crucial in determining the style and elegance of your home. We offer only top-of-the-line design and construction, so you can choose among the industry's most innovative options. State-of-the-art windows like these are an investment that pays for itself in a lifetime of reduced costs.

The Perfect Grille

Personalize your home with windows featuring a selection of bar widths and profiles, as well as traditional grille patterns and custom designs. For even greater **creativity and design** flexibility, most grilles can be manufactured from Weather Shield's custom wood interiors collection.

COTTAGE T



RECTINUUAR



ORE.




SINGLE HORZONTAL BAR

PRAIDE



PRAFIE W/ VERTICAL BAR

SMULATED DOUBLE HUNG





Innovative Design; Classic Appeal The best of modern energy efficiency meets old-world charm in Simulated Divided Lite (SDL) grilles. While minicking the look of classic single-pane windows, SDL grilles offer exterior and interior grille bars either with or without an aluminum spacer bar — translating to powerful insulation and innovation.

Framed With You in Mind

Square Interior Wood Profile

Featuring a unique **perimeter grille frame design** that rests on the inside of the unit, Weather Shield windows employ a concealed pin system to snap the perimeter grille frame securely into place. These grilles can be easily removed in order to clean the entire interior glass surface.





Grilles Between the Glass Airspace Grilles seal aluminum grille bars in either a sculpted or flat design between

two panes of glass. Resulting in a classic

aesthetic that is easy to clean and maintain.





11/16* SCULPTURED

TURED 5/8* FLAT

COTTAGE



REFLECTIONS OF QUALITY

From specialty glass to high-end glazing, our windows are truly a cut above the rest. Add color and texture options to the glass in your home while enjoying the energy efficiency and quality for which we're known best.

Gold Standard

Weather Shield Premium Series products are certified and labeled according to the highest standards, set by the Window and Door Manufacturers Association (WDMAI/National Fenestration Ratings Council (NFRC) Certification Program. Al WDMA/NFRC certified products must pass performance tests conducted by an independent lab for resistance to air leakage, water penetration and wind pressures.

Specialty Glass Options

Add color or texture - or privacy and modesty - to your palette of design options. Special finishes and tint can give a project distinction. Specialty glass includes bronze, gray, rain and obscure.



High Quality Glaze

Maximize your windows' energy efficiency with the exclusive Zo-e-shield's glazing system. With powerful layers of Low-E coating, optional EasyCare® surface costing, inert gas-filled insulating airspace, and Real Warm-Edge® spacers, our glazing options represent the ultimate in energy efficiency for any climate.

Glazing Options



Insulated Low-E

All Climate · Minimizes the sun's heat

and damaging UV rays in warmer months. · Reflects the sun's heat back into room during cooler months

· Excellent protection against damaging UV rays.

· Excellent

· Maintains great clarity

Zo-e-shield 5

Ultimate Solar Control

· Strong resistance to the

san's glating heat.

insulating value.

Zo-e-shield

Zo-e-shield Zo-e-shield 5 Plus

Laminated Interior

- · Best resistance available
- to the sun's heat
- visible light transmittance

Energy Star

As a proud ENERGY STAR® partner, Weather Shield products are rated, certified and labeled for U-Value and Solar Heat Gain by the National Fenestration Rating Council (NFRC). Many of Weather Shield® windows not only meet, but exceed ENERGY STAR® standards for energy efficient windows and doors. Using ENERGY STAR® windows can also help you save money through various tax rebates and incentives.

Plus Room Side Low-E

· Compination of two

energy off clency

· Significantly incroved

· Complies with northern

interior LoE i89 coating


Energy Star guidelinas with

los-e cortings





The ENERGY STAR® criteria for residential windows and doors are tailored to four Climate Zones. A product's energy efficiency for a given climate is based on its impact on heat gain and loss in cold weather and heat gain in warm weather. Check to see what ENERGY STAR® climate zone you live in utilizing the climate map above.



Zo-e-shield

· Controls glare and

blocks the sun's heat

in warmer months

Triple Glazed with 5 Coats of Low-E · Great insulating value

- Minimizes glare and

Superior sound control

· Excellent for use in all climate regions and UV protection



SCREEN AND TRIM OPTIONS

Weather Shield's high-visibility screen options maximize your view and allow more light to flow in. Then add unparalleled design flexibility and customization with our wood interior and aluminum exterior trim options. Available for curved and angle-shaped windows and doors, adding distinctive architectural detail.

Screen Options

Screens allow you to enjoy fresh air flow throughout your home all while keeping out pesky insects. Our High-Visibility, No See-um screen doth utilizes a much finer mesh that offers more air flow along with better optical clarity. Also available in aluminum, non-glare mesh.

Retractable and Wood Screen

Our retractable screen offers unmatched operation with a fully concealed screen channel that maximizes your viewing area. Engineered brake system allows for hands free operation and smooth screen retraction with fully concealed screen components creating a tailored upscale aesthetic.

Hinged from the side, and easily removed for repairs or maintenance, our wood hinged screen option welcomes the natural wood character into your home.

NO SEE UN WESH



AUMINUMINON-GLARE MESH

Exterior Trim Options

Our exterior trim accessories allow for a clean and finished exterior look. Available in any of our standard, designer, radiant metallic, or anodized aluminum finishes, these exterior casings add an ideal finishing touch.







AUMINUM GLUCIMOURG

3.112 ALLWINLEY FLAT CASING

ALUMINUM HISTORICAL BRORNOULD





7/8* AUMINUM

BRCKWOULD

2" BULL NOSE





Interior Trim Options

Available in any of our rich wood interiors and finishes, these trims are expertly dried, milled and jointed together reflecting the quality you expect.











WM327 (2-1/4*)

WM356(2-1/47)

WM/376-(2-1/4-) WVB66 (2-1/45)

WM351 (2-1/21)



WNDSDR CASINS (3-1/2*)

FLAT CASINS (3-1/21)



Commercial Custom Design Solutions


Weather Shield specializes in engineering the perfect solution for your unique window and door challenges. From the replication of historical trim to the creation of custom aluminum extrusions, Weather Shield has the expertise to ensure the success of your next commercial project:

- · Custom aluminum extrusions
- · Specialized paint and anodized finishing









A1 Interior



A2 Interior



A3 Interior



A4 Interior



A5 Interior




A6 Interior




A7 Interior




A8 Interior



A9 Interior



A10 Interior





A11 Interior

B4 and B5 are wood windows with vinyl cladding outside.







B2 Interior





B4 Interior





B5 Interior

Window C1 and C2 are casement windows Window C3- Vinyl window Window C4 - wood window with vinyl cladding outside.



C1 & C2 Interior



C3 Interior



C4 Interior



Window D4 - wood window with vinyl cladding outside.



D1 Interior



D2 Interior



D3 Interior



D4 Interior K 3 0 • 25% +

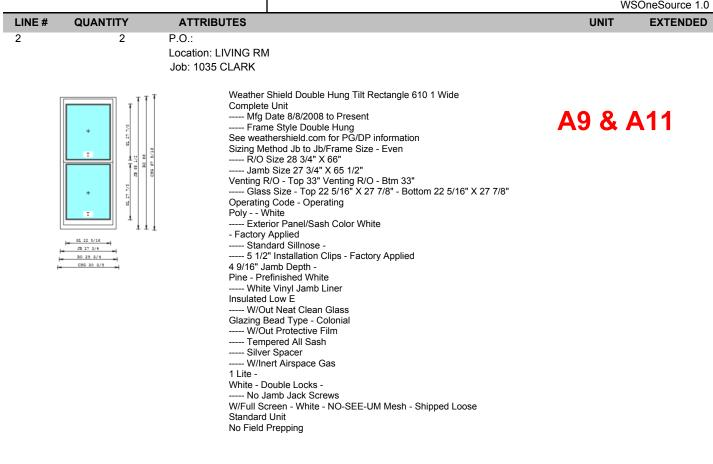
WEATHER SH WINDOWS & DOO P.O. Box 309 Medford, WI 5 weathershield.com	ORS	QUOTE		Project D Q Quote D	5/2020 05:05 PM Date: 08/05/2020 uote #: 2389067 Date: 08/05/2020 SOneSource 1.0
Sold To: 59377 DMC GROUP 13500 FOLEY ST DETROIT, MI 48227		Ship To: 59377 DMC GROUP			
Delivery Instructions:		Deliver To:			
LINE # QUANTITY	ATTRIBUTES			UNIT	EXTENDED
$1 \qquad 1$	Complete Mfg I Fram See weat Sizing Me R/O S Jamb Venting F Glass Operating Poly W Exter - Factory Stanc Stanc Stanc Stanc Stanc Stanc White Insulated W/Ot Glazing B W/Ot Glazing L Silve Silve W/Int 1 Lite - White - D	Shield Double Hung Tilt Rectangle 610 1 Wide Unit Date 8/8/2008 to Present le Style Double Hung hershield.com for PG/DP information thod Jb to Jb/Frame Size - Even Size 34 3/4" X 66" o Size 33 3/4" X 65 1/2" VO - Top 33" Venting R/O - Btm 33" s Size - Top 28 5/16" X 27 7/8" - Bottom 28 5/16" X 27 g Code - Operating /hite ior Panel/Sash Color White Applied dard Sillnose - " Installation Clips - Factory Applied amb Depth - finished White e Vinyl Jamb Liner Low E ut Neat Clean Glass lead Type - Colonial ut Protective Film bered All Sash r Spacer ert Airspace Gas ouble Locks - amb Jack Screws reen - White - NO-SEE-UM Mesh - Shipped Loose Unit	A8		
(Viewed from Exterior) Rough Opening 34-3/4" x 66" Overall Jamb 33-3/4" x 65-1/2"	Lead Time	e: 5 Weeks			



P.O. Box 309 Medford, WI 54451 weathershield.com

QUOTE

Quote #: 2389067 Quote Date: 08/05/2020 WSOneSource 1.0



(Viewed from Exterior)

Rough Opening 28-3/4" x 66" Overall Jamb 27-3/4" x 65-1/2"

WEATHER SHIELD.

WINDOWS & DOORS

P.O. Box 309 Medford, WI 54451 weathershield.com

QUOTE

Quote #: 2389067 Quote Date: 08/05/2020 WSOneSource 1.0

ATTRIBUTES LINE # QUANTITY UNIT EXTENDED 3 1 P.O.: Location: LIVING RM Job: 1035 CLARK Weather Shield Double Hung Tilt Rectangle 610 1 Wide Complete Unit 6L 13 5/0 A10 Mfg Date 8/8/2008 to Present Stationary ----- Frame Style Double Hung See weathershield.com for PG/DP information See weathers interd. Com for PG/DF information Sizing Method Jb to Jb/Frame Size - Custom Cottage Venting ----- R/O Size 44 3/4" X 66" ----- Jamb Size 43 3/4" X 65 1/2" ------ Venting Jb to Jb - Top 18 1/2" Venting Jb to Jb - Btm 47" Venting R/O -Top 18 3/4" Venting R/ 286 67 5/14 30 66 B 65 1/2 GL 42 1/8 Glass Size - Top 38 5/16" X 13 5/8" - Bottom 38 5/16" X 42 1/8" Operating Code - Top Sash Stationary Poly - - White -- Exterior Panel/Sash Color White GL 38 5/16 - Factory Applied JB 43 3/4 -- Standard Sillnose -RO 44 3/4 C3G 46 3/8 ----- 5 1/2" Installation Clips - Factory Applied 4 9/16" Jamb Depth -Pine - Prefinished White -- White Vinyl Jamb Liner Insulated Low E -- W/Out Neat Clean Glass Glazing Bead Type - Colonial ----- Tempered All Sash ----- Silver Spacer ----- W/Inert Airspace Gas 1 Lite -White - Double Locks --- No Jamb Jack Screws No Screen -Standard Unit No Field Prepping

(Viewed from Exterior) Rough Opening 44-3/4" x 66" Overall Jamb 43-3/4" x 65-1/2"

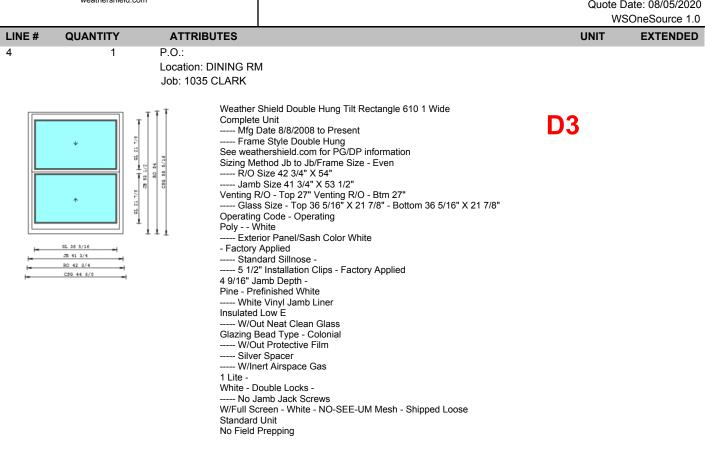
WEATHER SHIELD.

WINDOWS & DOORS

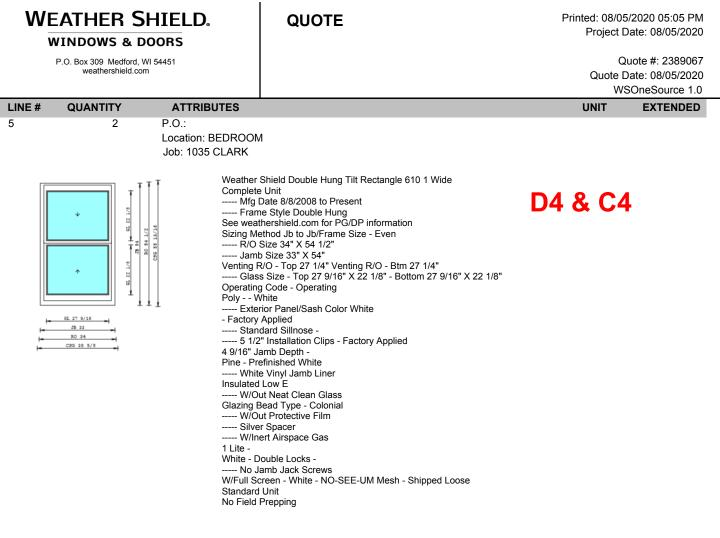
P.O. Box 309 Medford, WI 54451 weathershield.com

QUOTE

Quote #: 2389067 Quote Date: 08/05/2020 WSOneSource 1.0



(Viewed from Exterior) Rough Opening 42-3/4" x 54" Overall Jamb 41-3/4" x 53-1/2"



(Viewed from Exterior) Rough Opening 34" x 54-1/2" Overall Jamb 33" x 54"

WEATHER	SHIELD
---------	--------

P.O. Box 309 Medford, WI 54451 weathershield.com

1

ATTRIBUTES

Location: BATHROOM Job: 1035 CLARK

P.O.:

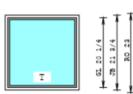
CSG 24 21/32

QUANTITY

QUOTE

Quote #: 2389067 Quote Date: 08/05/2020 WSOneSource 1.0

UNIT EXTENDED



-	GL 20	4
	JB 21 1/2	
-	RO 22 1/2	-
	C3G 24 1/2	-
_		-

LINE #

6

Weather Shield Direct Set Rectangle 630 Direct Set 1 Wide Complete Unit -- Mfg Date 12/1/1988 to Present ----- Frame Style Double Hung See weathershield.com for PG/DP information See weathershield.com for PG/DP 1 Sizing Method Jb to Jb/Frame Size ----- R/O Size 22 1/2" X 23" ----- Glass Size 20" X 20 1/4" Primed - - Primed - Factory Applied ----- Standard Subsill ------ 5 1/2" Installation Clips - Factory Applied 4 9/16" Jamb Depth -Pine - Prefinished White Insulated Low E ----- W/Out Neat Clean Glass Glazing Bead Type - Colonial ----- W/Out Protective Film ----- Obscure ----- Tempered Glass ----- Silver Spacer ----- W/Inert Airspace Gas 1 Lite -Standard Unit No Field Prepping

Interior window

(Viewed from Exterior)

Rough Opening 22-1/2" x 23" Overall Jamb 21-1/2" x 21-3/4"

WEATHER	SHIELD.
---------	---------

P.O. Box 309 Medford, WI 54451 weathershield.com

QUOTE

Quote #: 2389067 Quote Date: 08/05/2020 WSOneSource 1.0

					W	SOneSource 1.0
LINE # QUAN	NTITY AT	TRIBUTES			UNIT	EXTENDED
LINE # QUAN 7	1 P.O.: Locat Job: 7	ion: KITCHEN 1035 CLARK Weather Complete Fran See weat Sizing Me R/O Jaml Venting F Glas Operating Poly W Exte - Factory Stan Who Insulated W/O Glazing E W/O Silve W/In 1 Lite - White - D	Date 8/8/2008 to Present te Style Double Hung thershield.com for PG/DP information ethod Jb to Jb/Frame Size - Even Size 33 3/4" X 45 1/2" to Size 32 3/4" X 45" R/O - Top 22 3/4" Venting R/O - Btm 22 3/4" s Size - Top 27 5/16" X 17 5/8" - Bottom 27 5/16" X 17 5/8" g Code - Operating White rior Panel/Sash Color White Applied dard Sillnose - "" Installation Clips - Factory Applied amb Depth - efinished White e Vinyl Jamb Liner Low E ut Neat Clean Glass Bead Type - Colonial ut Protective Film	В	UNIT	
(Viewed from Exterio	or)	W/Full So Standard No Field	Unit			

(Viewed from Exterior) Rough Opening 33-3/4" x 45-1/2" Overall Jamb 32-3/4" x 45"

WEATHER SH	IEL	_D。
------------	-----	-----

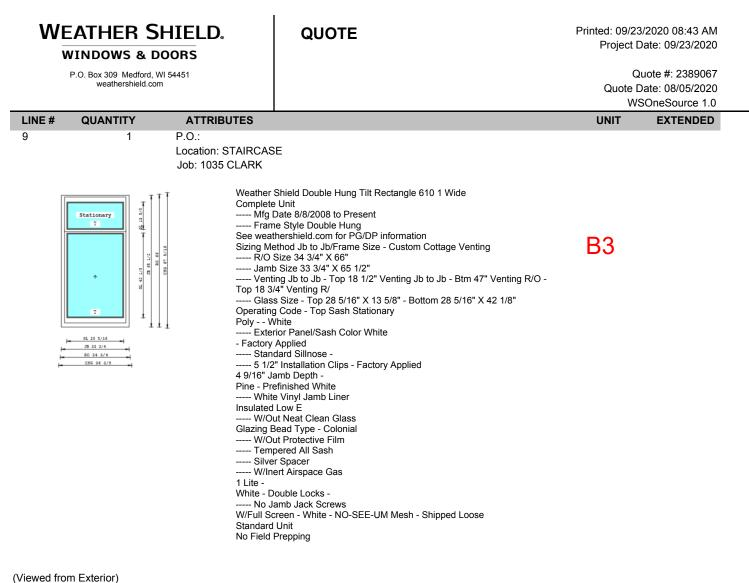
P.O. Box 309 Medford, WI 54451 weathershield.com

QUOTE

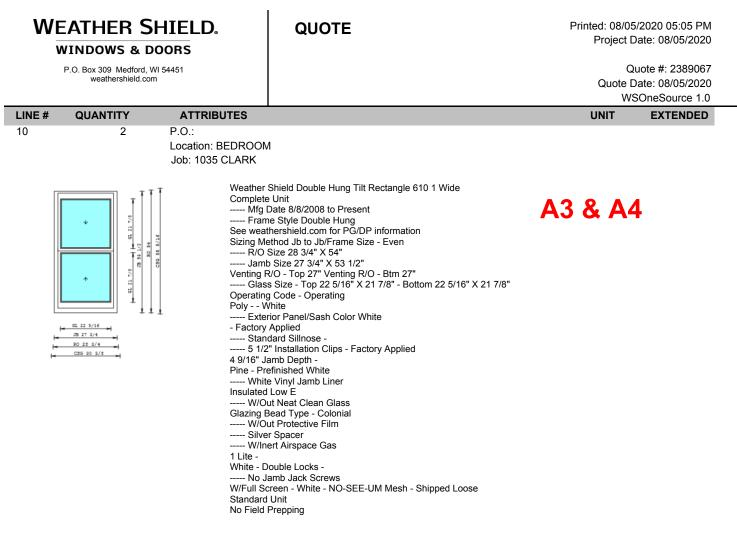
Quote #: 2389067 Quote Date: 08/05/2020 WSOneSource 1.0

				WSOneSource 1.0
LINE #	QUANTIT	Y ATTRIBUTES	UNIT	EXTENDED
LINE #	QUANTIT	P.O.: Location: KITCHEN Job: 1035 CLARK Weather Complete Mfg I Fram See weat Sizing Me R/O Glas Operating Poly W Exter Exter Star Y 9/16" J; Pine - Pro	Shield Double Hung Tilt Rectangle 610 1 Wide a Unit Date 8/8/2008 to Present the Style Double Hung thershield.com for PG/DP information ethod Jb to Jb/Frame Size - Even Size 34" X 54 1/2" o Size 33" X 54" R/O - Top 27 1/4" Venting R/O - Btm 27 1/4" s Size - Top 27 9/16" X 22 1/8" - Bottom 27 9/16" X 22 1/8" g Code - Operating /hite trior Panel/Sash Color White Applied dard Sillnose - "' Installation Clips - Factory Applied amb Depth - efinished White	WSOneSource 1.0 EXTENDED
(Viewed fro	m Exterior)	Insulated W/O Glazing E W/O Silve W/In 1 Lite - White - D No J	ut Neat Clean Glass Sead Type - Colonial ut Protective Film r Spacer ert Airspace Gas ouble Locks - amb Jack Screws creen - White - NO-SEE-UM Mesh - Shipped Loose Unit	

(Viewed from Exterior) Rough Opening 34" x 54-1/2" Overall Jamb 33" x 54"



Rough Opening 34-3/4" x 66" Overall Jamb 33-3/4" x 65-1/2"



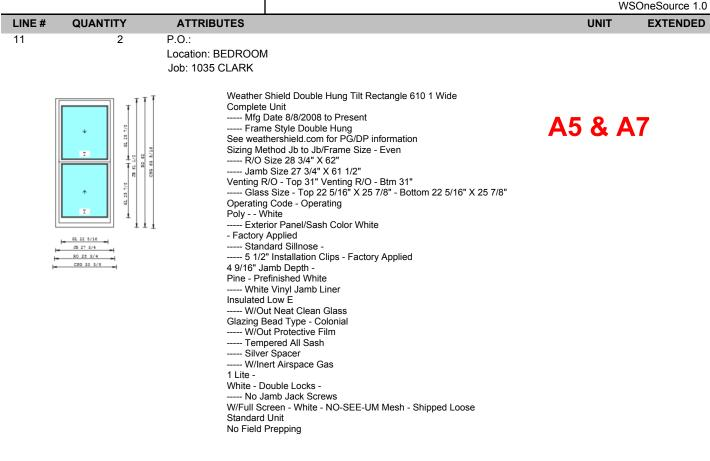
(Viewed from Exterior) Rough Opening 28-3/4" x 54" Overall Jamb 27-3/4" x 53-1/2"

WEATHER S	Shield.
-----------	---------

P.O. Box 309 Medford, WI 54451 weathershield.com

QUOTE

Quote #: 2389067 Quote Date: 08/05/2020 WSOneSource 1.0



(Viewed from Exterior)

Rough Opening 28-3/4" x 62" Overall Jamb 27-3/4" x 61-1/2"

_	EATHER WINDOWS & P.O. Box 309 Medfor weathershield	rd, WI 54451	QUOTE
LINE #	QUANTITY	ATTRIBUTES	
12	1	P.O.: Location: BEDROON Job: 1035 CLARK	1
	Ψ T *	Complete Mfg I Fram See weat Sizing Me Sizing Me Venting F Glas Operating Poly V Exter	Date 8/8/2008 to Present te Style Double Hung thershield.com for PG/DP information ethod Jb to Jb/Frame Size - Even Size 44 3/4" X 62" o Size 43 3/4" X 61 1/2" 3/O - Top 31" Venting R/O - Btm 31" s Size - Top 38 5/16" X 25 7/8" - Bottom 38 5/16" X 25 7/8" g Code - Operating //ite rior Panel/Sash Color White
+= +=	GL 28 5/16	5 1/2	Applied dard Sillnose - "Installation Clips - Factory Applied

(Viewed from Exterior) Rough Opening 44-3/4" x 62" Overall Jamb 43-3/4" x 61-1/2"

C3G 46 3/8

Lead Time: 5 Weeks

White - Double Locks ------ No Jamb Jack Screws

W/Full Screen - White - NO-SEE-UM Mesh - Shipped Loose

4 9/16" Jamb Depth -Pine - Prefinished White ----- White Vinyl Jamb Liner

----- W/Out Neat Clean Glass Glazing Bead Type - Colonial ----- W/Out Protective Film ----- Tempered All Sash ----- Silver Spacer ----- W/Inert Airspace Gas

Insulated Low E

1 Lite -

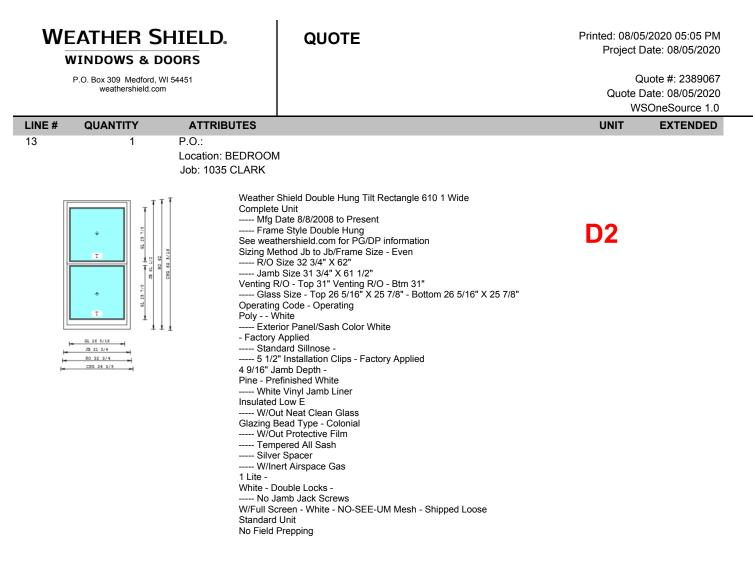
Standard Unit No Field Prepping Printed: 08/05/2020 05:05 PM Project Date: 08/05/2020

UNIT

A6

Quote #: 2389067 Quote Date: 08/05/2020 WSOneSource 1.0

EXTENDED



(Viewed from Exterior)

Rough Opening 32-3/4" x 62" Overall Jamb 31-3/4" x 61-1/2"

WEATHER SHIELD

P.O. Box 309 Medford, WI 54451 weathershield.com

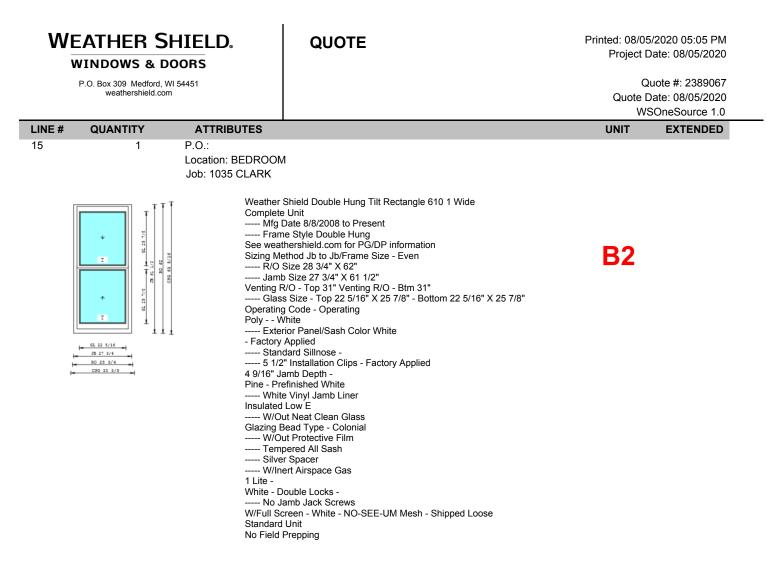
QUOTE

Quote #: 2389067 Quote Date: 08/05/2020 WSOneSource 1.0

14 1 P.O.: Location: BATHROOM Job: 1035 CLARK Weather Shield Direct Set Rectangle 630 Direct Set 1 Wide Complete Unit Mfg Date 12/1/1988 to Present Frame Style Double Hung See weathershield.com for PG/DP information Sizing Method Jb to Jb/Frame Size R/O Size 24" X 23"			WSOneSource 1.0)
Location: BATHROOM Job: 1035 CLARK Weather Shield Direct Set Rectangle 630 Direct Set 1 Wide Complete Unit Mfg Date 12/1/1988 to Present Frame Style Double Hung See weathershield.com for PG/DP information Sizing Method Jb to Jb/Frame Size R/O Size 24" X 23"	LINE # QUANTITY ATTRIE	BUTES	UNIT EXTENDED	
Glass Size 21 1/2" X 20 1/4" Glass Size 21 1/2" X 20 1/4" No Prime/No Fingerjoint No Prime/No Fingerjoint - Factory Applied 	Location: Job: 1038	 5 CLARK Weather Shield Direct Set Rectangle 630 Direct Set 1 Wide Complete Unit Mfg Date 12/1/1988 to Present Frame Style Double Hung See weathershield.com for PG/DP information Sizing Method Jb to Jb/Frame Size R/O Size 24" X 23" Jamb Size 23" X 21 3/4" Glass Size 21 1/2" X 20 1/4" No Prime/No Fingerjoint - No Prime/No Fingerjoint - Factory Applied S tandard Subsill - S tandard Subsill - Pine - Prefinished White Insulated Low E W/Out Neat Clean Glass Glazing Bead Type - Colonial W/Out Protective Film Obscure Silver Spacer W/Inert Airspace Gas 1 Lite - Standard Unit 	C3	

(Viewed from Exterior)

Rough Opening 24" x 23" Overall Jamb 23" x 21-3/4"



(Viewed from Exterior)

Rough Opening 28-3/4" x 62" Overall Jamb 27-3/4" x 61-1/2"

WEATHER	SHIELD.
---------	---------

P.O. Box 309 Medford, WI 54451 weathershield.com

QUOTE

Quote #: 2389067 Quote Date: 08/05/2020 WSOneSource 1.0

				WS	OneSource 1.0
LINE #	QUANTITY	ATTRIBUTES		UNIT	EXTENDED
LINE # 16	1 * T	P.O.: Location: ATTIC Job: 1035 CLARK Weather Complete Mfg Fran See weat Sizing M Glas Operating Poly V Stan 	Date 8/8/2008 to Present the Style Double Hung thershield.com for PG/DP information ethod Jb to Jb/Frame Size - Even Size 32 3/4" X 46" b Size 31 3/4" X 45 1/2" R/O - Top 23" Venting R/O - Btm 23" s Size - Top 26 5/16" X 17 7/8" - Bottom 26 5/16" X 17 7/8" g Code - Operating Vhite rior Panel/Sash Color White Applied dard Sillnose - I'' Installation Clips - Factory Applied amb Depth - efinished White e Vinyl Jamb Liner ILow E		
		W/O Glazing E W/O Tem Silve W/In 1 Lite - White - D No J	ut Neat Clean Glass Bead Type - Colonial ut Protective Film pered All Sash er Spacer ert Airspace Gas Double Locks - amb Jack Screws creen - White - NO-SEE-UM Mesh - Shipped Loose		

(Viewed from Exterior)

Rough Opening 32-3/4" x 46" Overall Jamb 31-3/4" x 45-1/2"

	EATHER NINDOWS 8 P.O. Box 309 Medfe weathershiel	ord, WI 54451	QUOTE	Project C Quote	4/2020 01:15 PM Date: 09/23/2020 Quote #: 2389067 Date: 08/05/2020 /SOneSource 1.0
LINE #	QUANTITY 2	ATTRIBUTES P.O.:		UNIT	EXTENDED
	GL 17 18 1/2 19 1/2 19 1/2 19 1/2	Comple Mfg Fra See we Sizing T R/C Jar Gla No Prini - Factoo Sta 5 1 4 9/16 " Pine - F Insulate W/ Glazing W/ Glazing W/ Glazing W/ Silang T Pre Pre Pre Pre Sila	g Date 12/1/1988 to Present me Style Double Hung athershield.com for PG/DP information Method Jb to Jb/Frame Size) Size 19 1/2" X 23 1/4" nb Size 18 1/2" X 22" iss Size 17" X 20 1/2" ne/No Fingerjoint No Prime/No Fingerjoint y Applied ndard Subsill - /2" Installation Clips - Factory Applied Jamb Depth - Prefinished White ed Low E Dut Neat Clean Glass Bead Type - Colonial Dut Protective Film mpered Glass /er Spacer nert Airspace Gas ine - Wood Grille - Rectangular - Factory Applied /inished White - / 2 H /	C1 & C2	

(Viewed from Exterior) Rough Opening 19-1/2" x 23-1/4" Overall Jamb 18-1/2" x 22"

WEATHER	SHIELD.
---------	---------

P.O. Box 309 Medford, WI 54451 weathershield.com

Printed: 08/05/2020 05:05 PM Project Date: 08/05/2020

Quote #: 2389067 Quote Date: 08/05/2020 WSOneSource 1.0

UNIT	EXTENDED
D1	
	D1

QUOTE

(Viewed from Exterior)

Rough Opening 31-1/2" x 62" Overall Jamb 30-1/2" x 61-1/2"

WEATHER SHIELD.	Ν	/E/	ATH	ER	SH1	[ELD。
-----------------	---	-----	-----	----	-----	-------

P.O. Box 309 Medford, WI 54451 weathershield.com

QUOTE

Quote #: 2389067 Quote Date: 08/05/2020 WSOneSource 1.0

19 1 P.O.: Location: ATTIC Job: 1035 CLARK Weather Shield Double Hung Tilt Rectangle 610 1 Wide Complete Unit 		WSOneSource 1.0				
Location: ATTIC Job: 1035 CLARK Weather Shield Double Hung Tilt Rectangle 610 1 Wide Complete Unit 	(ATTRIBUTES UNIT EXTEN	UNIT EXTENDED		TY ATTRIBUTES	INE # QUANTIT	LINE
Pine - Prefinished White White Vinyl Jamb Liner Insulated Low E W/Out Neat Clean Glass Glazing Bead Type - Colonial W/Out Protective Film Tempered All Sash Silver Spacer W/Inert Airspace Gas 1 Lite -	P.O.: Location: ATTIC Job: 1035 CLARK Weather Shield Double Hung Tilt Rectangle 610 1 Wide Complete Unit 	UNIT EXTENDED	te Unit I Date 8/8/2008 to Present me Style Double Hung athershield.com for PG/DP information //ethod Jb to Jb/Frame Size - Even 0 Size 29 3/4" X 46" nb Size 28 3/4" X 45 1/2" R/O - Top 23' Venting R/O - Btm 23" ss Size - Top 23 5/16" X 17 7/8" - Bottom 23 5/16" X 17 7/8" ng Code - Operating White erior Panel/Sash Color White y Applied ndard Sillnose - /2" Installation Clips - Factory Applied Jamb Depth - refinished White ite Vinyl Jamb Liner d Low E Dut Neat Clean Glass Bead Type - Colonial Dut Protective Film npered All Sash er Spacer	1 P.O.: Location: ATTIC Job: 1035 CLARK Weather Complete Mfg Fran See weat Sizing Mt Glas Operating Poly V Stan Stan Whit Insulated Whit Insulated Win	9	

(Viewed from Exterior)

Rough Opening 29-3/4" x 46" Overall Jamb 28-3/4" x 45-1/2"

W	/E	AT	HER	SHI	ELD.	Ð
---	----	----	-----	-----	------	---

P.O. Box 309 Medford, WI 54451 weathershield.com

QUOTE

Quote #: 2389067 Quote Date: 08/05/2020 WSOneSource 1.0

					SOneSource 1.0
LINE #	QUANTITY	ATTRIBUTES		UNIT	EXTENDED
LINE # 20	QUANTITY 1	P.O.: Location: STAIRCAS Job: 1035 CLARK Weather Complete Mfg I Fram See weat Sizing Me R/O Jamt Venting F Glas Operating Poly W Stan Stan 5 1/2 4 9/16" J Pine - Pro Whit Insulated	Shield Double Hung Tilt Rectangle 610 1 Wide e Unit Date 8/8/2008 to Present he Style Double Hung thershield.com for PG/DP information ethod Jb to Jb/Frame Size - Even Size 31 1/2" X 58" o Size 30 1/2" X 57 1/2" R/O - Top 29" Venting R/O - Btm 29" s Size - Top 25 1/16" X 23 7/8" - Bottom 25 1/16" X 23 7/8" g Code - Operating Vhite rior Panel/Sash Color White Applied dard Sillnose - "Installation Clips - Factory Applied amb Depth - efinished White e Vinyl Jamb Liner Low E		EXTENDED
		Glazing E W/O Tem Silve W/In 1 Lite - White - D No J	ert Airspace Gas Pouble Locks - amb Jack Screws creen - White - NO-SEE-UM Mesh - Shipped Loose Unit		

(Viewed from Exterior)

Lead Time: 5 Weeks

Rough Opening 31-1/2" x 58" Overall Jamb 30-1/2" x 57-1/2" Miscellaneous Charges

Thank you for choosing Weather Shield Windows & Doors



P.O. Box 309 Medford, WI 54451 weathershield.com

Message Summary

Printed: 08/05/2020 05:05 PM Project Date: 08/05/2020

> Quote #: 2389067 Quote Date: 08/05/2020 WSOneSource 1.0

Message # Line Item/s <u>Message</u>