October 21, 2020

Rudy Garcia 1041 Clark Detroit MI 48209

RE: Application Number 20-6883; 1041 Clark: Hubbard Farms Historic District

Dear Mr. Garcia:

At the regularly scheduled meeting held virtually on October 14, 2020, the Detroit Historic District Commission ("Commission") reviewed the above-referenced application for building permit.

NOTICE OF DENIAL

Pursuant to Section 21-2-80 of the 2019 Detroit City Code, the Commission hereby issues a **Notice of Denial** which is effective as of October 21, 2020. The Commission finds the proposed work *does not* qualify for a Certificate of Appropriateness for the following reasons:

The removal of the existing windows and installation of new windows, as proposed in the attached application, does not meet the defined elements of design for the historic district nor the Secretary of the Interior's Standards for Rehabilitation, especially 2) The historic character of a property shall be retained and preserved. The removal of historic materials or alteration of features and spaces that characterize a property shall be avoided; 5) Distinctive features, finishes, and construction techniques or examples of craftsmanship that characterize a property shall be preserved; 6) Deteriorated historic features shall be repaired rather than replaced. Where the severity of deterioration requires replacement of a distinctive feature, the new feature shall match the old in design, color, texture, and other visual qualities and, where possible, materials. Replacement of missing features shall be substantiated by documentary, physical, or pictorial evidence; and 9) New additions, exterior alterations, or related new construction shall not destroy historic materials that characterize the property. The new work shall be differentiated from the old and shall be compatible with the massing, size, scale, and architectural features to protect the historic integrity of the property and its environment.

NOTICE TO PROCEED

Pursuant to MCL 399. 205 and Section 21-2-75 of the 2019 Detroit City Code, the Detroit Historic District Commission ("Commission") has reviewed the above-referenced application for building permit and has issued a Notice to Proceed effective as of October 21, 2020.

Removal of the existing windows and windows jambs and the installation of new wood, aluminum-clad windows without the required documentation showing the existing wood windows are beyond repair, is inappropriate to the historic district. However, as the property falls within the service area of the Bridging Neighborhoods I-75 Environmental Mitigation Program, and the property owners have been offered home mitigations to address noise and air quality impacts from increased truck traffic related to the Gordie Howe International Bridge Project, the following condition prevails:

(2) The resource is a deterrent to a major improvement program that will be of substantial benefit to the community. Substantial benefit shall be found only if the applicant proposing to do the work has obtained all necessary planning and zoning approvals, financing, and environmental clearances and the improvement program is otherwise feasible.

Please note this Notice to Proceed has been issued with the following conditions:

- The existing windows will remain in place until the replacement windows are approved by Commission staff.
- The new window frame dimensions shall not increase more than \(^1\)/4-inch (from the existing frame dimensions).
- The operation and glass within each new window unit will match the existing window. The dominant window style is double-hung, with one-over-one wood sash. Two exceptions to this condition include:
 - o A first floor, front elevation, center bay window, which is a large fixed window and leaded glass transom above.
 - o A first floor, rear elevation, sliding window.
- The existing casings, inner stop, and brick mould will be retained/will remain in their current condition.
- The leaded glass transom window will remain in place and be repaired as needed. A storm window may be installed to mitigate noise.
- Existing wood mullions, if present, will remain in place. New, single window units will be inserted into existing window openings.
- The new windows will be solid wood (exterior to be painted) **or** solid wood, aluminum-clad units. The exterior frame color will be submitted for review.
- The existing exterior wood brick mould will be retained and will remain covered with aluminum.

If any of the above conditions not be met, HDC staff will require the applicant to submit a revised proposal for the Commission's review at an upcoming meeting.

Please retain this Notice to Proceed for your files. You should now proceed to obtain a building permit from the City of Detroit Buildings and Safety Engineering Department. It is important to note that approval by the Detroit Historic District Commission does not waive the applicant's responsibility to comply with any other applicable ordinance or statute.

On behalf of the commission:

ander Dy

Audra Dye Staff

Detroit Historic District Commission

THIS IS A 3-PAGE FORM - ALL INFORMATION IS REQUIRED FOR PROJECT REVIEW

HISTORIC DISTRICT COMMISSION PROJECT REVIEW REQUEST

Date: 8/20/2020

.com

City of Detroit - Planning & Development Department 2 Woodward Avenue, Suite 808 Detroit, Michigan 48226

Detroit, monigan relle		
PROPERTY INFORMATION	A STATE OF THE STA	
ADDRESS: 1041 Clark Street	AKA:	
HISTORIC DISTRICT: Hubbard Farms		
SCOPE OF WORK: Windows/ (Check ALL that apply) Windows/ Doors Roof/Gutters/ Chimney		Landscape/Fence/ General Tree/Park Rehab
New Construction Demolition	Addition	Other:
APPLICANT IDENTIFICATION		
Property Owner/ Homeowner Contractor	Tenant or Business Occupant	Architect/Engineer/ Consultant
NAME: Logesh Rajendran COMPAN	Y NAME: DMC	consultants, Inc
ADDRESS: 13500 Foley CITY: Det	roit STATE	: <u>Ml</u> ZIP: ⁴⁸²⁰⁹
PHONE: 3134911815 MOBILE: EMAIL: Logeshr@dmcconsultantsusa.co		
PROJECT REVIEW REQUEST CHECKLIST		
Please attach the following documentation to your reque	est:	
PLEASE KEEP FILE SIZE OF ENTIRE SUBMISSION UNDER	R 30MB	NOTE:
X Completed Building Permit Application (highlighted portions only) Based on the scope of work,		
ePLANS Permit Number (only applicable if you've already applied for permits through ePLANS)		additional documentation may be required.
x Photographs of ALL sides of existing building or site		See www.detroitmi.gov/hdc for scope-specific requirements.
Detailed photographs of location of proposed wor (photographs to show existing condition(s), design, c	k olor, & material)	
X Description of existing conditions (including materials and design)		
Description of project (if replacing any existing material(s), include an explanation as to why replacementrather than repairof existing and/or construction of new is required)		
Detailed scope of work (formatted as bulleted list)		
Brochure/cut sheets for proposed replacement material(s) and/or product(s), as applicable		

Upon receipt of this documentation, staff will review and inform you of the next steps toward obtaining your building permit from the Buildings, Safety Engineering and Environmental Department (BSEED) to perform the work.

1041 Clark

City of Detroit

Bridging Neighborhoods

I-75 Environmental Mitigation Program



Description of Project

The Bridging Neighborhoods Program was created by City Council Resolution and approved by the Mayor on July 26, 2017.

The home for which this application was created falls within the service area of the I-75 Environmental Mitigation Program which, per Exhibit A Item H. of the resolution is required to provide a "retrofit package designed to protects occupants of the Retrofit-Eligible Home from air pollution and noise pollution.... Retrofit packages may include new windows; air filters; insulation; and/or heating, ventilation, and air conditioning systems."

Because of the requirement to provide new windows, we seek permission to replace the existing windows.

Scope of Work

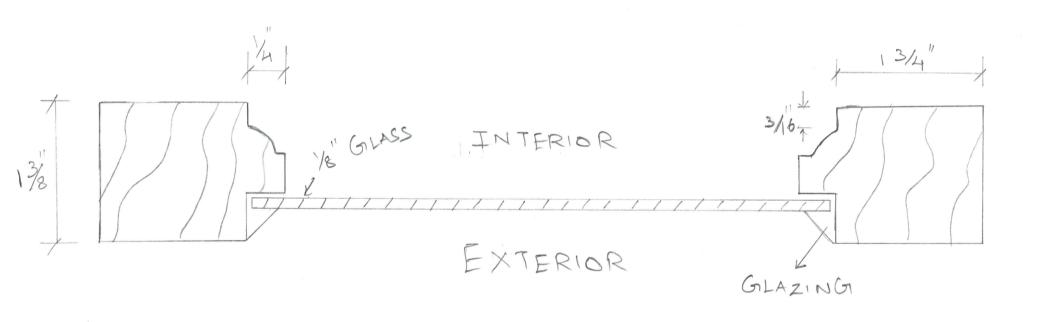
 Replacing existing wood windows with new STC 27 wood windows. Interior casings and stops will be retained. Exterior brick mold is covered with white aluminum trim outside (refer to the pictures attached). Existing living room window stained glass A10 is damaged (refer to the picture) and needs to be repaired.

Description of Existing Conditions

The property at 1041 Clark street has existing single pane, double hung wood windows.

As you review the provided images, you will see that these windows are in various states of repair.

The windows all have exterior white paint.

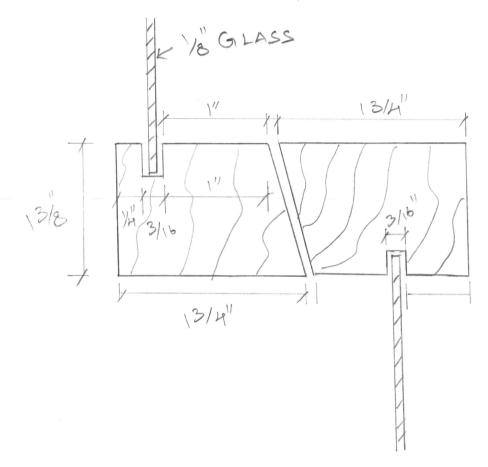


EXISTING SASH DETAILS

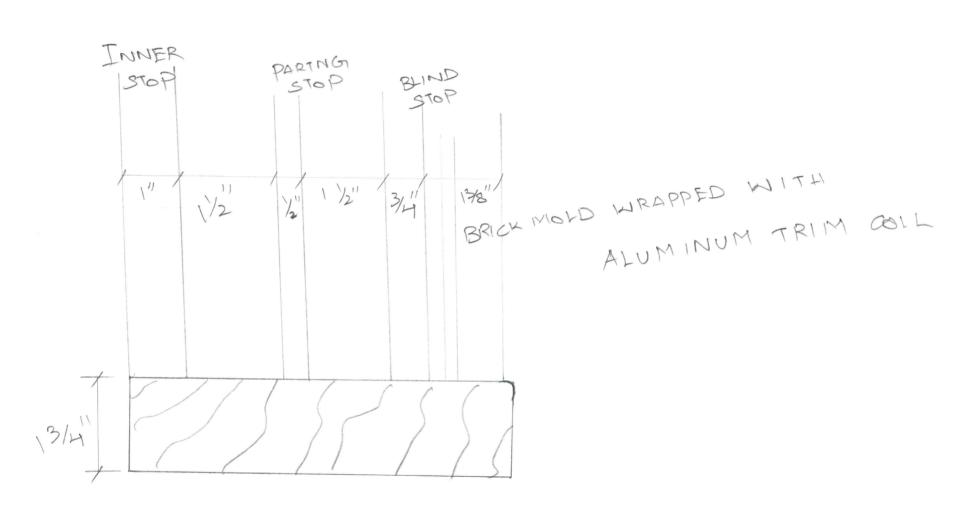
1035 CLARK and 1041 CLARK

NOT TO SCALE

EXISTING MEETING RAIL



1035 CLARK AND

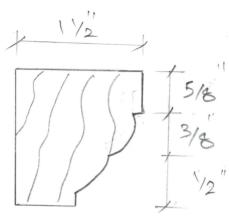


EXISTING SILL AND JAMB

1041 CHARK

EXISTING BRICK MOLD - COVERED WITH

ALUMINUM TRIM





Brochure/Cut Sheet

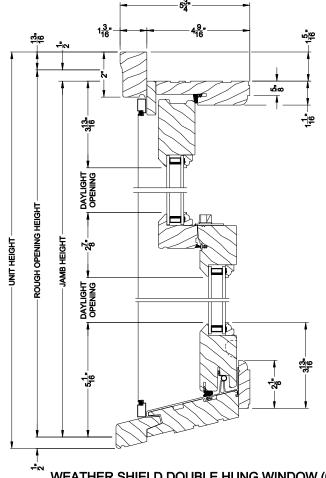
•

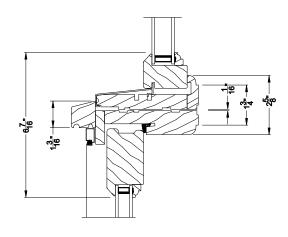
Weather Shield®

Double Hung Windows

CROSS SECTION DETAILS

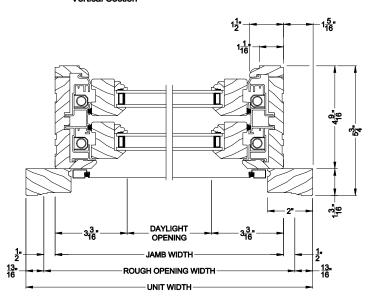
Weather Shield Series™

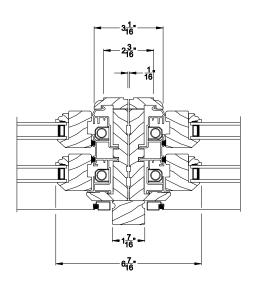




WEATHER SHIELD DOUBLE HUNG WINDOW Horizontal Stack Section - Transom Stack over DH

WEATHER SHIELD DOUBLE HUNG WINDOW (610) Vertical Section





WEATHER SHIELD DOUBLE HUNG WINDOW (610) Horizontal Section

WEATHER SHIELD DOUBLE HUNG WINDOW Vertical Mull Section - DH / DH

Note: All dimensions are approximate. Weather Shield reserves the right to change specifications without notice.

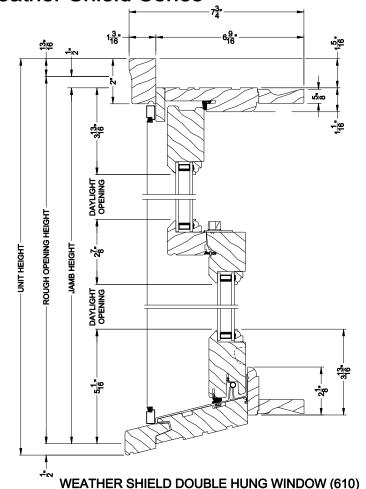
www.weathershield.com Weather Shield Windows and Doors REV 7/17

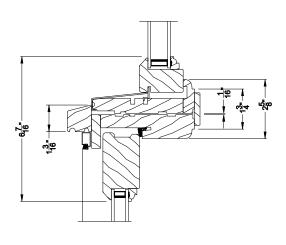
Weather Shield®

Double Hung Windows

CROSS SECTION DETAILS

Weather Shield Series™





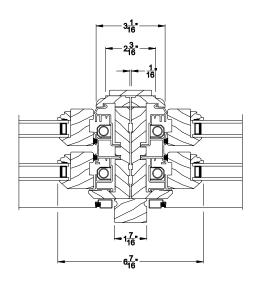
WEATHER SHIELD DOUBLE HUNG WINDOW Horizontal Stack Section - Transom Stack over DH

JAMB WIDTH

ROUGH OPENING WIDTH

UNIT WIDTH

Vertical Section - 6-9/16" jamb



WEATHER SHIELD DOUBLE HUNG WINDOW (610) WEATHER SHIELD DOUBLE HUNG WINDOW (610) Vertical Mull Section - DH / DH

Horizontal Section - 6-9/16" jamb

Note: All dimensions are approximate. Weather Shield reserves the right to change specifications without notice.

www.weathershield.com Weather Shield Windows and Doors REV 7/17



EXTERIOR COLOR OPTIONS

To help you get the exact look you desire, we offer an ever-expanding palette of durable and distinct exterior color options rated to the highest industry standards (AAMA 2605) for color retention. Our Premium windows and doors are available in 12 standard and 45 designer colors, 8 anodized and 4 radiant metallic colors, with unlimited custom color match aluminum finishes.



Designer Exterior Colors (AAMA 2605 premium paint)




Anodized Exterior Aluminum Finishes



Textured Exterior Aluminum Finishes



Finishes and colors shown may not be actual representations. Please visit an authorized Weather Shield dealer for color samples.



INTERIOR WOOD OPTIONS

Every home is different. So we give you choices to add your own special touch. Choose the wood grain and color that complement your design. Then add warmth and beauty with our factory finishes. Whether subtle or stunning, you'll find options to make a lasting impression.

Rich Wood Interiors

With eight wood species to choose from, there's sure to be one perfect for your home. For a truly unique look, other wood species are available upon request.



ISTANDARDI







CHARACTER







MIXED GRAIN FIR VERTICAL GRAIN FIR

FACTORY FINISHES ON PINE







FRUITWOOD



GOLDEN OAK



PRIMED PREFINSHED WHITE (LATEX)



PREFINSHED BLACK (LATEX)



WHITE POLY PAINT BLACK POLY PAINT

Durable Factory Finishes

Save time and money with our factory finishing. The wood is stained and sealed on all surfaces to repel moisture and includes two Clear Satin top coats for durability and easy cleaning.







Designer Stains

Explore our new furniture-grade stain offering created in partnership with leading paint and coatings manufacturer Sherwin-Williams®. These new stains provide clean, vivid colors with high pigmentation for excellent clarity and uniformity.

PROUDLY FINISHED WITH SHERWIN-WILLIAMS.

7 Step Process

Our intensive seven step process creates a long-lasting premium finish that will protect and enhance the beauty of your windows and doors for years to come.

7 STEPS TO CREATE A FURNITURE GRADE STAIN



FINE SANDING Prepares wood to

WASH COAT A toned wood conditioner that fills wood pores. and creates an

Primary color cost, designed to highlight the natural down the color and beauty of the wood. provides chemical

Builds a smooth surface that looks

end mosture.

resistance.

5.afaces are buffed. to create an air aamouth surface.

This step is used to even out the color and add depth and scratching. richness to the final co ice.

A specially formulated 2K Polyurethane topcoat dissigned to protect from UV and

Finishes and colors shown may not be actual representations. Please visit an authorized Weather Shield dealer for color samples. All finishes not available on all wood species. Please visit an authorized Weather Snielo dealer for catalis.

ARCHITECTURALLY INSPIRED, TECHNOLOGICALLY ADVANCED

Our double hung windows represent a one-of-a-kind approach to a popular choice in home design. With the versatility to open from the top or bottom, a breath of fresh air is never out of reach. From robust ventilation to energy efficiency and ease of use, double hung windows are a timeless classic.





High Quality Exteriors

Our aluminum exterior-dad wood products feature commercial-grade premium AAMA 2605 paint that resists fading and chalking. Extruded aluminum resists dents, dings and scratches and is backed by Weather Shield's 20-year limited warranty.

The 3-1/2" bottom rail creates clean lines and ideal architectural proportions.

The Beauty is in the Details

The **rigid integral nailing fin** makes installation simple and provides more durability than filmsy snap-in or fold-out fins found with other windows.

Butt jointed dadding accurately mimics traditional wood windows for a familiar aesthetic.





OUTSTANDING PERFORMANCE, EXCEPTIONAL EFFICIENCY

Selecting the right windows is crucial in determining the style and elegance of your home. We offer only top-of-the-line design and construction, so you can choose among the industry's most innovative options. State-of-the-art windows like these are an investment that pays for itself in a lifetime of reduced costs.

The Perfect Grille

Personalize your home with windows featuring a selection of bar widths and profiles, as well as traditional grille petterns and custom designs. For even greater creativity and design flexibility, most grilles can be manufactured from Weather Shield's custom wood interiors collection.





RECTANGLIAE



PRAIRE



PRAFFIE W/ VERTICAL BAR



COTTAGE



COTTAGET



OREL





SMILLATED DOUBLE HUNG

Putty Exterior Aluminum Profile



Colonial Interior Wood Profile



Putty Interior Wood Profile



Square Interior Wood Profile



Framed With You in Mind
Featuring a unique perimeter grille frame design that rests on the inside of the unit, Weather Shield windows employ a concealed pin system to snap the perimeter grille frame securely into place. These grilles can be easily removed in order to clean the entire interior glass surface.





Grilles Between the Glass

Airspace Grilles seal aluminum grille bars in either a sculpted or flat design between two panes of glass. Resulting in a classic aesthetic that is easy to dean and maintain.

Innovative Design; Classic Appeal

The best of modern energy efficiency meets old-world charm in Simulated Divided Lite (SDL) grilles. While mimicking the look of classic single-pane windows, SDL grilles offer exterior and interior grille bars either with or without an aluminum spacer bar — translating to powerful insulation and innovation.







5.8" FLAT



REFLECTIONS OF QUALITY

From specialty glass to high-end glazing, our windows are truly a cut above the rest. Add color and texture options to the glass in your home while enjoying the energy efficiency and quality for which we're known best.

Gold Standard

Weather Shield Premium Series products are certified and labeled according to the highest standards, set by the Window and Door Manufacturers Association (WDMA)/National Fenestration Ratings Council (NFRC) Certification Program. All WDMA/NFRC certified products must pass performance tests conducted by an independent lab for resistance to air leakage, water penetration and wind pressures.

Specialty Glass Options

Add color or texture — or privacy and modesty — to your palette of design. options. Special finishes and tint can give a project distinction. Specialty glass includes bronze, gray, rain and obscure.







High Quality Glaze


Maximize your windows' energy efficiency with the exclusive Zo-e-shield's glazing system. With powerful layers of Low-E coating, optional EasyCare® surface coating, inert gas-filled insulating airspace, and Real Warm-Edge™ spacers, our glazing options represent the ultimate in energy efficiency for any climate.

Glazing Options



Insulated Low-E All Climate

- . Minimizes the sun's heat and damaging UV rays in
- · Reflects the sun's heat back into room during cooler months



Zo-e-shield 5

Ultimate Solar Control

- · Strong resistance to the san's glating heat
- · Excellent
- insulating value. · Excellent protection against damaging
- · Maintains great clarity





Plus Room Side Low-E

- Combination of two los-e cortings
- Significantly improved energy off ciency
- Complies with northern Energy Star guidelines with interior LoE i89 coating





Zo-e-shield 5 Plus Laminated Interior

. Best resistance available

- to the sun's heat
- Minimizes glare and visible light transmittance
 - Superior sound control and UV protection



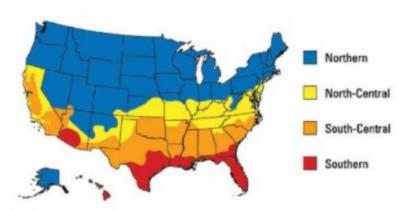


5 Coats of Low-E

- · Great insulating value · Controls glare and blocks the sun's heat in warmer months
- · Excellent for use in all climate regions


Energy Star

As a proud ENERGY STAR® partner, Weather Shield products are rated, certified and labeled for U-Value and Solar Heat Gain by the National Fenestration Rating Council (NFRC). Many of Weather Shield® windows not only meet, but exceed ENERGY STAR® standards for energy efficient windows and doors. Using ENERGY STAR® windows can also help you save money through various tax rebates and incentives.





The ENERGY STAR® criteria for residential windows and doors are tailored to four Climate Zones. A product's energy efficiency for a given climate is based on its impact on heat gain and loss in cold weather and heat gain in warm weather. Check to see what ENERGY STAR® climate zone you live in utilizing the climate map above.



SCREEN AND TRIM OPTIONS

Weather Shield's high-visibility screen options maximize your view and allow more light to flow in. Then add unparalleled design flexibility and customization with our wood interior and aluminum exterior trim options. Available for curved and angle-shaped windows and doors, adding distinctive architectural detail.

Screen Options

Screens allow you to enjoy fresh air flow throughout your home all while keeping out pesky insects. Our High-Visibility, No See-um screen doth utilizes a much finer mesh that offers more air flow along with better optical clarity. Also available in aluminum, non-glare mesh.

Retractable and Wood Screen

Our retractable screen offers unmatched operation with a fully concealed screen channel that maximizes your viewing area. Engineered brake system allows for hands free operation and smooth screen retraction with fully concealed screen components creating a tailored upscale aesthetic.

Hinged from the side, and easily removed for repairs or maintenance, our wood hinged screen option welcomes the natural wood character into your home.



Exterior Trim Options

Our exterior trim accessories allow for a clean and finished exterior look. Available in any of our standard, designer, radiant metallic, or anodized aluminum finishes, these exterior casings add an ideal finishing touch.



MUMINUM



5/8" ALUMINU BROW/OULD



3 1/2 ALLVINUS FLAT CASING



ALUBANUM HISTORICAL BROWNOLD



1" BULL NOSE



2" BULL NOSE



1" FULL ROU

Interior Trim Options

Available in any of our rich wood interiors and finishes, these trims are expertly dried, milled and jointed together reflecting the quality you expect.



WM327 (2-1/4")



WM356(2-1/4")



WW566 (2-1/45)



WM316-(2-1/4)



WM351 (2-1/2")



WM444 (3-114")



WW45 (3-1/4")



WNDSDR CASNS (3-1/2*)



FLAT CASINS (3-1/21)



ROSETTE (SMALL AND LARGE SASLARIE)

Commercial Custom Design Solutions

Weather Shield specializes in engineering the perfect solution for your unique window and door challenges. From the replication of historical trim to the creation of custom aluminum extrusions, Weather Shield has the expertise to ensure the success of your next commercial project:

- · Custom aluminum extrusions
- · Specialized paint and anodized finishing





A1 Interior A2 Interior





A3 Interior



A3 Interior




A5 Interior




A6 Interior



A7 Interior



A8 Interior A9 Interior






A10 Interior - 41% + •

A11 Interior





B1 Interior

B2 Interior



B3 Interior




B4 Interior




B5 Interior



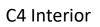
C1 Interior



C2 Interior




C3 Interior 3 K 74





C5 Interior



WINDOWS & DOORS

P.O. Box 309 Medford, WI 54451 weathershield.com

QUOTE

Printed: 08/05/2020 05:22 PM Project Date: 08/05/2020

> Quote #: 2389337 Quote Date: 08/05/2020 WSOneSource 1.0

Sold To: 59377

DMC GROUP 13500 FOLEY ST DETROIT, MI 48227 Ship To: 59377

DMC GROUP

Delivery Instructions:

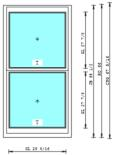
Deliver To:

LINE# **QUANTITY ATTRIBUTES** UNIT **EXTENDED**

2 P.O.: 1

> Location: FRONT FOYER/DINING ROOM Job: 1041 CLARK

A8 & C4



JB 33 3/4 RO 34 3/4 Weather Shield Double Hung Tilt Rectangle 610 1 Wide

Complete Unit

---- Mfg Date 8/8/2008 to Present

---- Frame Style Double Hung

See weathershield.com for PG/DP information Sizing Method Jb to Jb/Frame Size - Even

---- R/O Size 34 3/4" X 66"

-- Jamb Size 33 3/4" X 65 1/2"

Venting R/O - Top 33" Venting R/O - Btm 33"

-- Glass Size - Top 28 5/16" X 27 7/8" - Bottom 28 5/16" X 27 7/8"

Operating Code - Operating

Poly - - White

---- Exterior Panel/Sash Color White

- Factory Applied

---- Standard Sillnose -

-- 5 1/2" Installation Clips - Factory Applied

4 9/16" Jamb Depth -Pine - Prefinished White --- White Vinyl Jamb Liner

Insulated Low E

---- W/Out Neat Clean Glass

Glazing Bead Type - Colonial ---- W/Out Protective Film

---- Tempered All Sash

---- Silver Spacer

-- W/Inert Airspace Gas

1 Lite -

White - Double Locks -

- No Jamb Jack Screws

W/Full Screen - White - NO-SEE-UM Mesh - Shipped Loose

Standard Unit No Field Prepping

(Viewed from Exterior)

Rough Opening 34-3/4" x 66" Overall Jamb 33-3/4" x 65-1/2"

WINDOWS & DOORS

P.O. Box 309 Medford, WI 54451 weathershield.com

2

QUOTE

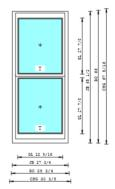
Printed: 08/05/2020 05:22 PM Project Date: 08/05/2020

A9 & A11

Quote #: 2389337 Quote Date: 08/05/2020 WSOneSource 1.0

LINE# QUANTITY **ATTRIBUTES** UNIT **EXTENDED** 2 P.O.:

> Location: FRONT FOYER Job: 1041 CLARK



Weather Shield Double Hung Tilt Rectangle 610 1 Wide Complete Unit

-- Mfg Date 8/8/2008 to Present

----- Frame Style Double Hung See weathershield.com for PG/DP information

See weathershied.com for PG/DP information
Sizing Method Jb to Jb/Frame Size - Even
------ R/O Size 28 3/4" X 66"
----- Jamb Size 27 3/4" X 65 1/2"
Venting R/O - Top 33" Venting R/O - Btm 33"
----- Glass Size - Top 22 5/16" X 27 7/8" - Bottom 22 5/16" X 27 7/8"

Operating Code - Operating

Poly - - White ---- Exterior Panel/Sash Color White

- Factory Applied

---- Standard Sillnose

---- 5 1/2" Installation Clips - Factory Applied

4 9/16" Jamb Depth -Pine - Prefinished White --- White Vinyl Jamb Liner Insulated Low E

---- W/Out Neat Clean Glass

Glazing Bead Type - Colonial

---- W/Out Protective Film ---- Tempered All Sash

---- Silver Spacer

---- W/Inert Airspace Gas

1 Lite -

White - Double Locks -

-- No Jamb Jack Screws

W/Full Screen - White - NO-SEE-UM Mesh - Shipped Loose

Standard Unit No Field Prepping

(Viewed from Exterior)

Rough Opening 28-3/4" x 66" Overall Jamb 27-3/4" x 65-1/2"

WINDOWS & DOORS

P.O. Box 309 Medford, WI 54451 weathershield.com

1

QUOTE

Printed: 09/23/2020 09:05 AM Project Date: 09/23/2020


A10

Quote #: 2389337 Quote Date: 08/05/2020 WSOneSource 1.0

LINE# QUANTITY **ATTRIBUTES** UNIT **EXTENDED**

P.O.: Location: LIVING ROOM

Job: 1041 CLARK



Weather Shield Double Hung Tilt Rectangle 610 1 Wide

Complete Unit

Mfg Date 8/8/2008 to Present

----- Frame Style Double Hung See weathershield.com for PG/DP information

Glass Size - Top 38 5/16" X 13 5/8" - Bottom 38 5/16" X 42 1/8"

Operating Code - Top Sash Stationary

Primed - - Primed

-- Exterior Panel/Sash Color Primed

- Factory Applied

-- Standard Sillnose -

---- 5 1/2" Installation Clips - Factory Applied

4 9/16" Jamb Depth -

Pine - Prefinished White

-- White Vinyl Jamb Liner

Insulated Low E

-- W/Out Neat Clean Glass

Glazing Bead Type - Colonial
----- W/Out Protective Film

---- Tempered All Sash

---- Silver Spacer ---- W/Inert Airspace Gas

1 Lite -

White - Double Locks -

-- No Jamb Jack Screws

W/Full Screen - White - NO-SEE-UM Mesh - Shipped Loose

Standard Unit No Field Prepping

(Viewed from Exterior)

Rough Opening 44-3/4" x 66" Overall Jamb 43-3/4" x 65-1/2"

WINDOWS & DOORS

P.O. Box 309 Medford, WI 54451 weathershield.com

2

4

QUOTE

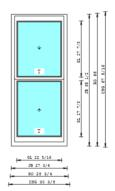
Printed: 08/05/2020 05:22 PM Project Date: 08/05/2020

C3

Quote #: 2389337 Quote Date: 08/05/2020 WSOneSource 1.0

ATTRIBUTES LINE# QUANTITY UNIT **EXTENDED** P.O.:

> Location: DINING ROOM Job: 1041 CLARK



Weather Shield Double Hung Tilt Rectangle 610 1 Wide

Complete Unit

Mfg Date 8/8/2008 to Present

----- Frame Style Double Hung See weathershield.com for PG/DP information

See weathershied.com for PG/DP information
Sizing Method Jb to Jb/Frame Size - Even
------ R/O Size 28 3/4" X 66"
----- Jamb Size 27 3/4" X 65 1/2"
Venting R/O - Top 33" Venting R/O - Btm 33"
----- Glass Size - Top 22 5/16" X 27 7/8" - Bottom 22 5/16" X 27 7/8"

Operating Code - Operating

Poly - - White ---- Exterior Panel/Sash Color White

- Factory Applied

---- Standard Sillnose

---- 5 1/2" Installation Clips - Factory Applied

4 9/16" Jamb Depth -Pine - Prefinished White --- White Vinyl Jamb Liner Insulated Low E

---- W/Out Neat Clean Glass

Glazing Bead Type - Colonial

---- W/Out Protective Film

---- Tempered All Sash

---- Silver Spacer

----- W/Inert Airspace Gas

1 Lite -

White - Double Locks -

-- No Jamb Jack Screws

W/Full Screen - White - NO-SEE-UM Mesh - Shipped Loose

Standard Unit No Field Prepping

(Viewed from Exterior)

Rough Opening 28-3/4" x 66" Overall Jamb 27-3/4" x 65-1/2"

WINDOWS & DOORS

P.O. Box 309 Medford, WI 54451 weathershield.com

QUOTE

Printed: 08/05/2020 05:22 PM Project Date: 08/05/2020

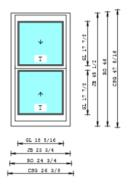
C4

Quote #: 2389337 Quote Date: 08/05/2020 WSOneSource 1.0

ATTRIBUTES LINE# QUANTITY UNIT **EXTENDED**

1 P.O.:

Location: BATHROOM Job: 1041 CLARK



Weather Shield Double Hung Tilt Rectangle 610 1 Wide

Complete Unit

Mfg Date 8/8/2008 to Present

----- Frame Style Double Hung See weathershield.com for PG/DP information

See weathershied.com for PG/DP information
Sizing Method Jb to Jb/Frame Size - Even
------ R/O Size 24 3/4" X 46"
----- Jamb Size 23 3/4" X 45 1/2"
Venting R/O - Top 23" Venting R/O - Btm 23"
----- Glass Size - Top 18 5/16" X 17 7/8" - Bottom 18 5/16" X 17 7/8"

Operating Code - Operating

Poly - - White ---- Exterior Panel/Sash Color White

- Factory Applied

---- Standard Sillnose

---- 5 1/2" Installation Clips - Factory Applied

4 9/16" Jamb Depth -Pine - Prefinished White --- White Vinyl Jamb Liner Insulated Low E ---- W/Out Neat Clean Glass

Glazing Bead Type - Colonial
----- W/Out Protective Film

---- Obscure

---- Tempered All Sash

---- Silver Spacer ---- W/Inert Airspace Gas

1 Lite -

White - Single Lock -

-- No Jamb Jack Screws

W/Full Screen - White - NO-SEE-UM Mesh - Shipped Loose

Standard Unit No Field Prepping

(Viewed from Exterior)

Rough Opening 24-3/4" x 46" Overall Jamb 23-3/4" x 45-1/2" Lead Time: 5 Weeks

Phone # 248 353-6343

WINDOWS & DOORS

P.O. Box 309 Medford, WI 54451 weathershield.com

QUOTE

Printed: 09/24/2020 12:48 PM Project Date: 09/23/2020

> Quote #: 2389337 Quote Date: 08/05/2020 WSOneSource 1.0


ATTRIBUTES LINE# **QUANTITY** UNIT **EXTENDED** 6 1 P.O.:

----- Glass Size - Active 15 1/2" X 20 13/16" - Inactive 15 1/2" X 20 13/16"

Weather Shield Double Slider Rectangle 6401 1 Wide

Location: KITCHEN Job: 1041 CLARK

Х 0





Primed - - Primed -- Exterior Panel/Sash Color Primed - Factory Applied ---- Standard Sillnose -

Mfg Date 8/1/2006 to Present

Sizing Method Jb to Jb/Frame Size
---- R/O Size 37 3/4" X 27 1/2" ---- Jamb Size 36 3/4" X 27'

See weathershield.com for PG/DP information

-- 5 1/2" Installation Clips - Factory Applied 4 9/16" Jamb Depth -

Pine - Prefinished White

Operating Code - XO

-- White Vinyl Jamb Liner

Insulated Low E

Complete Unit

----- Frame Style Slider

-- W/Out Neat Clean Glass

Glazing Bead Type - Colonial
----- W/Out Protective Film

---- Silver Spacer -- W/Inert Airspace Gas

1 Lite -

White - Single Lock -W/Full Screen - White - NO-SEE-UM Mesh - Shipped Loose

Standard Unit No Field Prepping

(Viewed from Exterior)

Rough Opening 37-3/4" x 27-1/2" Overall Jamb 36-3/4" x 27"

WINDOWS & DOORS

P.O. Box 309 Medford, WI 54451 weathershield.com

QUOTE

Printed: 08/05/2020 05:22 PM Project Date: 08/05/2020

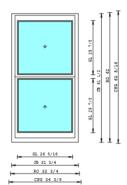
B2

Quote #: 2389337 Quote Date: 08/05/2020 WSOneSource 1.0

ATTRIBUTES LINE# QUANTITY UNIT **EXTENDED**

1 P.O.:

Location: KITCHEN Job: 1041 CLARK



Weather Shield Double Hung Tilt Rectangle 610 1 Wide Complete Unit Mfg Date 8/8/2008 to Present

----- Frame Style Double Hung See weathershield.com for PG/DP information

See weathershied.com for PG/DP information
Sizing Method Jb to Jb/Frame Size - Even
------ R/O Size 32 3/4" X 62"
----- Jamb Size 31 3/4" X 61 1/2"
Venting R/O - Top 31" Venting R/O - Btm 31"
----- Glass Size - Top 26 5/16" X 25 7/8" - Bottom 26 5/16" X 25 7/8"

Operating Code - Operating

Poly - - White ---- Exterior Panel/Sash Color White

- Factory Applied

---- Standard Sillnose -

---- 5 1/2" Installation Clips - Factory Applied

4 9/16" Jamb Depth -Pine - Prefinished White --- White Vinyl Jamb Liner Insulated Low E

---- W/Out Neat Clean Glass Glazing Bead Type - Colonial
----- W/Out Protective Film

---- Silver Spacer

---- W/Inert Airspace Gas

1 Lite -

White - Single Lock -

----- No Jamb Jack Screws W/Full Screen - White - NO-SEE-UM Mesh - Shipped Loose

Standard Unit No Field Prepping

(Viewed from Exterior)

Rough Opening 32-3/4" x 62" Overall Jamb 31-3/4" x 61-1/2"

WINDOWS & DOORS

P.O. Box 309 Medford, WI 54451 weathershield.com

1

QUOTE


Printed: 08/05/2020 05:22 PM Project Date: 08/05/2020

> Quote #: 2389337 Quote Date: 08/05/2020 WSOneSource 1.0

ATTRIBUTES LINE# QUANTITY UNIT **EXTENDED**

P.O.:

Location: KITCHEN Job: 1041 CLARK



Weather Shield Double Hung Tilt Rectangle 610 1 Wide

Complete Unit

Mfg Date 8/8/2008 to Present

----- Frame Style Double Hung See weathershield.com for PG/DP information

See weathershied.com for PG/DP information
Sizing Method Jb to Jb/Frame Size - Even
------ R/O Size 32 3/4" X 62"
----- Jamb Size 31 3/4" X 61 1/2"
Venting R/O - Top 31" Venting R/O - Btm 31"
----- Glass Size - Top 26 5/16" X 25 7/8" - Bottom 26 5/16" X 25 7/8"

Operating Code - Operating

Poly - - White ---- Exterior Panel/Sash Color White

- Factory Applied

---- Standard Sillnose -

---- 5 1/2" Installation Clips - Factory Applied

4 9/16" Jamb Depth -Pine - Prefinished White

--- White Vinyl Jamb Liner

Insulated Low E

---- W/Out Neat Clean Glass

Glazing Bead Type - Colonial
----- W/Out Protective Film

---- Silver Spacer

---- W/Inert Airspace Gas

1 Lite -

White - Single Lock -

----- No Jamb Jack Screws W/Full Screen - White - NO-SEE-UM Mesh - Shipped Loose

Standard Unit No Field Prepping

(Viewed from Exterior)

Rough Opening 32-3/4" x 62" Overall Jamb 31-3/4" x 61-1/2"

Lead Time: 5 Weeks

B1

WINDOWS & DOORS

P.O. Box 309 Medford, WI 54451 weathershield.com

QUOTE

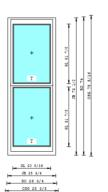
Printed: 08/05/2020 05:22 PM Project Date: 08/05/2020

B3 & B4

Quote #: 2389337 Quote Date: 08/05/2020 WSOneSource 1.0

LINE# QUANTITY **ATTRIBUTES** UNIT **EXTENDED** 2 P.O.:

> Location: STAIRCASE Job: 1041 CLARK



Weather Shield Double Hung Tilt Rectangle 610 1 Wide

Complete Unit

Mfg Date 8/8/2008 to Present

----- Frame Style Double Hung See weathershield.com for PG/DP information

Operating Code - Operating

Poly - - White ---- Exterior Panel/Sash Color White

- Factory Applied

---- Standard Sillnose

---- 5 1/2" Installation Clips - Factory Applied

4 9/16" Jamb Depth -Pine - Prefinished White --- White Vinyl Jamb Liner

Insulated Low E

---- W/Out Neat Clean Glass

Glazing Bead Type - Colonial ---- W/Out Protective Film

---- Tempered All Sash

---- Silver Spacer

---- W/Inert Airspace Gas

1 Lite -

White - Single Lock -

-- No Jamb Jack Screws

W/Full Screen - White - NO-SEE-UM Mesh - Shipped Loose

Standard Unit No Field Prepping

(Viewed from Exterior)

Rough Opening 26-3/4" x 74" Overall Jamb 25-3/4" x 73-1/2"

WINDOWS & DOORS

P.O. Box 309 Medford, WI 54451 weathershield.com

2

QUOTE

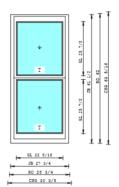
Printed: 08/05/2020 05:22 PM Project Date: 08/05/2020

A5 & A7

Quote #: 2389337 Quote Date: 08/05/2020 WSOneSource 1.0

LINE# QUANTITY **ATTRIBUTES** UNIT **EXTENDED** 10 P.O.:

> Location: BEDROOM Job: 1041 CLARK



Weather Shield Double Hung Tilt Rectangle 610 1 Wide

Complete Unit

Mfg Date 8/8/2008 to Present

----- Frame Style Double Hung See weathershield.com for PG/DP information

See weathershied.com for PG/DP information
Sizing Method Jb to Jb/Frame Size - Even
------ R/O Size 28 3/4" X 62"
----- Jamb Size 27 3/4" X 61 1/2"
Venting R/O - Top 31" Venting R/O - Btm 31"
----- Glass Size - Top 22 5/16" X 25 7/8" - Bottom 22 5/16" X 25 7/8"

Operating Code - Operating

Poly - - White ---- Exterior Panel/Sash Color White

- Factory Applied

---- Standard Sillnose

---- 5 1/2" Installation Clips - Factory Applied

4 9/16" Jamb Depth -Pine - Prefinished White --- White Vinyl Jamb Liner

Insulated Low E

---- W/Out Neat Clean Glass Glazing Bead Type - Colonial

---- W/Out Protective Film

---- Tempered All Sash

---- Silver Spacer

---- W/Inert Airspace Gas

1 Lite -

White - Single Lock -

-- No Jamb Jack Screws

W/Full Screen - White - NO-SEE-UM Mesh - Shipped Loose

Standard Unit No Field Prepping

(Viewed from Exterior)

Rough Opening 28-3/4" x 62" Overall Jamb 27-3/4" x 61-1/2"

WINDOWS & DOORS

P.O. Box 309 Medford, WI 54451 weathershield.com

1

11

QUOTE

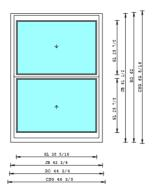
Printed: 08/05/2020 05:22 PM Project Date: 08/05/2020

A6

Quote #: 2389337 Quote Date: 08/05/2020 WSOneSource 1.0

ATTRIBUTES LINE# QUANTITY UNIT **EXTENDED** P.O.:

> Location: BATHROOM Job: 1041 CLARK



Weather Shield Double Hung Tilt Rectangle 610 1 Wide Complete Unit Mfg Date 8/8/2008 to Present

----- Frame Style Double Hung See weathershield.com for PG/DP information

Operating Code - Operating

Poly - - White ---- Exterior Panel/Sash Color White

- Factory Applied

---- Standard Sillnose

---- 5 1/2" Installation Clips - Factory Applied

4 9/16" Jamb Depth -Pine - Prefinished White --- White Vinyl Jamb Liner Insulated Low E

---- W/Out Neat Clean Glass Glazing Bead Type - Colonial
----- W/Out Protective Film

---- Obscure

---- Silver Spacer

---- W/Inert Airspace Gas

1 Lite -

White - Double Locks --- No Jamb Jack Screws

W/Full Screen - White - NO-SEE-UM Mesh - Shipped Loose

Standard Unit No Field Prepping

(Viewed from Exterior)

Rough Opening 44-3/4" x 62" Overall Jamb 43-3/4" x 61-1/2"

WINDOWS & DOORS

P.O. Box 309 Medford, WI 54451 weathershield.com

QUOTE

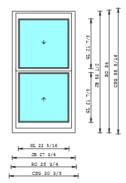
Printed: 08/05/2020 05:22 PM Project Date: 08/05/2020

> Quote #: 2389337 Quote Date: 08/05/2020 WSOneSource 1.0

LINE# QUANTITY **ATTRIBUTES** UNIT **EXTENDED** 12

P.O.: Location: BEDROOM

Job: 1041 CLARK



Weather Shield Double Hung Tilt Rectangle 610 1 Wide

Complete Unit

Mfg Date 8/8/2008 to Present

----- Frame Style Double Hung See weathershield.com for PG/DP information

Operating Code - Operating

Poly - - White ----- Exterior Panel/Sash Color White

- Factory Applied

---- Standard Sillnose -

---- 5 1/2" Installation Clips - Factory Applied

4 9/16" Jamb Depth -Pine - Prefinished White

--- White Vinyl Jamb Liner Insulated Low E

---- W/Out Neat Clean Glass

Glazing Bead Type - Colonial

---- W/Out Protective Film ---- Silver Spacer

---- W/Inert Airspace Gas

1 Lite -

White - Single Lock -

-- No Jamb Jack Screws

W/Full Screen - White - NO-SEE-UM Mesh - Shipped Loose

Standard Unit No Field Prepping

(Viewed from Exterior)

Rough Opening 28-3/4" x 54" Overall Jamb 27-3/4" x 53-1/2"

Lead Time: 5 Weeks

A3 & A4

WINDOWS & DOORS

P.O. Box 309 Medford, WI 54451 weathershield.com

QUOTE

Printed: 08/05/2020 05:22 PM Project Date: 08/05/2020

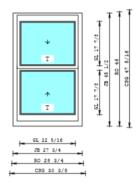
C₂

Quote #: 2389337 Quote Date: 08/05/2020 WSOneSource 1.0

LINE#	QUANTITY	ATTRIBUTES	UNIT	EXTENDED
13	1	P.O.:		

1

Location: BATHROOM Job: 1041 CLARK



Weather Shield Double Hung Tilt Rectangle 610 1 Wide

Complete Unit

Mfg Date 8/8/2008 to Present

----- Frame Style Double Hung See weathershield.com for PG/DP information

Operating Code - Operating

Poly - - White ---- Exterior Panel/Sash Color White

- Factory Applied

---- Standard Sillnose

---- 5 1/2" Installation Clips - Factory Applied

4 9/16" Jamb Depth -Pine - Prefinished White --- White Vinyl Jamb Liner

Insulated Low E

---- W/Out Neat Clean Glass

Glazing Bead Type - Colonial
----- W/Out Protective Film

---- Obscure

---- Tempered All Sash

---- Silver Spacer ---- W/Inert Airspace Gas

1 Lite -

White - Single Lock -

-- No Jamb Jack Screws

W/Full Screen - White - NO-SEE-UM Mesh - Shipped Loose

Standard Unit No Field Prepping

(Viewed from Exterior)

Rough Opening 28-3/4" x 46" Overall Jamb 27-3/4" x 45-1/2"

WINDOWS & DOORS

P.O. Box 309 Medford, WI 54451 weathershield.com

2

QUOTE

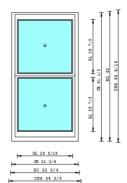
Printed: 08/05/2020 05:22 PM Project Date: 08/05/2020

C1 & D2

Quote #: 2389337 Quote Date: 08/05/2020 WSOneSource 1.0

LINE# QUANTITY **ATTRIBUTES** UNIT **EXTENDED** 14 P.O.:

> Location: BEDROOM Job: 1041 CLARK



Weather Shield Double Hung Tilt Rectangle 610 1 Wide Complete Unit Mfg Date 8/8/2008 to Present

----- Frame Style Double Hung See weathershield.com for PG/DP information

See weathershied.com for PG/DP information
Sizing Method Jb to Jb/Frame Size - Even
----- R/O Size 32 3/4" X 62"
----- Jamb Size 31 3/4" X 61 1/2"
Venting R/O - Top 31" Venting R/O - Btm 31"
----- Glass Size - Top 26 5/16" X 25 7/8" - Bottom 26 5/16" X 25 7/8"

Operating Code - Operating

Poly - - White ----- Exterior Panel/Sash Color White

- Factory Applied

---- Standard Sillnose -

---- 5 1/2" Installation Clips - Factory Applied

4 9/16" Jamb Depth -Pine - Prefinished White --- White Vinyl Jamb Liner Insulated Low E

---- W/Out Neat Clean Glass Glazing Bead Type - Colonial
----- W/Out Protective Film

---- Silver Spacer

---- W/Inert Airspace Gas

1 Lite -

White - Single Lock -

----- No Jamb Jack Screws W/Full Screen - White - NO-SEE-UM Mesh - Shipped Loose

Standard Unit No Field Prepping

(Viewed from Exterior)

Rough Opening 32-3/4" x 62" Overall Jamb 31-3/4" x 61-1/2"

WINDOWS & DOORS

P.O. Box 309 Medford, WI 54451 weathershield.com

2

QUOTE

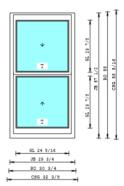
Printed: 08/05/2020 05:22 PM Project Date: 08/05/2020

B5

Quote #: 2389337 Quote Date: 08/05/2020 WSOneSource 1.0

LINE# QUANTITY **ATTRIBUTES** UNIT **EXTENDED** 15 P.O.:

> Location: ATTIC Job: 1041 CLARK



Weather Shield Double Hung Tilt Rectangle 610 1 Wide Complete Unit

- Mfg Date 8/8/2008 to Present

----- Frame Style Double Hung See weathershield.com for PG/DP information

See weathershied.com for PG/DP information
Sizing Method Jb to Jb/Frame Size - Even
------ R/O Size 30 3/4" X 58"
----- Jamb Size 29 3/4" X 57 1/2"
Venting R/O - Top 29" Venting R/O - Btm 29"
----- Glass Size - Top 24 5/16" X 23 7/8" - Bottom 24 5/16" X 23 7/8"

Operating Code - Operating

Poly - - White ---- Exterior Panel/Sash Color White

- Factory Applied

---- Standard Sillnose

---- 5 1/2" Installation Clips - Factory Applied

4 9/16" Jamb Depth -Pine - Prefinished White --- White Vinyl Jamb Liner

Insulated Low E

---- W/Out Neat Clean Glass

Glazing Bead Type - Colonial

---- W/Out Protective Film

---- Tempered All Sash ---- Silver Spacer

---- W/Inert Airspace Gas

1 Lite -

White - Single Lock -

-- No Jamb Jack Screws

W/Full Screen - White - NO-SEE-UM Mesh - Shipped Loose

Standard Unit No Field Prepping

(Viewed from Exterior)

Rough Opening 30-3/4" x 58" Overall Jamb 29-3/4" x 57-1/2"

WINDOWS & DOORS

P.O. Box 309 Medford, WI 54451 weathershield.com

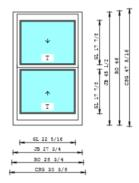
QUOTE

Printed: 08/05/2020 05:22 PM Project Date: 08/05/2020

> Quote #: 2389337 Quote Date: 08/05/2020 WSOneSource 1.0

ATTRIBUTES LINE# QUANTITY UNIT **EXTENDED** 16 1 P.O.:

> Location: ATTIC Job: 1041 CLARK



Weather Shield Double Hung Tilt Rectangle 610 1 Wide Complete Unit Mfg Date 8/8/2008 to Present

----- Frame Style Double Hung See weathershield.com for PG/DP information

Operating Code - Operating

Poly - - White ---- Exterior Panel/Sash Color White

- Factory Applied

---- Standard Sillnose

---- 5 1/2" Installation Clips - Factory Applied

4 9/16" Jamb Depth -Pine - Prefinished White --- White Vinyl Jamb Liner Insulated Low E

---- W/Out Neat Clean Glass

Glazing Bead Type - Colonial

---- W/Out Protective Film

---- Tempered All Sash

---- Silver Spacer

----- W/Inert Airspace Gas

1 Lite -

White - Single Lock -

-- No Jamb Jack Screws

W/Full Screen - White - NO-SEE-UM Mesh - Shipped Loose

Standard Unit No Field Prepping

(Viewed from Exterior)

Rough Opening 28-3/4" x 46" Overall Jamb 27-3/4" x 45-1/2"

WINDOWS & DOORS

P.O. Box 309 Medford, WI 54451 weathershield.com

1

QUOTE

Printed: 08/05/2020 05:22 PM Project Date: 08/05/2020

> Quote #: 2389337 Quote Date: 08/05/2020 WSOneSource 1.0

ATTRIBUTES LINE# QUANTITY UNIT **EXTENDED** 17 P.O.:

> Location: ATTIC Job: 1041 CLARK

GL 26 5/16 JB 31 3/4 RO 32 3/4 CSG 34 3/8 Weather Shield Double Hung Tilt Rectangle 610 1 Wide Complete Unit Mfg Date 8/8/2008 to Present

----- Frame Style Double Hung See weathershield.com for PG/DP information

Sizing Method Jb to Jb/Frame Size - Even

Sizing Method Jb to JoP-frame Size - Even
----- R/O Size 32 3/4" X 46"
----- Jamb Size 31 3/4" X 45 1/2"
Venting R/O - Top 23" Venting R/O - Btm 23"
----- Glass Size - Top 26 5/16" X 17 7/8" - Bottom 26 5/16" X 17 7/8"

Operating Code - Operating

Poly - - White ----- Exterior Panel/Sash Color White

- Factory Applied

---- Standard Sillnose

---- 5 1/2" Installation Clips - Factory Applied

4 9/16" Jamb Depth -Pine - Prefinished White --- White Vinyl Jamb Liner

Insulated Low E

---- W/Out Neat Clean Glass

Glazing Bead Type - Colonial

---- W/Out Protective Film

---- Tempered All Sash

---- Silver Spacer

---- W/Inert Airspace Gas

1 Lite -

White - Single Lock -

-- No Jamb Jack Screws

W/Full Screen - White - NO-SEE-UM Mesh - Shipped Loose

Standard Unit No Field Prepping

(Viewed from Exterior)

Rough Opening 32-3/4" x 46" Overall Jamb 31-3/4" x 45-1/2" Miscellaneous Charges

Lead Time: 5 Weeks

Thank you for choosing Weather Shield Windows & Doors



P.O. Box 309 Medford, WI 54451 weathershield.com

Message Summary

Printed: 08/05/2020 05:22 PM Project Date: 08/05/2020

> Quote #: 2389337 Quote Date: 08/05/2020 WSOneSource 1.0

Message # Line Item/s Message