

Detroit Police Department: Weekly Crime Comparison

Monday, October 11, 2021



Violent Crime7 Day Comparison28 Day ComparisonYTD Comparison

Category	10/4/21 to 10/10/	9/27/21 to 10/3/21	+/-		9/13/21 to 10/10/21	8/16/21 to 9/12/21	+/-		9/13/20 to 10/10/20	+/-		2021 YTD	2020 YTD	+/-		2019 YTD	+/-	
Criminal Homicides*	4	3	33.3%	•	19	25	-24.0%	•	24	-20.8%	▼	248	238	4.2%	A	206	20.4%	•
Sex Assaults*	8	11	-27.3%	•	41	50	-18.0%	•	48	-14.6%	•	602	510	18.0%	•	706	-14.7%	•
Aggravated Assaults*	235	218	7.8%	•	943	952	2.4%	•	921	2.4%	•	9,804	9,024	8.6%	•	7,514	30.5%	•
- Non-Fatal Shootings	26	25	4.0%	•	90	105	-14.3%	•	106	-15.1%	•	894	899	-0.6%	•	585	52.8%	_
Robberies	26	45	-42.2%	•	126	131	2.4%	•	123	2.4%	•	1,189	1,453	-18.2%	•	1,802	-34.0%	▼
- Carjackings	4	9	-55.6%	•	24	22	9.1%	A	22	9.1%	•	160	159	0.6%	•	186	-14.0%	•
Total Part I Violent	273	277	-1.4%	•	1,129	1,158	-2.5%	•	1,116	1.2%	•	11,541	11,225	2.8%	A	10,228	12.8%	•

Property Crime

Category	10/4/21 to 10/10/	9/27/21 to 10/3/21	+/-		9/13/21 to 10/10/21	8/16/21 to 9/12/21	+/-		9/13/20 to 10/10/20	+/-		2021 YTD	2020 YTD	+/-		2019 YTD	+/-	
Burglary	87	89	-2.2%	•	358	378	27.4%	•	281	27.4%	•	3,068	3,497	-12.3%	•	5,258	-41.7%	•
Larceny	205	207	-1.0%	•	870	1,003	9.2%	•	797	9.2%	A	8,436	9,051	-6.8%	•	11,389	-25.9%	•
Auto Theft	100	132	-24.2%	•	511	584	-12.5%	•	426	20.0%	A	5,024	4,461	12.6%	A	5,169	-2.8%	•
Total Part I Property	392	428	-8.4%	•	1,739	1,965	-11.5%	•	1,504	13.5%	•	16,528	17,009	-2.8%	•	21,816	-24.2%	•
Total Part I Crime	665	705	-5.7%	•	2,868	3,123	-8.2%	•	2,620	8.6%	•	28,069	28,234	-0.6%	•	32,044	-12.4%	•

RMS data refreshed at: 10/11/2021 8:01:52 AM $\,$

NOTES: Aggravated Assaults include Non-Fatal Shootings. Robberies include Armed, Unarmed, and Carjackings. Larcenies include Retail Frauds. Motor Vehicle Thefts include all stolen vehicles. This PRELIMINARY INFORMATION is used on an ongoing basis for strategic planning and crime analysis and is subject to change.

^{*} Victim-based data



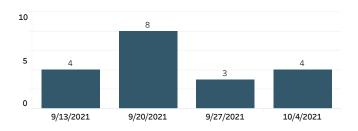
Detroit Police Department: Weekly Crime Trends

Monday, October 11, 2021



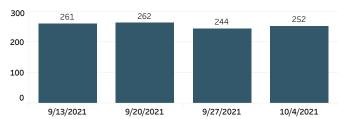
Criminal Homicides*

The number of Criminal Homicides last week (4) increased by 33% compared to the week beginning 9/27/2021 (3).



Aggravated Assaults*

The number of Aggravated Assaults last week (252) increased by 3% compared to the week beginning 9/27/2021 (244).

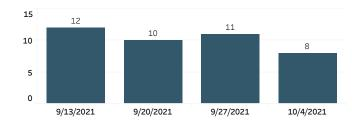


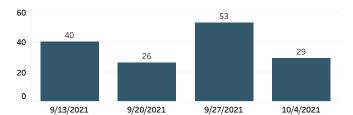
Sex Assaults*

The number of Sex Assaults last week (8) decreased by 27% compared to the week beginning 9/27/2021 (11).

Robberies

The number of Robberies last week (29) decreased by 45% compared to the week beginning 9/27/2021 (53).





RMS data refreshed at: 10/11/2021 8:01:52 AM

NOTES: Aggravated Assaults include Non-Fatal Shootings. Robberies include Armed, Unarmed, and Carjackings. Larcenies include Retail Frauds. Motor Vehicle Thefts include all stolen vehicles. This PRELIMINARY INFORMATION is used on an ongoing basis for strategic planning and crime analysis and is subject to change.

^{*} Victim-based data