

# **Detroit Police Department: Weekly Crime Comparison**

Monday, September 20, 2021

<b>Violent Crime</b>	7 Day Comparison	28 Day Comparison	YTD Comparison
----------------------	------------------	-------------------	----------------

Category	9/13/21 to 9/19/21	9/6/21 to 9/12/21	+/-		8/23/21 to 9/19/21	7/26/21 to 8/22/21	+/-		8/23/20 to 9/19/20	+/-		2021 YTD	2020 YTD	+/-		2019 YTD	+/-	
Criminal Homicides*	3	10	-70.0%	▼	27	23	17.4%	•	24	12.5%	<b>A</b>	234	219	6.8%	<b>A</b>	185	26.5%	<b>A</b>
Sex Assaults*	6	7	-14.3%	•	36	52	-30.8%	•	59	-39.0%	▼	559	467	19.7%	<b>A</b>	663	-15.7%	▼
Aggravated Assaults*	204	247	-17.4%	•	919	1,085	-19.5%	•	1,142	-19.5%	▼	8,906	8,322	7.0%	<b>A</b>	6,966	27.8%	<b>A</b>
- Non-Fatal Shootings	21	30	-30.0%	•	104	105	-1.0%	•	116	-10.3%	▼	827	811	2.0%	<b>A</b>	545	51.7%	<b>A</b>
Robberies	33	36	-8.3%	•	135	108	-10.6%	<b>A</b>	151	-10.6%	▼	1,038	1,359	-23.6%	•	1,655	-37.3%	▼
- Carjackings	7	3	133.3%	<b>A</b>	26	18	44.4%	<b>A</b>	24	8.3%	<b>A</b>	146	145	0.7%	<b>A</b>	173	-15.6%	•
Total Part I Violent	246	300	-18.0%	▼	1,117	1,268	-11.9%	•	1,376	-23.2%	▼	10,737	10,367	3.6%	<b>A</b>	9,469	13.4%	<b>A</b>

# **Property Crime**

Category	9/13/21 to 9/19/21	9/6/21 to 9/12/21	+/-		8/23/21 to 9/19/21	7/26/21 to 8/22/21	+/-		8/23/20 to 9/19/20	+/-		2021 YTD	2020 YTD	+/-		2019 YTD	+/-	
Burglary	69	87	-20.7%	•	341	349	9.3%	▼	312	9.3%	<b>A</b>	2,768	3,291	-15.9%	▼	4,831	-42.7%	▼
Larceny	140	207	-32.4%	•	862	984	-1.0%	•	871	-1.0%	•	7,649	8,464	-9.6%	•	10,526	-27.3%	
Auto Theft	123	130	-5.4%	•	561	516	8.7%	<b>A</b>	478	17.4%	<b>A</b>	4,593	4,151	10.6%	<b>A</b>	4,754	-3.4%	<b>V</b>
Total Part I Property	332	424	-21.7%	•	1,764	1,849	-4.6%	•	1,661	5.8%	<b>A</b>	15,010	15,906	-5.6%	•	20,111	-25.4%	•
Total Part I Crime	578	724	-20.2%	•	2,881	3,117	-7.6%	•	3,037	-5.4%	•	25,747	26,273	-2.0%	•	29,580	-13.0%	•

RMS data refreshed at: 9/20/2021 8:00:55 AM

<sup>\*</sup> Victim-based data

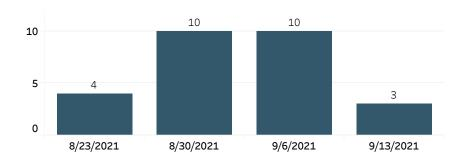


# **Detroit Police Department: Weekly Crime Trends**

Monday, September 20, 2021

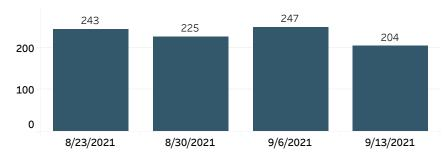
#### **Criminal Homicides\***

The number of Criminal Homicides last week (3) decreased by 70% compared to the week beginning 9/6/2021 (10).



## Aggravated Assaults\*

The number of Aggravated Assaults last week (204) decreased by 17% compared to the week beginning 9/6/2021 (247).

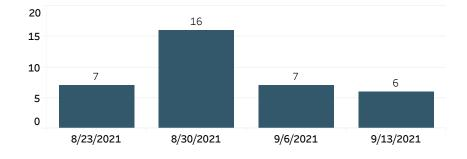


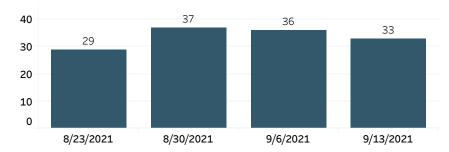
### Sex Assaults\*

The number of Sex Assaults last week (6) decreased by 14% compared to the week beginning 9/6/2021 (7).

### **Robberies**

The number of Robberies last week (33) decreased by 8% compared to the week beginning 9/6/2021 (36).





RMS data refreshed at: 9/20/2021 8:00:55 AM

NOTES: Aggravated Assaults include Non-Fatal Shootings. Robberies include Armed, Unarmed, and Carjackings. Larcenies include Retail Frauds. Motor Vehicle Thefts include all stolen vehicles. This PRELIMINARY INFORMATION is used on an ongoing basis for strategic planning and crime analysis and is subject to change.

<sup>\*</sup> Victim-based data