ELMWOOD CENTRAL PARK IMPROVEMENT PROJECT JUNE 17, 2024



Project Overview

Park Improvements

The project aims to replace aging walkways, restore architectural features, and implement amenities as desired and determined by the community.

Project Budget

Phase 1 – City Capital \$1.425 Walkway Replacement

Phase 2 – Gilbert Family Foundation Grant

\$450,000 Amenities

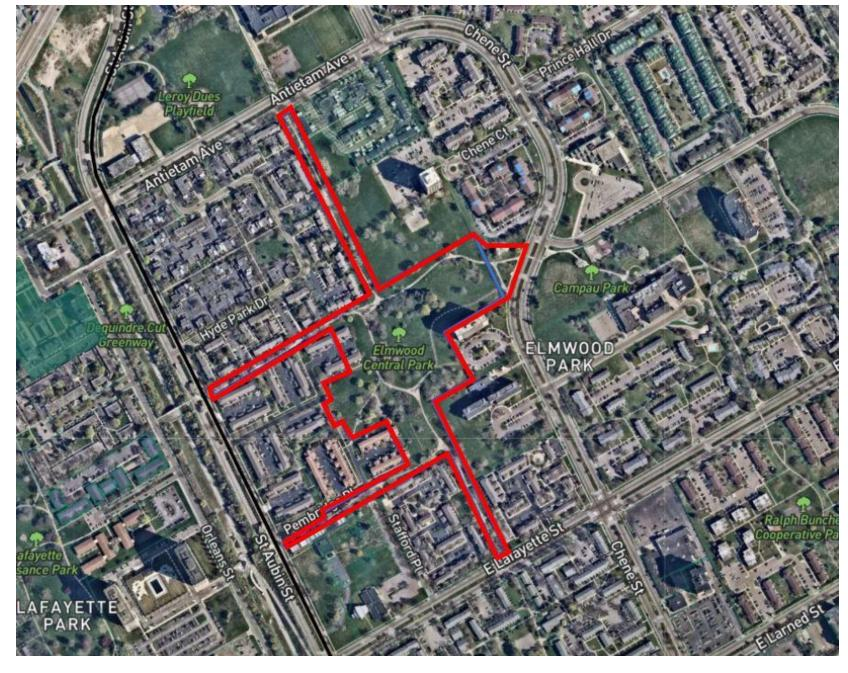
Timeline For Future Park Improvements

PARK IMPROVEMENTS AT ELMWOOD CENTRAL PARK

PLANNING Summer 2023-Fall 2023 DESIGN & CONTRACTS Winter 2023-Summer2024

CONSTRUCTION Summer 2024-Spring 2025





Elmwood-Central Park (2019 Thornhill Place) is a 15.51-acre park located in the Lafayette Park neighborhood in the City of Detroit. The park has a large central area with a ½ mile walking loop, expansive mounded green space, a small playground area, and multiple branches of walkways extending through surrounding living communities connecting them to the park. Various intersections of the walkways feature an architectural concrete jointing pattern, including sculptural blocks in two areas.



Community Survey #1 Results

Elmwood Central Park Survey was open from September 27th to October 30th, 2023.



EXISTING AMENITIES

- PLAYGROUND
- LIGHTING
- PATHWAYS/LOOP

HOW DO YOU CURRENTLY USE THE PARK?

- WALKING
- DOG WALKING
- **BIKING**
- PASS THROUGH
- NEIGHBORHOOD GATHERINGS
- KIDS PLAY ON CONCRETE BLOCKS

- **PARK ISSUES?**

 - CAMPING

SAFETY CONCERNS

ADDITIONAL LIGHTING

NEED TRASH CANS

• PLAYGROUND NOT KID FRIENDLY

PATHS IN POOR CONDITION

MAINTENANCE (TREES AND LANSCAPING)



CONCEPT PLANS ELMWOOD-CENTRAL

ITEMS NOT SHOWN IN CONCEPT PLANS THAT WILL BE INCLUDED IN RENOVATION:

- TREE PRUNING AND MAITANANCE
- NEW BENCHES AND PICNIC TABLES THROUGHOUT PARK
- TRASH RECEPTACLES THROUGHOUT PARK
- BIKE RACKS
- PARK AND WAYFINDING SIGNAGE
- DOG WASTE STATIONS



SMALLER PICNIC PODS THROUGHOUT PARK



NEW PLAYGROUND IN CURRENT PLACE DOG PARK ADJACENT TO MAIN LOOP



Seneral Services Department

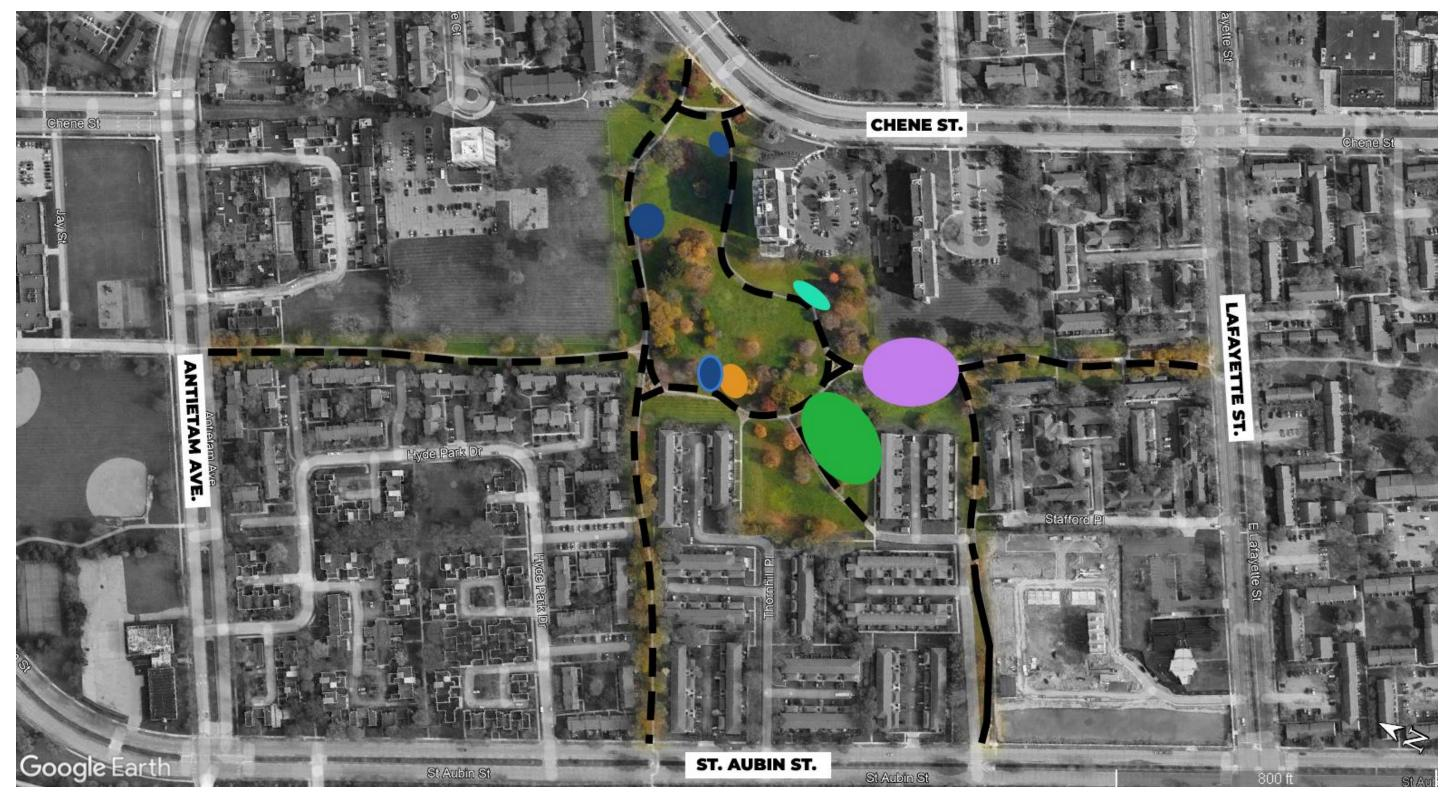
CONCEPT PLAN #2 FITNESS EQUIPMENT ALONG WALKING LOOP MEDIUM PICNIC SHELTER TUCKED IN CORNER SMALLER PICNIC PODS IN SHADY AREAS



NEW PLAYGROUND NEAR CHENE DOG PARK SOUTH OF MAIN LOOP NATIVE POLLINATOR MEADOW



CONCEPT PLAN #3 FITNESS EQUIPMENT IN CORNER ALONG LOOP MEDIUM PICNIC SHELTER NEXT TO PG SMALLER PICNIC PODS THROUGHOUT PARK



NEW PLAYGROUND IN CURRENT PLACE DOG PARK IN SHADED PLAZA AREA NATIVE POLLINATOR MEADOW




DESIGN ELEMENTS SITE FURNISHINGS

Modern Style









Du Mor













Classic Style

DESIGN ELEMENTS ARCHITECTURAL BLOCK AREAS

Paint Blocks (partially or fully)





Add Bench Ledges







Other ideas? Put it in the chat or raise your hand to share!



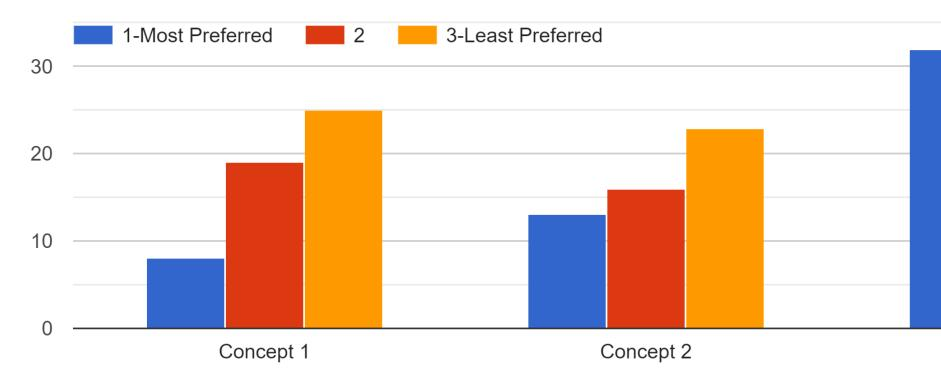
Landscape Beds



Safety Surfacing



Which concept plan do you prefer?



SURVEY COMMENTS:

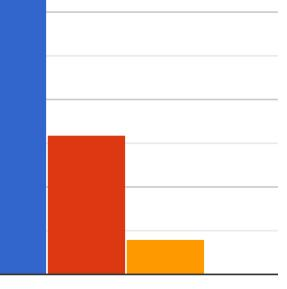
"I don't want shelters to cut into green space...maybe have more tables integrated into park versus a structure"

"Concerns of dog park too close to homes"

"Playground, fitness and picnic area should all be near each other"

"Big fan of the native pollinator area"





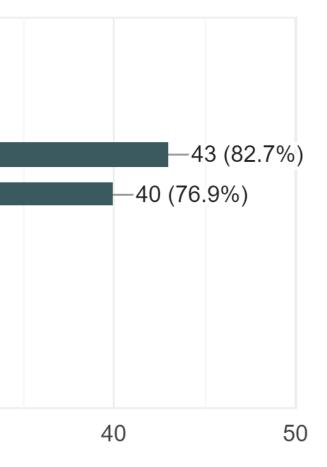


Survey Results ARCHITECTURAL BLOCK AREAS

Architectural Block Plazas- Please choose any that you would like to see 52 responses

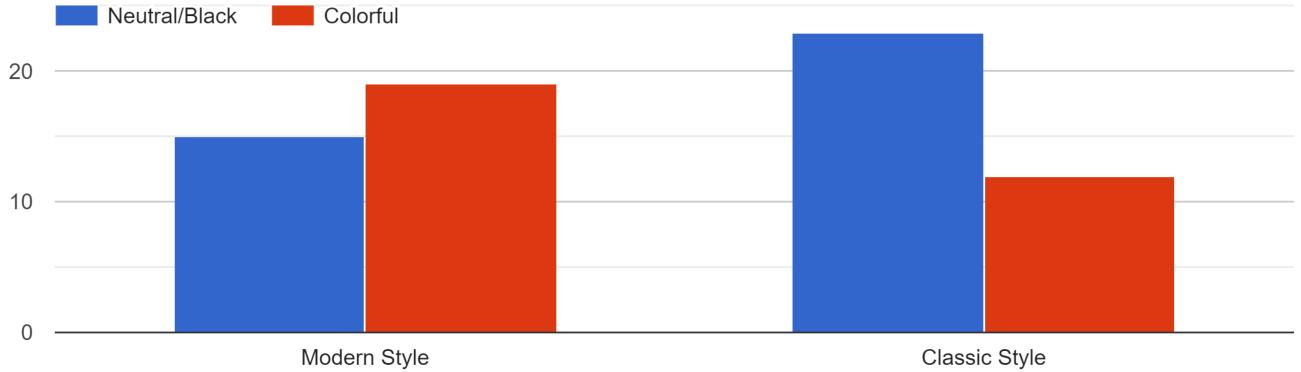
Keep areas as-is with grass in…		-6 (11	.5%)				
Paint Blocks partially					—20 (38.	5%)	
Paint Blocks Fully		-6 (11	.5%)				
Add Landscaping beds betwee							
Add bench ledges							
Add safety surfacing between b				—15 (28.	8%)		
If the surfaces were better, they	—1 (1.9%))					
Adding a tree or two for a vertic	—1 (1.9%))					
Don't paint. Add colorful (solar?…	—1 (1.9%))					
Not sure - we love the blocks a…	—1 (1.9%))					
(0	1	0	2	0	3	0





Survey Results FURNISHINGS

What style of site furnishings would you like to see in the park? Please select one style and one color choice.

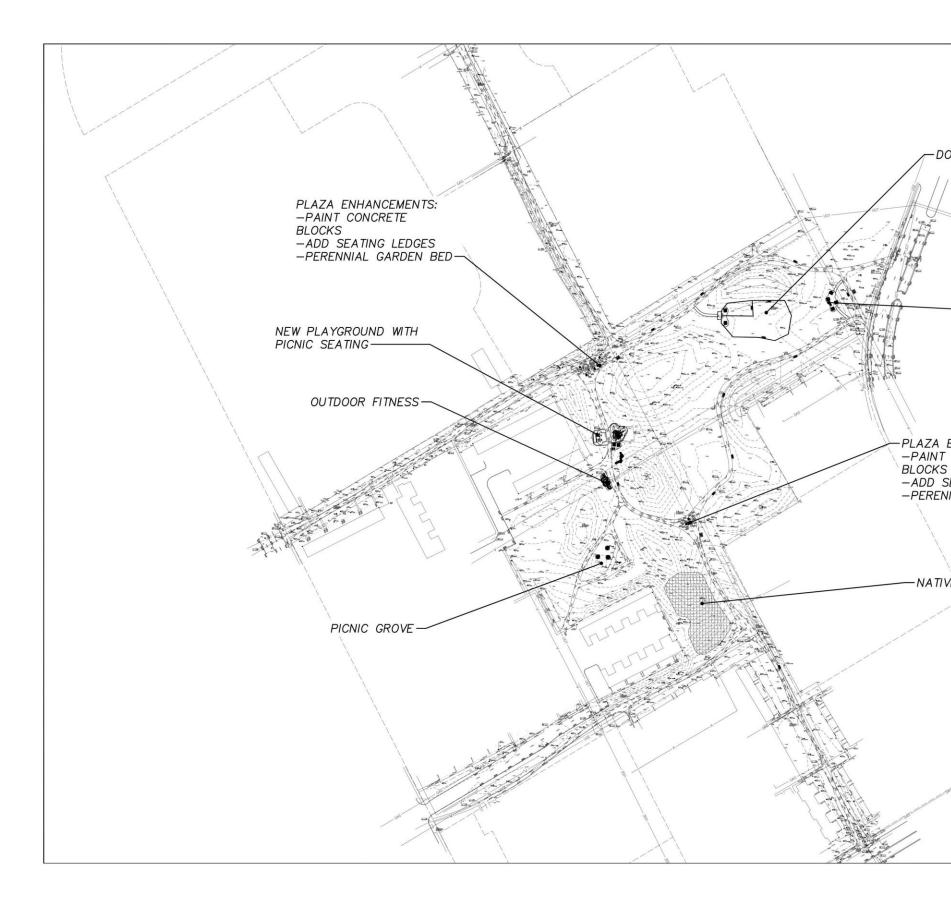




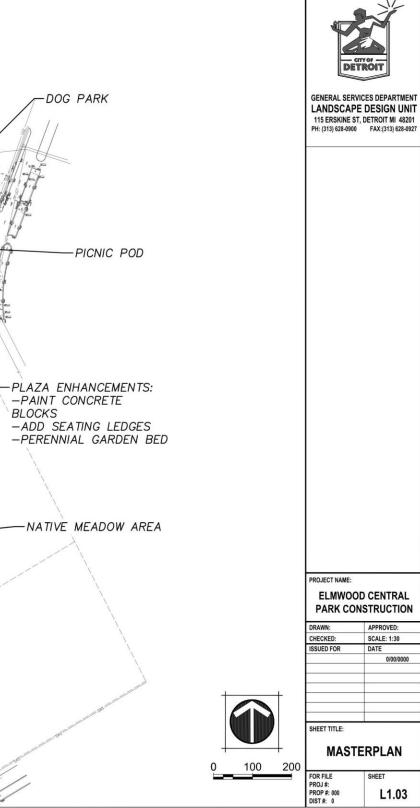
FINAL DESIGN ELMWOOD-CENTRAL



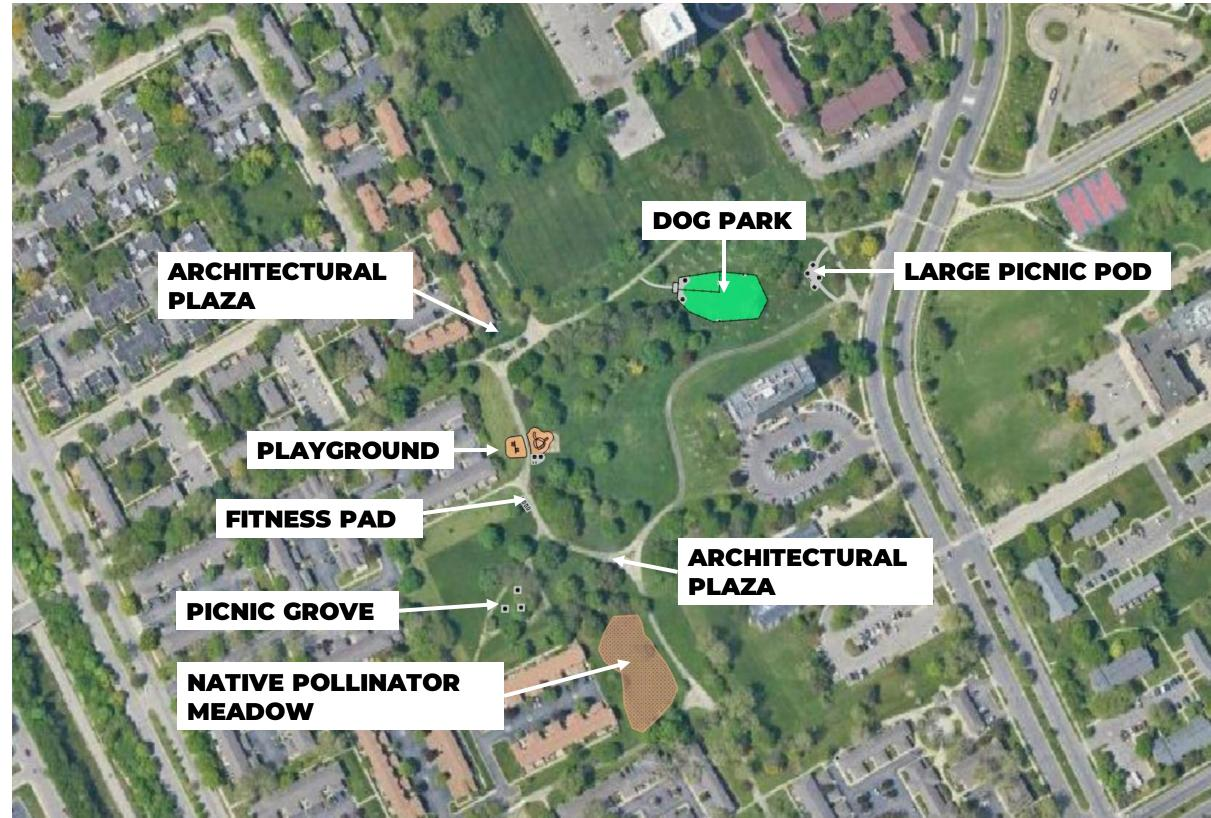
MASTER PLAN












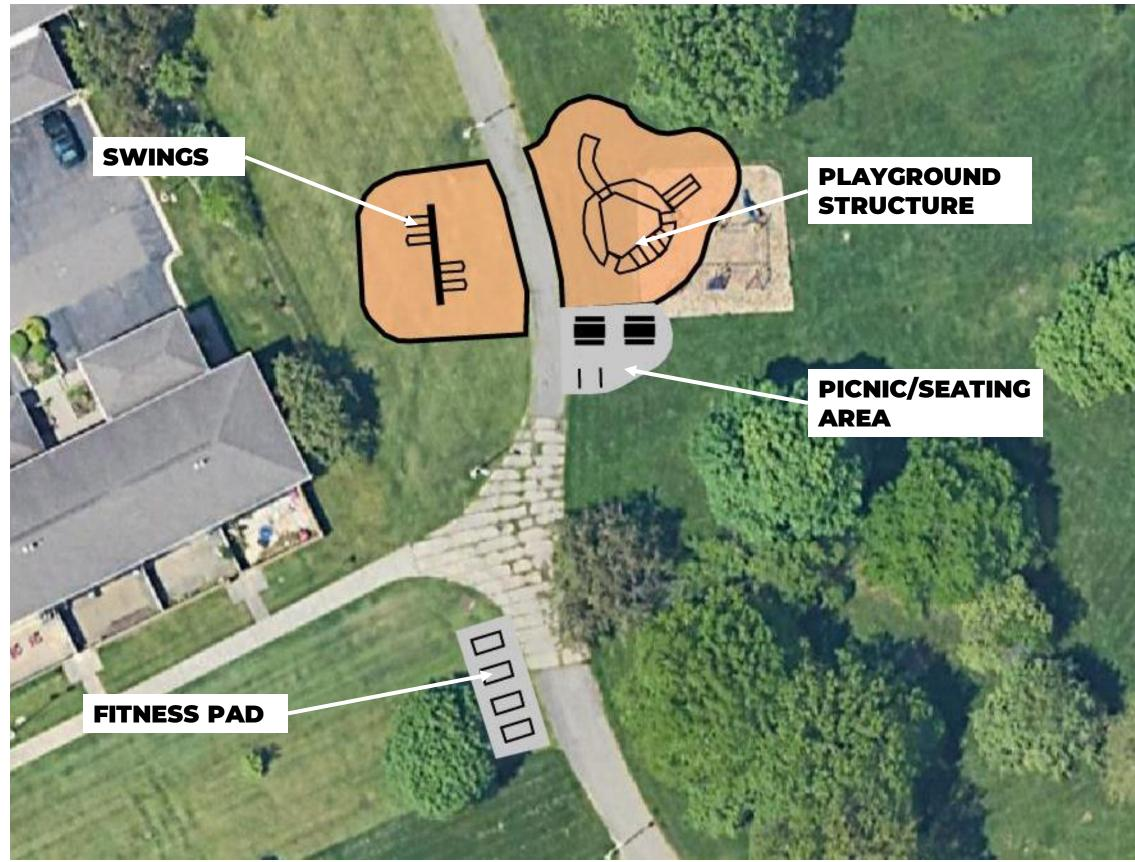


LAYOUT





PLAYGROUND AND FITNESS PAD LAYOUT





PLAYGROUND EQUIPMENT







FITNESS EQUIPMENT



2-PERSON ACCESSIBLE VERTICAL PRESS




2-PERSON ACCESSIBLE LAT PULL DOWN



STEPPER WITH ADJUSTABLE RESISTANCE

ALL PIECES WILL BE BLACK AND SILVER INSTEAD OF THE GREEN AND YELLOW SHOWN





AB BENCH







ARCHITECTURAL PLAZAS






BENCH LEDGE SEATING





COLOR PALETTES PLAYGROUND AND PLAZA AREAS

BOLD AND BRIGHT




Her Dava



Det Borde

Sage

196.62010



Mat

Hot Seace



SUNSET

Coni







Conductor Dad

Campfire Embers

Pappy

SERENE GREENS

sector and provide



annangen.

Gernstone




A REPORT

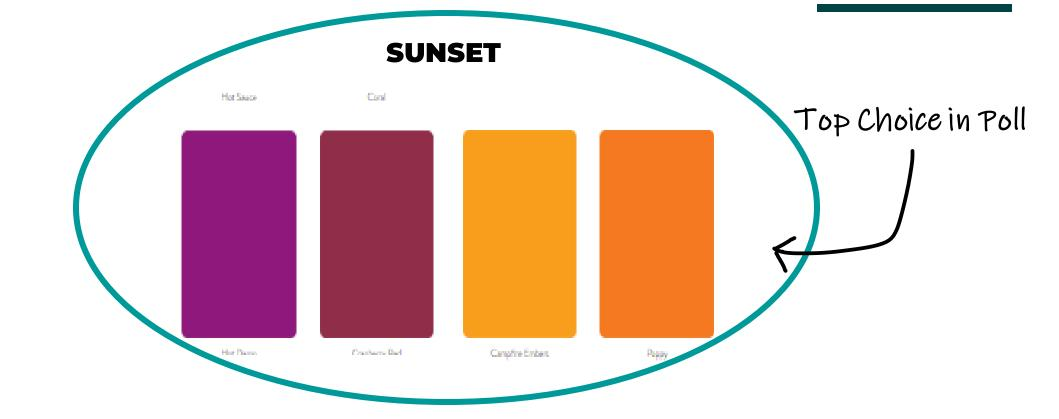
Glacial Lake

Sage

COLOR PALETTES PLAYGROUND AND PLAZA AREAS

BOLD AND BRIGHT







Det Bryde

Sage

T NA LABOR



Mot



SERENE GREENS

MERCEN

Gernstone

Glacial Lake

Sage

NEXT STEPS

- WALKWAYS WILL BEGIN CONSTRUCTION IN JULY
- AMENITIES WILL FOLLOW

PARK IMPROVEMENTS AT ELMWOOD CENTRAL PARK

PLANNING Summer 2023-Fall 2023 DESIGN & CONTRACTS Winter 2023-Summer2024



CONSTRUCTION Summer 2024-Spring 2025

THANK YOU! FEEDBACK OR QUESTIONS? CONTACT US!

ARIANNA ZANNETTI, LANDSCAPE ARCHITECT AND PROJECT MANAGER ZANNETTIA@DETROITMI.GOV

JULIANA FULTON, PARKS PLANNER

FULTONJ@DETROITMI.GOV

